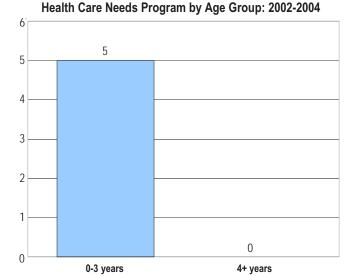
Profile of Children and Youth with Special Health Care Needs

Population of Children 0-19 Years by Age Group and Year

Age Group	1990	2000	2003	2004
0-4 years	497	394	383	380
5-9 years	561	503	466	459
10-14 years	558	589	582	572
15-19 years	592	695	686	682
Total	2,208	2,181	2,118	2,092

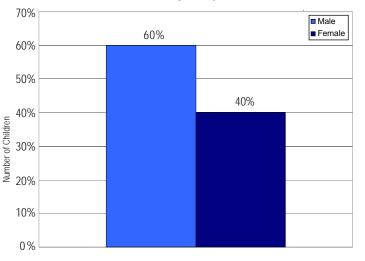
Number* of Children Served by Children with Special

Source: Intercensal/Postcensal Population Estimates, Office of Financial Management



Number of Children

*The number of children served by age and gender may not equal the total number of children served due to non-reporting of gender or age for some cases. Where years are combined, numbers reflect some duplicated cases. **0 equals fewer than five or no cases in a category. Source: Child Health Intake Forms, Children with Special Health Care Needs Program, Washington State Department of Health

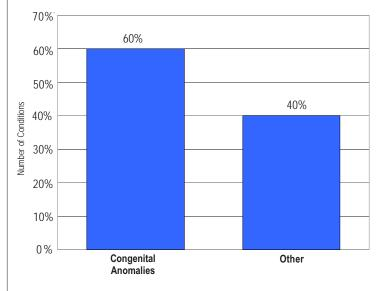


Percent of Children Served by Children with Special Health Care Needs Program by Gender*: 2002-2004

Source: Child Health Intake Forms, Children with Special Health Care Needs Program, Washington State Department of Health

"Children with special health care needs are children who have, or are at increased risk for, chronic physical, developmental, behavioral, or emotional conditions and who also require health and related services of a type or amount beyond that required by children generally." (Maternal and Child Health Bureau)

Leading Diagnostic Categories* among Children Served by the Children with Special Health Care Needs Program: 2004



*Based upon the number of conditions recorded for each child. Source: Child Health Intake Forms, Children with Special Health Care Needs Program, Washington State Department of Health

Number of Children in Special Education Services under the Individuals with Disabilities Education Act (IDEA) Part B, as of December 1, 2004

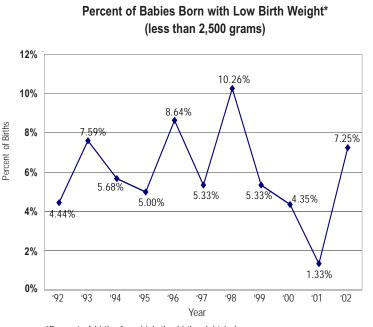
Diagnostic Category	Number
Developmental Delay-Preschool	6
Serious Behavioral Disability	*
Orthopedic Impairment	*
Health Impairment	10
Specific Learning Disability	51
Mental Retardation	7
Multiple Disabilities	6
Deaf	*
Hearing Impairment	*
Visually Impaired	*
Deaf-Blindness	*
Communication Disorder	21
Autism	*
Traumatic Brain Injury	*
Total**	110

*Fewer than five or no cases reported. **Total includes categories containing fewer than five cases. Source: Office of Superintendent of Public Instruction Special Education Operations IDEA Part B Child Count Report

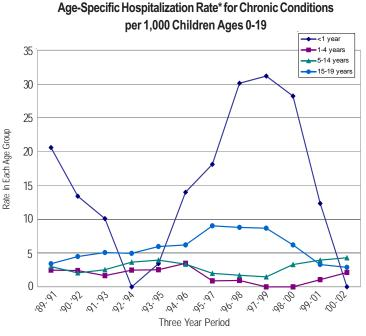
Number of Children Age 0-35 Months with an Individualized Family Service Plan Who Received Early Intervention Services

Oct. 2002-Sept. 2003	37*
Oct. 2003-Sept. 2004	55*

*Combined count from Ferry, Pend Orielle and Stevens counties. Source: Infant Toddler Early Intervention Program, Division of Developmental Disabilities, Department of Social and Health Services

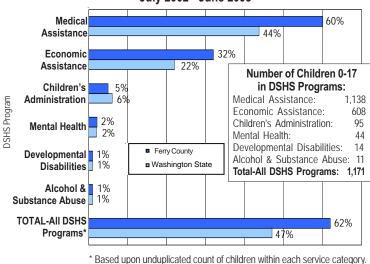


*Percent of births for which the birthweight is known. Source: VistaPHw 5.0



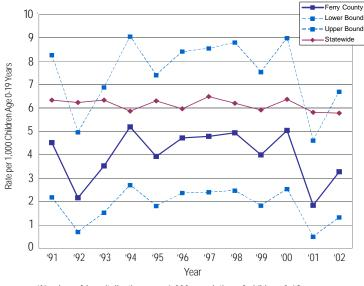
*Number of hospitalizations per 1,000 population of children in each age group calculated as three-year rolling averages. Source: VistaPHw 5.0

Percent of Children Age 0-17 in Programs of the Department of Social and Health Services: July 2002 - June 2003



Source: Client Services Database, Research and Data Analysis Division, Department of Social and Health Services

Hospitalization Rate* for Chronic Conditions per 1,000 Children Age 0-19 Years: County Rate Compared to State Rate



*Number of hospitalizations per 1,000 population of children 0-19. Source: VistaPHw 5.0 Upper and lower bounds refer to the upper and lower range of the 95% confidence interval within which the actual rate lies.

This county profile is part of the Children and Youth with Special Health Care Needs: Washington State Report. For more information, contact the Children with Special Health Care Needs Program at (360) 236-3571, or http://www.doh.wa.gov/cfh/mch/cshcnhome2.htm



Center for Children with Special Needs A Program of Childrens Hospital & Regional Medical Center

Pub. 6/05

DOH 970-204 June 2005

For people with disabilities, this document is available on request in other formats. To submit a request, please call 1-800-525-0127 (TDD/TTY call 711).