#### 2020 Local Health Jurisdiction Public Health Expenditure Report



#### 2020 Local Health Jurisdiction Public Health Expenditure Report

To request an Excel version of this publication (#710-002)

Please Contact:

Department of Health, Financial Services Alyssa Lavin alyssa.lavin@doh.wa.gov

To request this document in another format, call 1-800-525-0127. Deaf or hard of hearing customers, please call 711 (Washington Relay) or email civil.rights@doh.wa.gov.

#### Introduction

The State Auditor's Office (SAO) collects information from local government via the Budgeting, Accounting and Reporting System (BARS). The Washington State Department of Health (DOH) compiles information submitted by local health jurisdictions to produce this *Local Health Jurisdiction Public Health Expenditure Report*. This report links revenue to expenditures for each local health jurisdiction (LHJ) and all LHJs in the aggregate.

The Local Health Jurisdiction Public Health Expenditure Report is an expenditure report by BARS expenditure code and source of funding. Instructions, codes and definitions can be found in the BARS Supplemental Handbook for Public Health, which is published on both the DOH and SAO websites. This funding report includes funds that are contracted through DOH Consolidated Contract, other DOH contracts, and revenue sources from outside of DOH which support public health services in the local health jurisdictions.

LHJs report to the DOH using the range of BARS revenue codes as defined by SAO. DOH combines these revenue codes into the five categories described below. The <u>Matrix of BARS Revenue Code Placement</u> on page 77 displays which revenue codes are combined into which categories.

The data input into this report are numbers directly reported by the Local Health Jurisdictions.

The major categories are:

#### **Local Funded Expenditures -**

<u>Local Government Contributions</u> - Includes county contributions. These funds provide a base level for incorporated city contributions and any other tax-based revenues.

<u>Licenses</u>, <u>Permits & Fees</u> - <u>Licenses</u> and <u>Permits</u> are generated from regulatory activities and usually a financing source provided through environmental health services. Fees are generated from charges for professional or other services provided through the health jurisdiction.

**State Funded Expenditures -** All funds received from the State, including funds from DOH, other State agencies, entitlements, State-funded grants and contracts.

**Federal Funded Expenditures** - All Federal funds received either directly or as a sub-recipient. This includes Medicaid Title XIX and Medicare which are fee-for-service reimbursement.

**Other Funded Expenditures** - Includes any funding that can't be identified as one of the above categories or is the amount of any fund balance carried into the next fiscal year.

The value of vaccine is not included in the totals since it is not a cash revenue source. It is provided to the local health jurisdictions as state and federal direct assistance.

#### **BASIS OF ACCOUNTING**

Please note that some LHJs report on a cash basis of accounting while others report on an accrual basis. For each individual LHJ, the basis of accounting is noted in the title of their report. The definition of each basis of accounting is provided below.

#### **Accrual Basis of Accounting**

Method of accounting that recognizes the financial effect of transactions, events, and inter-fund activities when they occur, regardless of the timing of related cash flows.

#### **Cash Basis of Accounting**

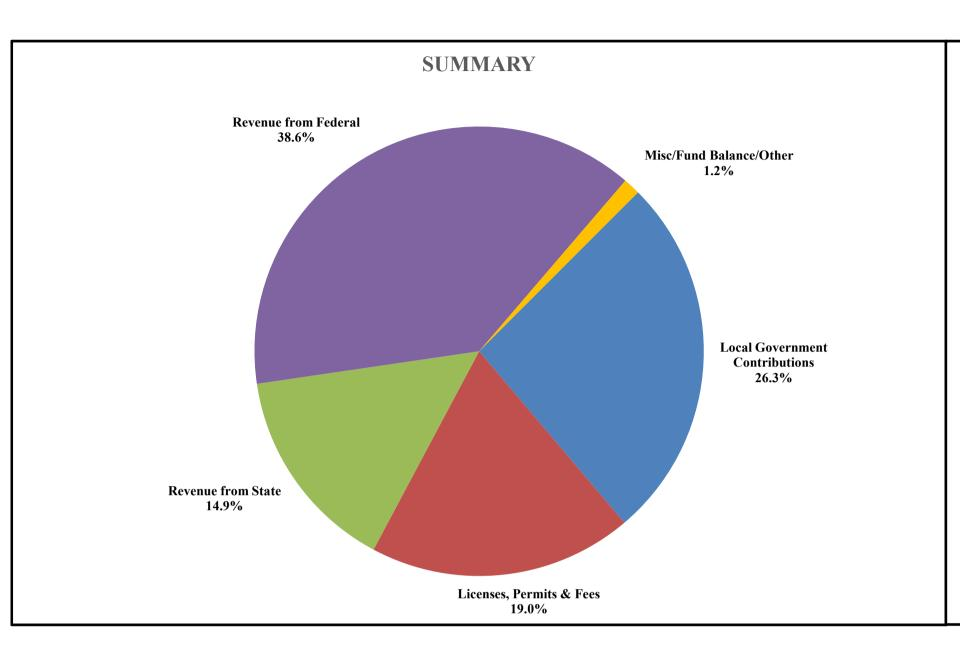
Basis of accounting that recognizes transactions or events when related cash amounts are received or disbursed.

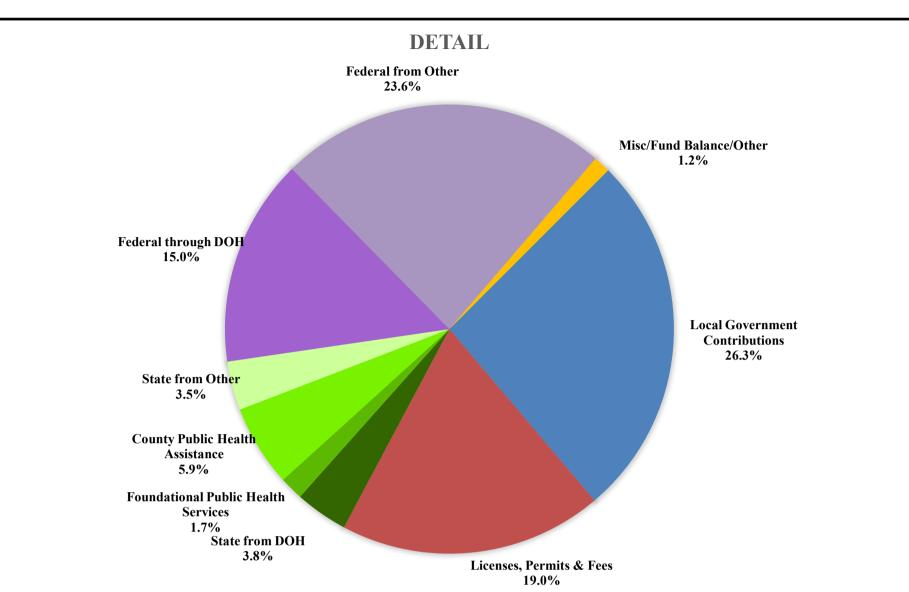
Source: Governmental Accounting, Auditing, and Financial Reporting by Stephen J. Gauthier

#### 2020 Expenditures by Funding Source Summary for All Local Health Jurisdictions

				Loc	cal		Sta	nte		Fede	ral	Other	
LHJ	Basis of Accounting	OFM April 2018 Population Estimate	FTE's	Local Government Contributions	Licenses, Permits & Fees	State from DOH	Foundational Public Health Services	County Public Health Assistance	State from Other	Federal through DOH	Federal from Other	Misc/Fund Balance/ Other	Total Expenditures
Adams	Cash	20,613	8.8		87,803	13,206	2,145	116,255	9,577	803,474			1,032,460
Asotin	Cash	22,285	6.0	1,050,000	116,199	71,537	135,000		271,874	742,754	14,293	2,629	2,404,287
Benton-Franklin	Accrual	206,873	90.4	261,891	2,051,817	944,622	319,426	1,614,337	142,285	7,326,930	73,872		12,735,180
Chelan-Douglas	Accrual	122,079	44.0	471,852	2,161,260	213,477	303,458	399,634	257,507	694,785	300,169	285,604	5,087,746
Clallam	Cash	77,155	29.8	1,193,926	631,950	140,254	133,112	229,894	558,633	1,657,641	117,499	129,379	4,792,288
Clark	Accrual	503,311	117.3	8,238,473	4,720,615	271,964	310,750	2,651,012	364,894	12,920,170	792,104	91,650	30,361,630
Columbia	Cash	3,952	6.0	12,065	19,399	0	52,571	52,294	231,567	199,873	106,048		673,817
Cowlitz	Accrual	110,730	26.8		1,313,966	8,014	15,882	371,871	85,437	1,854,349	35,113	7,207	3,691,838
Garfield	Cash	2,286	3.4		17,156	0	68,704	25,936	95,781	142,035	15,253		364,865
Grant	Accrual	99,123		87,746	777,532	232,730	123,855	42,378		1,978,201	72,814		3,315,256
Grays Harbor	Accrual	75,636	41.5	904,954	19,103	378,534	183,593	335,666	445,693	1,167,030	1,132,616	1,114,014	5,681,203
Island	Accrual	86,857	47.0	55,749	1,077,551	49,037	44,003	188,971	183,584	350,017	408,188	40	2,357,139
Jefferson	Cash	32,977	35.4	873,827	1,797,392	222,421	129,000	116,028	603,789	238,523	506,026	1,458,563	5,945,569
Kitsap	Cash	275,611	95.2	3,328,600	5,069,011	1,196,659	244,530	997,474	498,319	620,867	173,588	104,243	12,233,291
Kittitas	Accrual	46,468	20.6	42,000	1,038,234		129,000	198,979	135,331	217,533	991,125	5,524	2,757,726
Klickitat	Cash	22,735							0				
Lewis	Cash	82,149	32.0	640,669	753,803	10,000	157,479	263,134	46,971	2,276,183	17,864		4,166,103
Lincoln	Accrual	11,050	6.0		124,166	97,561	129,000	14,826	46,085	122,630	236,346	0	770,614
Mason	Cash	65,726										0	
Northeast Tri	Accrual	67,146	21.6	264,943	413,317	20,000	129,000	249,303	96,767	991,395	136,188	12,604	2,313,517
Okanogan	Cash	42,104	12.0	176,250	437,321	91,478	129,000	169,882	61,775	167,695	732,693	45,705	2,011,799
Pacific	Cash	23,365	10.8	108,165	31,725	102,755	129,000		151,893	513,480	34,791	1,109	1,072,918
San Juan	Cash	17,788	27.0	612,774	426,013	134,730	129,000	126,569	32,950	676,606	362,200	14,418	2,515,259
Seattle-King	Accrual	2,269,675	1,468.5	115,315,553	56,591,922	10,585,650	3,385,310	12,685,521	1,140,925	16,528,051	87,655,987	4,165,311	308,054,230
Skagit	Accrual	129,523	30.4	890,573	765,816	63,676	118,838	497,982	195,827	2,971,566	503,719	231,847	6,239,844
Skamania	Cash	11,604			36,896	92,870	106,398		43,108	113,750	23,776	(16,323)	400,475
Snohomish	Accrual	827,957	135.7	2,410,856	5,605,684	1,822,368	682,142	3,433,291	222,344	7,517,149	1,189,801	(3,932,396)	18,951,239
Spokane	Accrual	539,339	287.0	2,085,158	3,866,541	1,633,414	754,317	2,877,318	10,646,926	7,337,101	11,034,058	370,362	40,605,194
Tacoma-Pierce	Accrual	920,393	297.6	4,037,058	11,230,578	1,573,993	542,519	3,029,255	1,322,739	5,448,151	15,924,416	1,125,233	44,233,942
Thurston	Accrual	294,793	83.6										
Wahkiakum	Cash	4,422	5.6			0	129,000			174,461			303,461
Walla Walla	Accrual	62,584	45.0	43,372	426,662	194,889	100,000	302,173	145,894	1,598,508	145,164	125,549	3,082,211
Whatcom	Accrual	226,847	108.9	1,174,729	1,487,962	20,919	11,065	365,595	1,225,733	1,135,163	6,998,439	1,340,110	13,759,715
Whitman	Cash	47,973	10.5	0	152,012	124,739	129,000	189,335		219,874			814,960
Yakima	Accrual	256,728	29.9	97,573	861,962	533,563	359,602	723,475	43,598	3,346,353		386	5,966,512
Total		7,609,857	3,184.1	144,378,756	104,111,367	20,845,060	9,315,697	32,268,387	19,307,806	82,052,297	129,734,150	6,682,768	548,696,289

#### **2020** Expenditures by Funding Sources - All Local Health Jurisdictions





EXPENDITURE	E SUMMARY	
	Amount	Percentage
Local		_
Local Government Contributions	144,378,756	26.3%
Licenses, Permits & Fees	104,111,367	19.0%
Local Funded Expenditures	248,490,124	45.3%
Revenue from State		
State from DOH	20,845,060	3.8%
Foundational Public Health Services	9,315,697	1.7%
County Public Health Assistance	32,268,387	5.9%
State from Other	19,307,806	3.5%
State Funded Expenditures	81,736,950	14.9%
Revenue from Federal		
Federal through DOH	82,052,297	15.0%
Federal from Other	129,734,150	23.6%
Federal Funded Expenditures	211,786,446	38.6%
Misc/Fund Balance/Other		
Other Funded Expenditures	6,682,768	1.2%
Total	548,696,289	100.0%

#### 2020 Expenditures by Expenditure Codes and Funding Sources Summary for All Local Health Jurisdictions

OFM April 2020 Population Estimate
FTE Count

7,609,857 3,184.1

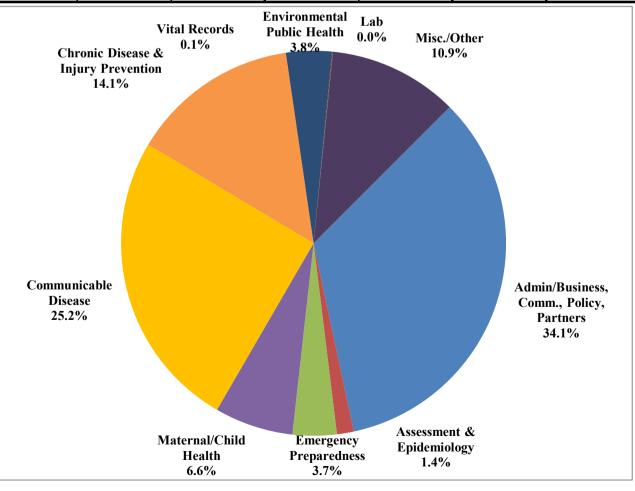
FTE Count 3,184.1											
	l l	Lo	cal			ate	1	Fed	eral	Other	
		Local	T ·		Foundational	County Public		F 1 1.1	F 1 10	M: /5	m . 1
Exp. Code	F- 1'4- C 1 T'41	Government Contributions	Licenses,	State from DOH	Public Health Services	Health Assistance	State from Other	Federal through DOH	Federal from Other	Misc/Fund Balance/ Other	Total Expenditures
	Expenditure Code Title						State Holli Other				-
562.10	FPHS Epidemiology & Surveillance	935,177	303,019	108,338	305,946	329,987		768,624	4,663,890	837,306	8,252,286
562.11	FPHS Community Health Assessment	1,475,057	148751	200000		1,820,363	58,722	267,116	350,197	(1,385,348)	3,293,904
562.12	FPHS Emergency Prepardness and Response	7,882,163	40,808	2664506.41	383,655	3,111,835	416,451	29,892,405	64,708,799	2,500,320	111,600,943
562.13	FPHS Communication	37,216			117,345	323,976		28,116	329,474	250,046	1,086,173
562.14	FPHS Policy Development and Support	8,440,911	116,059		291,461	1,270,501		38,516	78,951	1,198,133	11,434,533
562.15	FPHS Community Partnership Development	116,963	14630		80,323	640,063		135,177	82,057	218,134	1,287,346
562.16	FPHS Business Competencies	3,219,365	3,473,256	7,153	474,380	2,096,101	232,552	119,666	615,552	881,394	11,119,420
562.17	FPHS Technology	479,710	24,076		118,398	1,854,944		116,308	10,000	54,068	2,657,505
562.20	FPHS CD Data & Planning				13,893	130,775		365,164	94,107	32,077	636,015
562.21	FPHS Promote Immunizations	579,538	2,374	652,137	269,901	189,289		741,227	17,174	39,472	2,491,113
562.22	Immunizations - Vaccine for Children (VFC)	58,043	1,016	7,347	9,820	3,054	8,101	366,534	1,374	429	455,718
562.23	FPHS Disease Investigation - Tuberculosis (TB)	1,959,968	603305.54		208,188	4,408,602		654,424	462,364	211,094	8,507,946
562.24	FPHS Disease Investigation - Hepatitis C	2,063	8	21,166	472,570	16,207			996	98,954	611,964
562.25	FPHS Disease Investigation - Syphilis, Gonorrhe	1,930,730	257,110	3639827.19	457,110	2,320,924	16,702	3,743,331	399,194	(19,866)	12,745,063
562.26	FPHS Disease Investigation - STD (other)	332,380	10,217	11,688	305,112	213,975		216,953	86,003	20,739	1,197,065
562.27	FPHS Disease Investigation - VPD	1,427	669		1,525,276	1,499		8,195			1,537,066
562.28	FPHS Disease Investigation - Enteric	774			457	812				7,145	9,188
562.29	FPHS Disease Investigation - General CD	24,997,500	164,293	5,523,615	3,137,695	4,020,121	655,714	16,226,760	28,908,532	1,902,134	85,536,363
562.30	Needle Exchange	934428	85000	793553.65	922	254,289	5,432	148,972	91,481	175,988	2,490,066
562.40	FPHS EPH Data & Planning	836	39		1,950	877			5,140	118,667	127,509
562.41	FPHS Food	262,782	25975217	21,089	45,591	95,818		1,063,687	1,366,567	(112,544)	28,718,207
562.42	FPHS Recreational Water	1,424,988	2,315,420	110,791	3,583	12,879	36,859	116,894	189,849	(162,583)	4,048,679
562.43	FPHS Drinking Water Quality	275,783	1,955,159	219,974	4,587	300,176	94,175	65,067	101,129	(31,908)	2,984,142
562.44	FPHS On-Site Wastewater	328,177	17,956,472	236,110	40,335	355,787	4,222	140,250	32,826	(741,809)	18,352,370
562.45	FPHS Solid and Hazardous Waste	1,490,858	5,394,298	15,472	8,775	17,776	2,082,968	10856.09	85,620	(698,759)	8,407,864
562.46	FPHS Schools	38,734	508,744	66	9,593	3,843		656.24	14,480	13,746	589,862
562.47	FPHS Temporary Worker Housing				50						50
562.48	FPHS Transient Accommodations	28,368	30,307	200082	33				78,655		337,445
562.49	FPHS Smoking in Public Places						8,891				8,891
562.50	FPHS Other EPH Outbreak Investigations not ca		3,985		711				446,529		451,225
562.51	FPHS Zoonoites (includes vectors)	998,809	161,169	880	6,017	39,039	350			673	1,206,937
562.52	FPHS Radiation		2,350								2,350
562.53	FPHS Land Use Planning	3,881,294	443,018		18,654	9,479					4,352,446
562.54	Indoor Air (including asthma prevention)	199	304,386		11				21	(82,210)	222,407
562.55	Outdoor Air	52,287	37,895			13,355				746	104,283
562.56	Hazardous Chemicals and Other Substances and	38,062	181,171	46		2,990	636,721		505,382	6,234	1,370,606
562.57	Lead	394,521	734	660.77	496	515	85,054		327,966	382	810,329
562.58	Enviornmental Health Other	708,231	3,466,950	29445.52	2,632	885,362	112,245	48,132	309,781	85,623	5,648,401
562.60	FPHS MCH Data & Planning	493,953	15,975			392,268	64,085	12,709		157,685	1,136,675
562.61	Population-based maternal, child, adolescent and	1,275,016	112,072	17036.75	4,233	769,035	97,384	1,571,148	578,492	99,319	4,523,736
562.62	Women, Infant & Children (WIC)	3,911,089			8,010	229,793	66,680	10,638,241	59,779	(51,143)	14,862,450
562.63	MCH Home Visiting	18,088,581	11,465,931			733,980	1,965,360	807,630	2,043,670	394,663	35,499,814
562.70	FPHS Chronic Disease, Injury & Violence Preve	13,088	-,,,		44,172	1,255	-,,,,,,,,,,,,,,,,,,,,,,,,,,,,,,,,,,,,,,	300,893	_,0.2,0,0	40	359,448
562	Public Health Sub-Total	87,089,068	75,575,885	14,480,984	8,730,933	26,871,540	6,648,670	68,613,652	107,046,031	6,019,040	401,075,802

#### 2020 Expenditures by Expenditure Codes and Funding Sources Summary for All Local Health Jurisdictions

OFM April 2020 Population Estimate 7,609,857 FTE Count 3,184.1

	•	3,104.1	1		~:				1	0.1	
		Lo	cal			ate	1	Fed	eral	Other	
Exp. Code	Expenditure Code Title	Local Government Contributions	Licenses,	State from DOH	Foundational Public Health Services	County Public Health Assistance	State from Other	Federal through DOH	Federal from Other	Misc/Fund Balance/ Other	Total Expenditures
	1										*
562.72	Tobacco and Vapor Prevention and Education	838,299	27,796	553,401	14,111	1,968,729	19,063	3,492,462	2,052,552	632,180	9,598,592
562.73	Marijuana Prevention	285,274	1,160,176	1,305,061	55,953	420,910	264,817	541,488	421,257	7,136	4,462,072
562.74	Violence & Injury Prevention	38,488		1,087,201		171,595	314,905	254,037	171,603	(55,017)	1,982,812
562.75	Suicide Prevention and Outreach	284,847	8,890	13,001		686,827	70,266	64,398	34,327	32,145	1,194,701
562.76	Substance Use Disorder Prevention and Outreacl	1,975			6,059	36,011	126,187	85,891	3,237	15,049	274,409
562.80	FPHS Access/Linkage with medical, Oral and B	2,147,231	643,338		2,149	38,129	439,376	978,267	705,680	3,378	4,957,547
562.81	Children with Special Health Care Needs (CSHO	1,298,532	705,914	6,714	17,653	87,906	12,994	316,501	932,098	82,257	3,460,569
562.82	Oral Health	708,939	164,309			20,094	9,946,234	1,102,711	687,720	(9,734)	12,620,272
562.83	Clinical Services - Immunizations	2,061,337	6,725,470	5,671	90,703	394,958	133,733	21,428	965,211	(159,493)	10,239,018
562.84	Clinical Services - Communicable Disease	255,454	224,479	309,737	57,152	355,005	29,864	2,822,715	73,728	10,227	4,138,361
562.85	Clical Services - Chronic Disease	1,142,795	910,950	580,229	268,028	601,967	9,550	547,994	7,500,283	(13,150)	11,548,646
562.86	Clinical Services - Family Planning - NonTitle X	2,480				1,752			8,092		12,324
562.87	Clinical Services - Family Planning - Title X	3,290,897	1,089,342	1,561,111		9,000		58,704	31,030	54,256	6,094,340
562.88	Clinical Services - Other	228,805	16,031		6,582	13,431	33,396	92,176	94,476	(1,928)	482,969
562.90	FPHS Vital Records	39,797,385	8,780,904	974,542	15,724	395,249	1,022,966	2,128,180	9,330,935	433,928	62,879,813
562.91	FPHS Laboratory - Centeralized	1,846,380	4,226,681	8,763	15,399	149,023		109,065	19,908	20,481	6,395,700
562.92	FPHS Laboratory	2,675	4,003,488		9,737						4,015,900
562.93	Lab - Other/Non-FPHS		23,468								23,468
562.94	Pharmacy (for expenditures not already captured	947,680	283,530	107,851	69,517	219,959	433,368	1,140,044	37,728	58,879	3,298,556
500.00	Other Classified Expenditures	1,114,065	594,809	54,725		4,266			13,656	7,968	1,789,489
	Total	143,382,605	105,165,460	21,048,992	9,359,700	32,446,351	19,505,390	82,369,712	130,129,551	7,137,602	550,545,362

PUBLIC HEALTH EXPENDIT	· · · · · · · · · · · · · · · · · · ·	1 - (DAKS 502 01	ny)
	BARS 562.xx	Amount	Percentage
Admin/Business, Comm., Policy, Partners	10-15	136,955,186	34.1%
Assessment & Epidemiology	79-80	5,660,411	1.4%
Emergency Preparedness	88	14,862,450	3.7%
Maternal/Child Health	22-29	26,479,681	6.6%
Communicable Disease	32-39	101,024,745	25.2%
Chronic Disease & Injury Prevention	41-49	56,720,973	14.1%
Environmental Public Health	52-60	15,357,070	3.8%
Vital Records	71	222,407	0.1%
Lab	72	104,283	0.0%
Misc./Other	73,74,78,90,99	43,688,597	10.9%
Public Health Sub-Total		401,075,802	100.0%



#### 2020 Expenditures by Expenditure Codes and Funding Sources Summary for All Local Health Jurisdictions

OFM April 2020 Population Estimate 7,609,857 FTE Count 3,184.1

	Lo	ocal		State				eral	Other	
	Local			Foundational	County Public					
Exp.	Government	Licenses,		Public Health	Health		Federal through	Federal from	Misc/Fund	Total
Code Expenditure Code Title	Contributions	Permits & Fees	State from DOH	Services	Assistance	State from Other	DOH	Other	Balance/ Other	Expenditures

## Expenditures by Expenditure Code and Revenue Source 2020 ADAMS

**OFM April 2020 Population Estimate** 

20,613

FTE Cou	ril 2020 Population Estimate nt	20,613 8.8							Bas	is of Accounting:	Cash
		Lo	ocal		St	ate		Fe	deral	Other	
		Local			Foundational	County Public					
Exp.		Government			Public Health		State from		Federal from	Misc/Fund	Total
Code	Expenditure Code Title	Contributions	Permits & Fees	DOH	Services	Assistance	Other	through DOH	Other	Balance/ Other	Expenditures
562.10	FPHS Epidemiology & Surveillance				247			545,908			546,155
562.11	FPHS Community Health Assessment							135			135
562.12	FPHS Emergency Prepardness and Response							6,029			6,029
562.13	FPHS Communication							27,696			27,696
562.14	FPHS Policy Development and Support				1,898			27,696			29,594
562.15	FPHS Community Partnership Development							27,696			27,696
562.16	FPHS Business Competencies							27,696			27,696
562.17	FPHS Technology							27,696			27,696
562.20	FPHS CD Data & Planning										
562.21	FPHS Promote Immunizations										
562.22	Immunizations - Vaccine for Children (VFC)							15,259			15,259
562.23	FPHS Disease Investigation - Tuberculosis (TB)					22,623					22,623
562.24	FPHS Disease Investigation - Hepatitis C										
562.25	FPHS Disease Investigation - Syphilis, Gonorrhea and HIV										
562.26	FPHS Disease Investigation - STD (other)					1,878					1,878
562.27	FPHS Disease Investigation - VPD										
562.28	FPHS Disease Investigation - Enteric										
562.29	FPHS Disease Investigation - General CD										
562.30	Needle Exchange										
562.40	FPHS EPH Data & Planning										
562.41	FPHS Food		23,308								23,308
562.42	FPHS Recreational Water										
562.43	FPHS Drinking Water Quality			7,535							7,535
562.44	FPHS On-Site Wastewater		50,620								50,620
562.45	FPHS Solid and Hazardous Waste						2,617				2,617
562.46	FPHS Schools		157								157
562.47	FPHS Temporary Worker Housing										
562.48	FPHS Transient Accommodations										
562.49	FPHS Smoking in Public Places										
562.50	FPHS Other EPH Outbreak Investigations not captured										
562.51	FPHS Zoonoitcs (includes vectors)					321					321
562.52	FPHS Radiation										
562.53	FPHS Land Use Planning					3,583					3,583
562.54	Indoor Air (including asthma prevention)										
562.55	Outdoor Air										
562.56	Hazardous Chemicals and Other Substances and Sites					418					418
562.57	Lead										
562.58	Enviornmental Health Other					52,308					52,308
	FPHS MCH Data & Planning					,					
562.61	Population-based maternal, child, adolescent and family hea	ılth									
562.62	Women, Infant & Children (WIC)							67,152			67,152
562.63	MCH Home Visiting										
562.70	FPHS Chronic Disease, Injury & Violence Prevention Data	& Planning									
562.00	Public Health Sub-Total		74,085	7,535	2,145	81,130	2,617	772,963			940,475

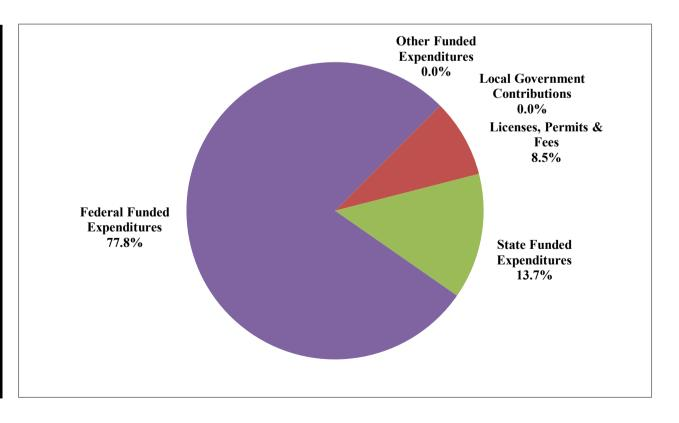
# Expenditures by Expenditure Code and Revenue Source 2020 ADAMS

OFM April 2020 Population Estimate

20,613

FTE Cou	ınt	8.8							Bas	is of Accounting:	Cash
		Lo	ocal		St	tate		Fee	deral	Other	
Exp. Code	Expenditure Code Title	Local Government Contributions	Licenses, Permits & Fees		Foundational Public Health Services	County Public Health Assistance	State from Other	Federal through DOH	Federal from Other	Misc/Fund Balance/ Other	Total Expenditures
562.71	Chronic Disease Prevention										
562.72	Tobacco and Vapor Prevention and Education						2,637				2,637
562.73	Marijuana Prevention						4,323				4,323
562.74	Violence & Injury Prevention										
562.75	Suicide Prevention and Outreach										
562.76	Substance Use Disorder Prevention and Outreach										
562.80	FPHS Access/Linkage with medical, Oral and Behavioral H	ealth Care Serv	rices Data & Plan	nning							
562.81	Children with Special Health Care Needs (CSHCN)							24,840			24,840
562.82	Oral Health			5,671				5,671			11,342
562.83	Clinical Services - Immunizations					16,243					16,243
562.84	Clinical Services - Communicable Disease					9,794					9,794
562.85	Clical Services - Chronic Disease										
562.86	Clinical Services - Family Planning - NonTitle X										
562.87	Clinical Services - Family Planning - Title X										
562.88	Clinical Services - Other			_		9,088					9,088
562.90	FPHS Vital Records		13,718								13,718
562.91	FPHS Laboratory - Centeralized										
562.92	FPHS Laboratory										
562.93	Lab - Other/Non-FPHS										
562.94	Pharmacy (for expenditures not already captured in a progra	am code e.g. TE	3, Opioid Use D	isorder, etc.	)						
	Total		87,803	13,206	2,145	116,255	9,577	803,474			1,032,460

EXPENDITURE SU	MMARY	
	Amount	Percentage
Local		
Local Government Contributions		
Licenses, Permits & Fees	87,803	8.5%
Local Funded Expenditures	87,803	8.5%
State		
State from DOH	13,206	1.3%
Foundational Public Health Services	2,145	0.2%
County Public Health Assistance	116,255	11.3%
State from Other	9,577	0.9%
State Funded Expenditures	141,184	13.7%
Federal		
Federal through DOH	803,474	77.8%
Federal from Other		
Federal Funded Expenditures	803,474	77.8%
Misc/Fund Balance/Other		
Other Funded Expenditures		
Total	1,032,460	100.0%



### Expenditures by Expenditure Code and Revenue Source 2020 ASOTIN

**OFM April 2020 Population Estimate** 

22,285

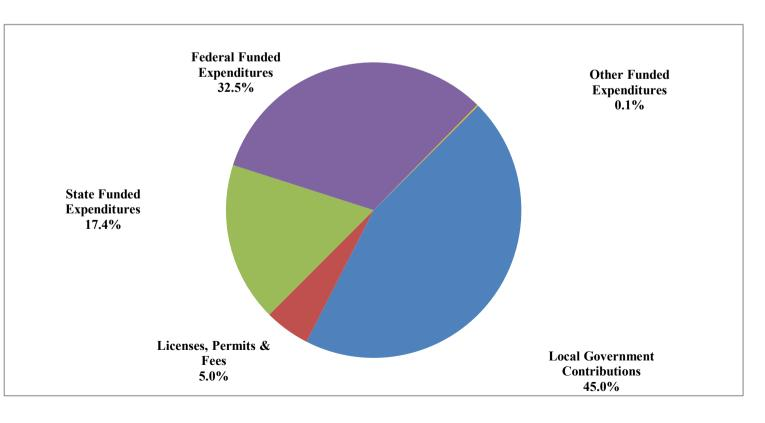
**FTE Count** 6.0 Cash **Basis of Accounting:** Local Federal Other State Local Foundational County Public Exp. Public Health Federal through Federal from Misc/Fund Total Government Licenses, Health Code Expenditure Code Title Contributions Permits & Fees State from DOH Services Assistance State from Other DOH Other Balance/ Other Expenditures 562.10 45 45 FPHS Epidemiology & Surveillance 562.11 185 185 FPHS Community Health Assessment 71,478 85,846 157,324 562.12 FPHS Emergency Prepardness and Response 562.13 FPHS Communication 5,669 378 6,047 562.14 7,071 7,071 FPHS Policy Development and Support 562.15 FPHS Community Partnership Development 7,356 7,356 562.16 135,834 135,834 FPHS Business Competencies 562.17 FPHS Technology 39,760 39,760 562.20 FPHS CD Data & Planning 356 356 562.21 FPHS Promote Immunizations 66 66 562.22 103 103 Immunizations - Vaccine for Children (VFC) 562.23 FPHS Disease Investigation - Tuberculosis (TB) 80 80 562.24 FPHS Disease Investigation - Hepatitis C 562.25 FPHS Disease Investigation - Syphilis, Gonorrhea and HIV 563 563 562.26 686 FPHS Disease Investigation - STD (other) 686 562.27 74 74 FPHS Disease Investigation - VPD 562.28 FPHS Disease Investigation - Enteric 562.29 83,847 125,960 FPHS Disease Investigation - General CD 549,690 759,498 562.30 922 922 Needle Exchange 543 543 562.40 FPHS EPH Data & Planning 44,542 16,595 25 562.41 FPHS Food 61,162 562.42 508 5,158 FPHS Recreational Water 4,650 562.43 FPHS Drinking Water Quality 96 96 12,570 562.44 FPHS On-Site Wastewater 51,954 64,524 562.45 FPHS Solid and Hazardous Waste 12,500 623 4,287 17,410 562.46 FPHS Schools 562.47 FPHS Temporary Worker Housing 562.48 FPHS Transient Accommodations FPHS Smoking in Public Places 562.49 562.50 FPHS Other EPH Outbreak Investigations not captured 562.51 FPHS Zoonoitcs (includes vectors) 47 47 **FPHS Radiation** 562.52 562.53 FPHS Land Use Planning 81 81 562.54 11 11 Indoor Air (including asthma prevention) 562.55 Outdoor Air 562.56 Hazardous Chemicals and Other Substances and Sites 562.57 Lead 562.58 Enviornmental Health Other 2,632 2,632 562.60 1,912 1,912 FPHS MCH Data & Planning 562.61 Population-based maternal, child, adolescent and family health 16,421 16,421 562.62 Women, Infant & Children (WIC) 88,886 88,886 562.63 MCH Home Visiting 562.70 FPHS Chronic Disease, Injury & Violence Prevention Data & Planning Public Health Sub-Total 52,500 113,646 128,370 266,082 742,754 1,374,855 562 71,478 25

# Expenditures by Expenditure Code and Revenue Source 2020 ASOTIN

OFM April 2020 Population Estimate 22,285

FTE Cou	nt	6.0							Basi	s of Accounting:	Cash
		Lo	cal		State Federa			eral	Other		
Exp. Code	Expenditure Code Title	Local Government Contributions	Licenses, Permits & Fees	State from DOH	Foundational Public Health Services	County Public Health Assistance	State from Other	Federal through DOH	Federal from Other	Misc/Fund Balance/ Other	Total Expenditures
562.71	Chronic Disease Prevention				93						93
562.72	Tobacco and Vapor Prevention and Education				3		2,381				2,384
562.73	Marijuana Prevention						3,411				3,411
562.74	Violence & Injury Prevention										
562.75	Suicide Prevention and Outreach										
562.76	Substance Use Disorder Prevention and Outreach	ı									
562.80	FPHS Access/Linkage with medical, Oral and Bo	ehavioral Health (	Care Services Data	59	68				5,793	2,604	8,524
562.81	Children with Special Health Care Needs (CSHC	CN)									
562.82	Oral Health										
562.83	Clinical Services - Immunizations								8,500		8,500
562.84	Clinical Services - Communicable Disease				28						28
562.85	Clical Services - Chronic Disease										
562.86	Clinical Services - Family Planning - NonTitle X										
562.87	Clinical Services - Family Planning - Title X										
562.88	Clinical Services - Other										
562.90	FPHS Vital Records		2,553		6,388						8,941
562.91	FPHS Laboratory - Centeralized										
562.92	FPHS Laboratory										
562.93	Lab - Other/Non-FPHS				52						52
562.94	Pharmacy (for expenditures not already captured	in a program cod	e e.g. TB, Opioid	Use Disorder, etc	.)						
	Total	1,050,000	116,199	71,537	135,000		271,874	742,754	14,293	2,629	2,404,287

EXPENDITURE SU	JMMARY	
	Amount	Percentage
Local		
Local Government Contributions	1,050,000	43.7%
Licenses, Permits & Fees	116,199	4.8%
Local Funded Expenditures	1,166,199	48.5%
State		
State from DOH	71,537	0%
Foundational Public Health Services	135,000	5.6%
County Public Health Assistance		
State from Other	271,874	11.3%
State Funded Expenditures	478,411	16.9%
Federal		
Federal through DOH	742,754	30.9%
Federal from Other	14,293	0.6%
Federal Funded Expenditures	757,047	31.5%
Misc/Fund Balance/Other		
Other Funded Expenditures	2,629	0.1%
Total	2,404,287	97.0%



## Expenditures by Expenditure Code and Revenue Source 2020 BENTON-FRANKLIN

**OFM April 2020 Population Estimate** 

206,873

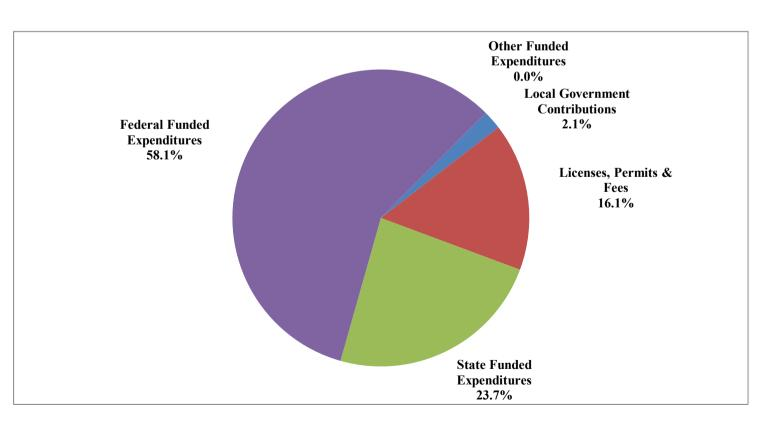
**FTE Count** 90.4 **Basis of Accounting:** Accrual Local Federal Other State Local Foundational County Public Exp. Public Health Federal through Federal from Misc/Fund Total Government Licenses, Health Code Expenditure Code Title Contributions Permits & Fees State from DOH Services Assistance State from Other DOH Other Balance/ Other Expenditures 562.10 21,285 FPHS Epidemiology & Surveillance 21,285 562.11 39,297 39,297 FPHS Community Health Assessment 270,108 562.12 FPHS Emergency Prepardness and Response 270,108 2,242 562.13 FPHS Communication 2,242 562.14 FPHS Policy Development and Support 562.15 FPHS Community Partnership Development 562.16 327,205 FPHS Business Competencies 327,205 562.17 FPHS Technology 245,535 245,535 562.20 FPHS CD Data & Planning 562.21 FPHS Promote Immunizations 17 3,853 3,870 562.22 62,924 62,924 Immunizations - Vaccine for Children (VFC) 562.23 FPHS Disease Investigation - Tuberculosis (TB) 52,689 21,580 74,269 562.24 FPHS Disease Investigation - Hepatitis C 140 140 562.25 FPHS Disease Investigation - Syphilis, Gonorrhea and HIV 562.26 49,917 FPHS Disease Investigation - STD (other) 49,917 562.27 FPHS Disease Investigation - VPD 562.28 FPHS Disease Investigation - Enteric 562.29 283,118 5,079,711 5,998,084 FPHS Disease Investigation - General CD 387,171 248,084 562.30 Needle Exchange 562.40 FPHS EPH Data & Planning 562.41 FPHS Food 521,558 3,375 524,933 562.42 FPHS Recreational Water 8,398 8,398 562.43 FPHS Drinking Water Quality 16,800 20,000 36,800 556,215 1,844 558,059 562.44 FPHS On-Site Wastewater 562.45 FPHS Solid and Hazardous Waste 17,331 22,214 39,545 5,362 562.46 FPHS Schools 5,362 562.47 FPHS Temporary Worker Housing 562.48 FPHS Transient Accommodations 562.49 FPHS Smoking in Public Places 562.50 FPHS Other EPH Outbreak Investigations not captured 562.51 FPHS Zoonoitcs (includes vectors) 26,895 26,895 FPHS Radiation 562.52 562.53 FPHS Land Use Planning 562.54 Indoor Air (including asthma prevention) 562.55 Outdoor Air 562.56 Hazardous Chemicals and Other Substances and Sites 562.57 Lead 562.58 Enviornmental Health Other 562.60 FPHS MCH Data & Planning 562.61 Population-based maternal, child, adolescent and family health 23,869 162,020 185,889 562.62 Women, Infant & Children (WIC) 32,847 985,807 1,018,654 562.63 MCH Home Visiting 105,894 20,874 462,456 798,425 562.70 FPHS Chronic Disease, Injury & Violence Prevention Data & Planning Public Health Sub-Total 261,891 1,125,664 407,171 1,092,138 43,088 7,048,458 10,297,835 562 319,426

# Expenditures by Expenditure Code and Revenue Source 2020 BENTON-FRANKLIN

OFM April 2020 Population Estimate 206,873

FTE Cou	nt	90.4							Basi	is of Accounting:	Accrual
		Lo	cal		St	ate		Fed	leral	Other	
E		Local	Τ:		Foundational	County Public		E - 1 1 - 1 1 -	F- 41 f	M:/E 1	T-4-1
Exp. Code	Expenditure Code Title	Government Contributions	Licenses, Permits & Fees	State from DOH	Public Health Services	Health Assistance	State from Other	Federal through DOH	Federal from Other	Misc/Fund Balance/ Other	Total Expenditures
562.71	Chronic Disease Prevention					31,818					31,818
562.72	Tobacco and Vapor Prevention and Education			112,809		5,229		20,710			138,747
562.73	Marijuana Prevention					242	26,750				26,992
562.74	Violence & Injury Prevention					20,938			9,640		30,578
562.75	Suicide Prevention and Outreach					34,053	72,448				106,501
562.76	Substance Use Disorder Prevention and Outreach	1						60,645			60,645
562.80	FPHS Access/Linkage with medical, Oral and Be	ehavioral Health (	Care Services Data	a & Planning							
562.81	Children with Special Health Care Needs (CSHC	CN)	325			236		175,969			176,530
562.82	Oral Health								23,191		23,191
562.83	Clinical Services - Immunizations		134,655			261,873		11,708			408,236
562.84	Clinical Services - Communicable Disease					1,083					1,083
562.85	Clical Services - Chronic Disease										
562.86	Clinical Services - Family Planning - NonTitle X										
562.87	Clinical Services - Family Planning - Title X										
562.88	Clinical Services - Other		181,771	424,641		67,865		9,440	41,041		724,758
562.90	FPHS Vital Records		325,872			91,040					416,912
562.91	FPHS Laboratory - Centeralized										
562.92	FPHS Laboratory										
562.93	Lab - Other/Non-FPHS		283,530			7,821					291,351
562.94	Pharmacy (for expenditures not already captured										
	Total	261,891	2,051,817	944,622	319,426	1,614,337	142,285	7,326,930	73,872		12,735,180

EXPENDITURE SI	JMMARY			
	Amount	Percentage		
Local				
Local Government Contributions	261,891	2.1%		
Licenses, Permits & Fees	2,051,817	16.1%		
Local Funded Expenditures	2,313,708	18.2%		
State				
State from DOH	944,622	7.4%		
Foundational Public Health Services	319,426	2.5%		
County Public Health Assistance	1,614,337	12.7%		
State from Other	142,285	1.1%		
State Funded Expenditures	3,020,670	23.7%		
Federal				
Federal through DOH	7,326,930	57.5%		
Federal from Other	73,872	0.6%		
Federal Funded Expenditures	7,400,802	58.1%		
Misc/Fund Balance/Other				
Other Funded Expenditures				
Total	12,735,180	100.0%		



### Expenditures by Expenditure Code and Revenue Source 2020 CHELAN-DOUGLAS

OFM April 2020 Population Estimate

122,079

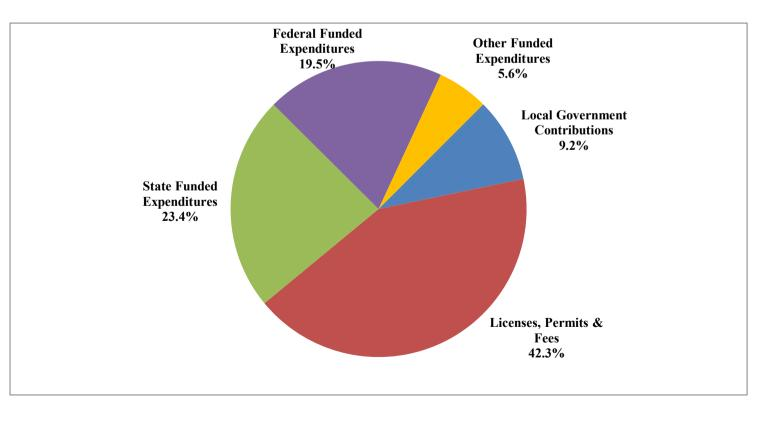
**FTE Count** 44.0 **Basis of Accounting:** Accrual Local State Federal Other Local Foundational County Public Exp. Public Health Federal through Federal from Misc/Fund Total Government Licenses, Health Contributions Permits & Fees State from DOH State from Other DOH Other Balance/ Other Expenditures Code Expenditure Code Title Services Assistance 562.10 FPHS Epidemiology & Surveillance 100,000 562.11 FPHS Community Health Assessment 100,000 562.12 208,477 431,296 174,925 20,000 834,698 FPHS Emergency Prepardness and Response 562.13 250,000 FPHS Communication 250,000 562.14 FPHS Policy Development and Support 562.15 FPHS Community Partnership Development 562.16 FPHS Business Competencies 393,522 1,022,793 399,634 15,329 1,831,278 562.17 FPHS Technology 562.20 FPHS CD Data & Planning 562.21 FPHS Promote Immunizations 562.22 Immunizations - Vaccine for Children (VFC) FPHS Disease Investigation - Tuberculosis (TB) 562.23 78,330 3,133 81,463 562.24 FPHS Disease Investigation - Hepatitis C 562.25 FPHS Disease Investigation - Syphilis, Gonorrhea and HIV 562.26 FPHS Disease Investigation - STD (other) 562.27 FPHS Disease Investigation - VPD 562.28 FPHS Disease Investigation - Enteric 562.29 FPHS Disease Investigation - General CD 203,458 21,932 225,390 562.30 Needle Exchange 562.40 FPHS EPH Data & Planning 562.41 FPHS Food 184,363 2,999 275 187,637 562.42 FPHS Recreational Water 63,364 63,364 562.43 FPHS Drinking Water Quality 59,992 5,000 64,992 562.44 FPHS On-Site Wastewater 389,753 389,753 49,323 562.45 FPHS Solid and Hazardous Waste 354,996 404,319 562.46 FPHS Schools 562.47 FPHS Temporary Worker Housing 562.48 FPHS Transient Accommodations 562.49 FPHS Smoking in Public Places 562.50 FPHS Other EPH Outbreak Investigations not captured 562.51 FPHS Zoonoitcs (includes vectors) 562.52 FPHS Radiation 562.53 FPHS Land Use Planning 26,729 26,729 562.54 Indoor Air (including asthma prevention) 562.55 Outdoor Air Hazardous Chemicals and Other Substances and Sites 562.56 562.57 Lead 562.58 Enviornmental Health Other 562.60 FPHS MCH Data & Planning Population-based maternal, child, adolescent and family health 2,636 562.61 2,636 562.62 Women, Infant & Children (WIC) 143,420 143,420 562.63 MCH Home Visiting 208,184 24,698 232,882 562.70 FPHS Chronic Disease, Injury & Violence Prevention Data & Planning **Public Health Sub-Total** 471,852 2,104,626 213,477 303,458 399,634 257,507 574,716 227,687 285,604 4,838,561 562

## Expenditures by Expenditure Code and Revenue Source 2020 CHELAN-DOUGLAS

OFM April 2020 Population Estimate 122,079

FTE Cou	TTE Count 44.0 Basis of Accounting:							Accrual			
		Lo	cal		St	ate		Fed	eral	Other	
Exp. Code	Expenditure Code Title	Local Government Contributions	Licenses, Permits & Fees	State from DOH	Foundational Public Health Services	County Public Health Assistance	State from Other	Federal through DOH	Federal from Other	Misc/Fund Balance/ Other	Total Expenditures
562.71	Chronic Disease Prevention										
562.72	Tobacco and Vapor Prevention and Education										
562.73	Marijuana Prevention										
562.74	Violence & Injury Prevention										
562.75	Suicide Prevention and Outreach										
562.76	Substance Use Disorder Prevention and Outreach	n									
562.80	FPHS Access/Linkage with medical, Oral and Bo	ehavioral Health (	Care Services Data	a & Planning					14,213		14,213
562.81	Children with Special Health Care Needs (CSHC	CN)	400					119,415	1,820		121,635
562.82	Oral Health		441				23,550		23,550		47,541
562.83	Clinical Services - Immunizations		2,829					654	32,899		36,382
562.84	Clinical Services - Communicable Disease										
562.85	Clical Services - Chronic Disease										
562.86	Clinical Services - Family Planning - NonTitle X										
562.87	Clinical Services - Family Planning - Title X										
562.88	Clinical Services - Other										
562.90	FPHS Vital Records		52,964								52,964
562.91	FPHS Laboratory - Centeralized										
562.92	FPHS Laboratory										
562.93	Lab - Other/Non-FPHS										
562.94	Pharmacy (for expenditures not already captured										
	Total	471,852	2,161,260	213,477	303,458	399,634	281,057	694,785	300,169	285,604	5,111,296

EXPENDITURE SI	UMMARY	
	Amount	Percentage
Local		
Local Government Contributions	471,852	9.2%
Licenses, Permits & Fees	2,161,260	42.3%
Local Funded Expenditures	2,633,112	51.5%
State		
State from DOH	213,477	4.2%
Foundational Public Health Services	303,458	5.9%
County Public Health Assistance	399,634	7.8%
State from Other	281,057	5.5%
State Funded Expenditures	1,197,626	23.4%
Federal		
Federal through DOH	694,785	13.6%
Federal from Other	300,169	5.9%
Federal Funded Expenditures	994,954	19.5%
Misc/Fund Balance/Other		
Other Funded Expenditures	285,604	5.59%
Total	5,111,296	100.0%



## Expenditures by Expenditure Code and Revenue Source 2020 CLALLAM

**OFM April 2020 Population Estimate** 

77,155

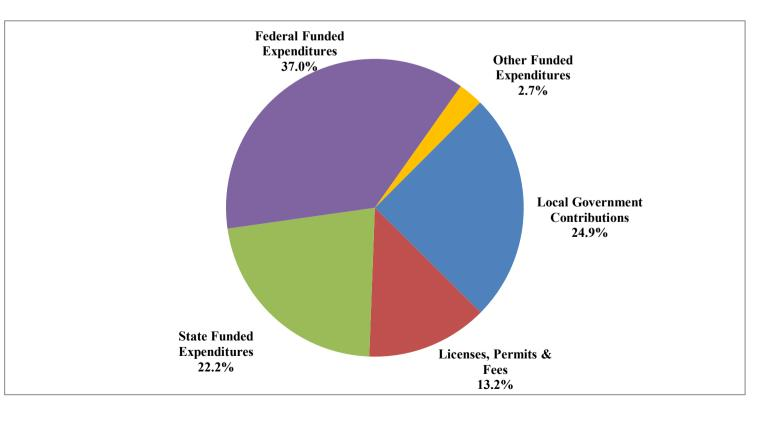
**FTE Count** 29.8 Cash **Basis of Accounting:** Other Local State Federal Local Foundational County Public Government Exp. Licenses, Public Health Federal through Federal from Misc/Fund Total Health Contributions Permits & Fees State from DOH Services State from Other DOH Other Balance/ Other Expenditures Code Expenditure Code Title Assistance 562.10 FPHS Epidemiology & Surveillance 413 413 562.11 FPHS Community Health Assessment 562.12 72,924 72,924 FPHS Emergency Prepardness and Response 562.13 FPHS Communication 562.14 FPHS Policy Development and Support 562.15 FPHS Community Partnership Development 562.16 FPHS Business Competencies 562.17 FPHS Technology 562.20 FPHS CD Data & Planning 562.21 FPHS Promote Immunizations 562.22 Immunizations - Vaccine for Children (VFC) 1,016 1,016 FPHS Disease Investigation - Tuberculosis (TB) 562.23 2,375 2,375 562.24 FPHS Disease Investigation - Hepatitis C 562.25 FPHS Disease Investigation - Syphilis, Gonorrhea and HIV 562.26 FPHS Disease Investigation - STD (other) 7,823 7,823 562.27 FPHS Disease Investigation - VPD 562.28 FPHS Disease Investigation - Enteric 562.29 FPHS Disease Investigation - General CD 56,453 56,453 562.30 Needle Exchange 48,453 70,500 118,953 562.40 FPHS EPH Data & Planning 562.41 FPHS Food 37,921 141,958 179,879 562.42 FPHS Recreational Water 5,223 5,523 10,746 562.43 FPHS Drinking Water Quality 21,242 90,890 112,132 562.44 FPHS On-Site Wastewater 60,004 312,242 32,403 84,017 488,666 43,468 562.45 FPHS Solid and Hazardous Waste 17,796 61,264 562.46 FPHS Schools 562.47 FPHS Temporary Worker Housing 562.48 FPHS Transient Accommodations 562.49 FPHS Smoking in Public Places 562.50 FPHS Other EPH Outbreak Investigations not captured 562.51 FPHS Zoonoitcs (includes vectors) FPHS Radiation 562.52 562.53 FPHS Land Use Planning 562.54 Indoor Air (including asthma prevention) 562.55 Outdoor Air Hazardous Chemicals and Other Substances and Sites 562.56 562.57 Lead 562.58 Enviornmental Health Other 562.60 FPHS MCH Data & Planning Population-based maternal, child, adolescent and family health 562.61 562.62 Women, Infant & Children (WIC) 261,638 382,690 562.63 MCH Home Visiting 562.70 FPHS Chronic Disease, Injury & Violence Prevention Data & Planning **Public Health Sub-Total** 240,632 571,500 32,403 56,453 7,823 43,468 424,103 48,453 70,500 1,495,335 562

# Expenditures by Expenditure Code and Revenue Source 2020 CLALLAM

OFM April 2020 Population Estimate 77,155

FTE Cou	nt	29.8							Basi	s of Accounting:	Cash
			State				leral	Other			
Exp.		Local Government	Licenses,		Foundational Public Health	County Public Health		Federal through	Federal from	Misc/Fund	Total
	Expenditure Code Title	Contributions	*	State from DOH	Services	Assistance	State from Other	_	Other	Balance/ Other	Expenditures
562.71	Chronic Disease Prevention										
562.72	Tobacco and Vapor Prevention and Education	701					16,311				17,012
562.73	Marijuana Prevention						65,486				65,486
562.74	Violence & Injury Prevention										
562.75	Suicide Prevention and Outreach										
562.76	Substance Use Disorder Prevention and Outreac	2,347						46,701			49,048
562.80	FPHS Access/Linkage with medical, Oral and Be	havioral Health C	Care Services Data	a & Planning							
562.81	Children with Special Health Care Needs (CSHC	608						42,977			43,585
562.82	Oral Health										
562.83	Clinical Services - Immunizations	1,958	3,911		7,193	9,933		3,816	31,318		58,130
562.84	Clinical Services - Communicable Disease										
562.85	Clical Services - Chronic Disease										
562.86	Clinical Services - Family Planning - NonTitle X										
562.87	Clinical Services - Family Planning - Title X										
562.88	Clinical Services - Other										
562.90	FPHS Vital Records		56,539								56,539
562.91	FPHS Laboratory - Centeralized										
562.92	FPHS Laboratory										
562.93	Lab - Other/Non-FPHS	947,680		107,851	69,466	212,138	433,368	1,140,044	37,728	58,879	3,007,153
562.94	Pharmacy (for expenditures not already captured										
	Total	1,193,926	631,950	140,254	133,112	229,894	558,633	1,657,641	117,499	129,379	4,792,288

EXPENDITURE SU	JMMARY	
	Amount	Percentage
Local		
Local Government Contributions	1,193,926	24.9%
Licenses, Permits & Fees	631,950	13.2%
Local Funded Expenditures	1,825,876	38.1%
State		
State from DOH	140,254	2.9%
Foundational Public Health Services	133,112	2.8%
County Public Health Assistance	229,894	4.8%
State from Other	558,633	11.7%
State Funded Expenditures	1,061,893	22.2%
Federal		
Federal through DOH	1,657,641	34.6%
Federal from Other	117,499	2.5%
Federal Funded Expenditures	1,775,140	37.0%
Misc/Fund Balance/Other		
Other Funded Expenditures	129,379	2.7%
Total	4,792,288	100.0%



### Expenditures by Expenditure Code and Revenue Source 2020 CLARK

**OFM April 2020 Population Estimate** 

503,311

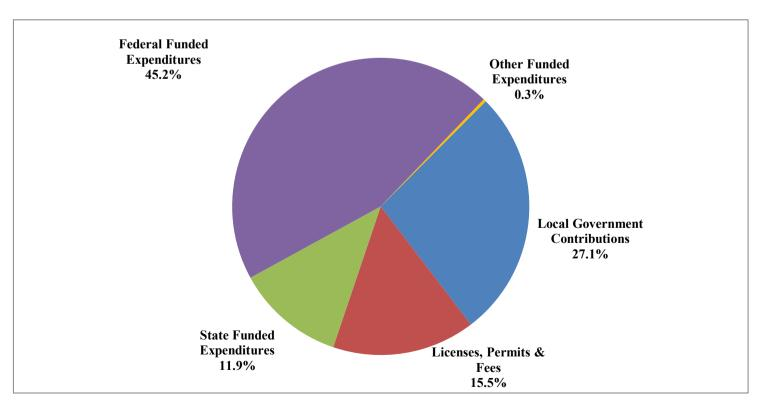
117.3 **FTE Count Basis of Accounting:** Accrual Other Local State Federal Local Foundational County Public Exp. Public Health Federal through Federal from Misc/Fund Total Government Licenses, Health Contributions Permits & Fees State from DOH State from Other DOH Other Balance/ Other Expenditures Code Expenditure Code Title Services Assistance 562.10 FPHS Epidemiology & Surveillance 949,554 17,966 266,982 562.11 FPHS Community Health Assessment 1,234,488 562.12 5,047,679 122,581 294,647 10,408,002 15,872,919 FPHS Emergency Prepardness and Response 562.13 FPHS Communication 562.14 58,420 3,407 6,860 68,688 FPHS Policy Development and Support 285,412 93,369 378,781 562.15 FPHS Community Partnership Development 562.16 FPHS Business Competencies 163,450 14,904 60,456 238,810 562.17 FPHS Technology 72,846 72,846 562.20 FPHS CD Data & Planning 562.21 73,903 124 62,706 9,896 831 FPHS Promote Immunizations 147,460 562.22 Immunizations - Vaccine for Children (VFC) 24,634 12,724 3,299 40,657 562.23 7,684 148,972 40,595 349,181 FPHS Disease Investigation - Tuberculosis (TB) 151,930 562.24 FPHS Disease Investigation - Hepatitis C 125,460 562.25 FPHS Disease Investigation - Syphilis, Gonorrhe 198,120 36 87,035 32,420 443,071 330 562.26 FPHS Disease Investigation - STD (other) 198,120 69,271 83,022 21,614 1,050 373,406 562.27 FPHS Disease Investigation - VPD 562.28 FPHS Disease Investigation - Enteric 562.29 FPHS Disease Investigation - General CD 643,876 188,169 124,828 59,585 1,016,458 562.30 Needle Exchange 134,603 213,083 73,362 20,351 441,399 562.40 FPHS EPH Data & Planning 562.41 FPHS Food 1,922,184 1,047 868,738 3,000 10,895 2,805,865 562.42 FPHS Recreational Water 224,416 54 472 877 225,818 562.43 FPHS Drinking Water Quality 93,154 215,015 10,083 28,050 742 1,353 348,396 562.44 FPHS On-Site Wastewater 192,740 1,167,893 519 14,962 2,142 5,373 1,383,629 132 190,457 562.45 FPHS Solid and Hazardous Waste 85,505 263,951 10,856 2,148 553,048 14,480 562.46 259,481 66 656 1,071 275,754 FPHS Schools 562.47 FPHS Temporary Worker Housing 562.48 FPHS Transient Accommodations 562.49 FPHS Smoking in Public Places 562.50 FPHS Other EPH Outbreak Investigations not captured 562.51 FPHS Zoonoitcs (includes vectors) 562.52 FPHS Radiation 562.53 FPHS Land Use Planning 562.54 Indoor Air (including asthma prevention) 562.55 Outdoor Air Hazardous Chemicals and Other Substances and Sites 562.56 562.57 Lead 12,819 12,819 562.58 Enviornmental Health Other 562.60 FPHS MCH Data & Planning 562.61 Population-based maternal, child, adolescent and family health 562.62 Women, Infant & Children (WIC) 562.63 MCH Home Visiting 978,155 4,715 174,475 124,888 54,334 544,067 250 1,880,883 562.70 FPHS Chronic Disease, Injury & Violence Prevention Data & Planning Public Health Sub-Total 7,882,050 4,065,830 271,964 310,750 2,059,824 343,399 12,390,098 749,311 91,150 28,164,376 562

# Expenditures by Expenditure Code and Revenue Source 2020 CLARK

OFM April 2020 Population Estimate 503,311

FTE Cou	nt	117.3							Basi	is of Accounting:	Accrual
	Local				State				leral	Other	
Exp. Code	Expenditure Code Title	Local Government Contributions	Licenses, Permits & Fees	State from DOH	Foundational Public Health Services	County Public Health Assistance	State from Other	Federal through DOH	Federal from Other	Misc/Fund Balance/ Other	Total Expenditures
562.71	Chronic Disease Prevention	58,050				490,512		361,559		500	910,620
562.72	Tobacco and Vapor Prevention and Education					16,870		89			16,959
562.73	Marijuana Prevention					16,870					16,870
562.74	Violence & Injury Prevention										
562.75	Suicide Prevention and Outreach										
562.76	Substance Use Disorder Prevention and Outreach	1									
562.80	FPHS Access/Linkage with medical, Oral and Be	havioral Health (	Care Services Data	a & Planning							
562.81	Children with Special Health Care Needs (CSHC	105,123						167,195	21,298		293,616
562.82	Oral Health					66,936	21,495	31	21,495		109,957
562.83	Clinical Services - Immunizations										
562.84	Clinical Services - Communicable Disease										
562.85	Clical Services - Chronic Disease										
562.86	Clinical Services - Family Planning - NonTitle X										
562.87	Clinical Services - Family Planning - Title X										
562.88	Clinical Services - Other										
562.90	FPHS Vital Records	193,251	654,785					1,197			849,233
562.91	FPHS Laboratory - Centeralized										
562.92	FPHS Laboratory										
562.93	Lab - Other/Non-FPHS										
562.94	Pharmacy (for expenditures not already captured										
	Total	8,238,473	4,720,615	271,964	310,750	2,651,012	364,894	12,920,170	792,104	91,650	30,361,630

EXPENDITURE SU	UMMARY			
	Amount	Percentage		
Local				
Local Government Contributions	8,238,473	27.1%		
Licenses, Permits & Fees	4,720,615	15.5%		
Local Funded Expenditures	12,959,088	42.7%		
State				
State from DOH	271,964	0.9%		
Foundational Public Health Services	310,750	1.0%		
County Public Health Assistance	2,651,012	8.7%		
State from Other	364,894	1.2%		
State Funded Expenditures	3,598,619	11.9%		
Federal				
Federal through DOH	12,920,170	42.6%		
Federal from Other	792,104	2.6%		
Federal Funded Expenditures	13,712,273	45.2%		
Misc/Fund Balance/Other				
Other Funded Expenditures	91,650	0.3%		
Total	30,361,630	100.0%		



### Expenditures by Expenditure Code and Revenue Source 2020 COLUMBIA

**OFM April 2020 Population Estimate** 

3,952

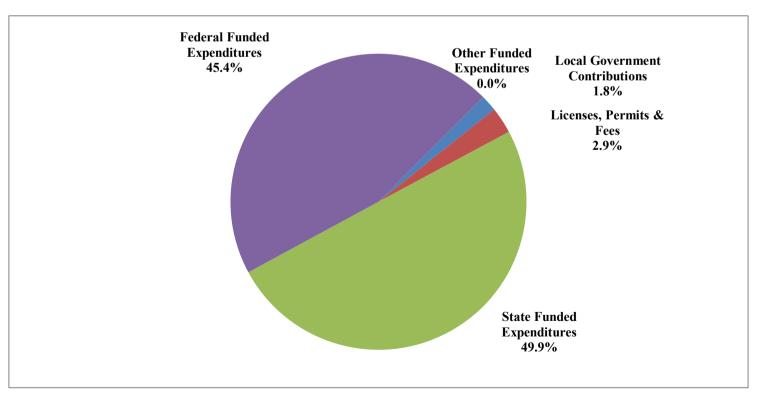
**FTE Count** 6.0 **Basis of Accounting:** Cash Other Local State Federal Local Foundational County Public Exp. Public Health Federal through Federal from Misc/Fund Total Government Licenses, Health Contributions Permits & Fees State from DOH Services Assistance State from Other DOH Other Balance/ Other Expenditures Code Expenditure Code Title 562.10 FPHS Epidemiology & Surveillance 41 41 249 249 562.11 FPHS Community Health Assessment 36,262 455,547 562.12 71,478 214,874 132,932 FPHS Emergency Prepardness and Response 562.13 7,325 7,325 FPHS Communication 562.14 FPHS Policy Development and Support 2,445 3,867 6,312 562.15 4,805 44,287 49,092 FPHS Community Partnership Development 562.16 FPHS Business Competencies 12,581 1,288 34,948 1,257 14,683 14,402 79,158 562.17 FPHS Technology 112 112 562.20 47 FPHS CD Data & Planning 47 562.21 1,049 3,968 5,017 FPHS Promote Immunizations 562.22 Immunizations - Vaccine for Children (VFC) 70 70 FPHS Disease Investigation - Tuberculosis (TB) 562.23 562.24 FPHS Disease Investigation - Hepatitis C 493 562.25 FPHS Disease Investigation - Syphilis, Gonorrhea and HIV 493 562.26 FPHS Disease Investigation - STD (other) 608 608 562.27 FPHS Disease Investigation - VPD 562.28 FPHS Disease Investigation - Enteric 562.29 FPHS Disease Investigation - General CD 2,343 2,343 562.30 Needle Exchange 562.40 FPHS EPH Data & Planning 562.41 FPHS Food 3,610 3,610 562.42 FPHS Recreational Water 75 75 562.43 FPHS Drinking Water Quality 414 414 562.44 FPHS On-Site Wastewater 1,200 1,785 2,985 183 1,739 1,922 562.45 FPHS Solid and Hazardous Waste 357 357 562.46 FPHS Schools 562.47 FPHS Temporary Worker Housing 50 50 562.48 FPHS Transient Accommodations 33 33 562.49 FPHS Smoking in Public Places 562.50 FPHS Other EPH Outbreak Investigations not captured 562.51 FPHS Zoonoitcs (includes vectors) 562.52 FPHS Radiation 562.53 FPHS Land Use Planning 562.54 Indoor Air (including asthma prevention) 562.55 Outdoor Air Hazardous Chemicals and Other Substances and Sites 562.56 562.57 Lead 562.58 Enviornmental Health Other 51 51 562.60 FPHS MCH Data & Planning 2,355 2,355 Population-based maternal, child, adolescent and family health 182 182 562.61 562.62 Women, Infant & Children (WIC) 24,406 24,406 562.63 MCH Home Visiting 562.70 FPHS Chronic Disease, Injury & Violence Prevention Data & Planning **Public Health Sub-Total** 1,557 17,976 49,482 38,613 217,869 183,330 62,556 571,384 562

# Expenditures by Expenditure Code and Revenue Source 2020 COLUMBIA

OFM April 2020 Population Estimate 3,952

FTE Cou	nt								s of Accounting:	Cash	
		Lo	cal		St	ate		Fed	eral	Other	
Exp.		Local Government	Licenses,		Foundational Public Health	County Public Health		Federal through	Federal from	Misc/Fund	Total
Code	Expenditure Code Title	Contributions	Permits & Fees	State from DOH	Services	Assistance	State from Other	DOH	Other	Balance/ Other	Expenditures
562.71	Chronic Disease Prevention					1,221		14,291			15,512
562.72	Tobacco and Vapor Prevention and Education						3,290				3,290
562.73	Marijuana Prevention						5,552				5,552
562.74	Violence & Injury Prevention					1,703					1,703
562.75	Suicide Prevention and Outreach					932					932
562.76	Substance Use Disorder Prevention and Outreach	1				6,262	3,805		35,901		45,968
562.80	FPHS Access/Linkage with medical, Oral and B	6,458			3,089						9,547
562.81	Children with Special Health Care Needs (CSHC	CN)						2,252			2,252
562.82	Oral Health					1,517	1,050		1,050		3,617
562.83	Clinical Services - Immunizations					360					360
562.84	Clinical Services - Communicable Disease										
562.85	Clical Services - Chronic Disease					1,687			6,541		8,228
562.86	Clinical Services - Family Planning - NonTitle X										
562.87	Clinical Services - Family Planning - Title X										
562.88	Clinical Services - Other										
562.90	FPHS Vital Records	4,050	1,423								5,473
562.91	FPHS Laboratory - Centeralized										
562.92	FPHS Laboratory										
562.93	Lab - Other/Non-FPHS										
562.94	Pharmacy (for expenditures not already captured										
	Total	12,065	19,399	0	52,571	52,294	231,567	199,873	106,048		673,817

EXPENDITURE SU	UMMARY	
	Amount	Percentage
Local		
Local Government Contributions	12,065	1.8%
Licenses, Permits & Fees	19,399	2.9%
Local Funded Expenditures	31,464	4.7%
State		
State from DOH	0	0%
Foundational Public Health Services	52,571	7.8%
County Public Health Assistance	52,294	7.8%
State from Other	231,567	34.4%
State Funded Expenditures	336,432	49.9%
Federal		
Federal through DOH	199,873	29.7%
Federal from Other	106,048	15.7%
Federal Funded Expenditures	305,921	45.4%
Misc/Fund Balance/Other		
Other Funded Expenditures		
Total	673,817	100.0%



### Expenditures by Expenditure Code and Revenue Source 2020 COWLITZ

**OFM April 2020 Population Estimate** 

110,730

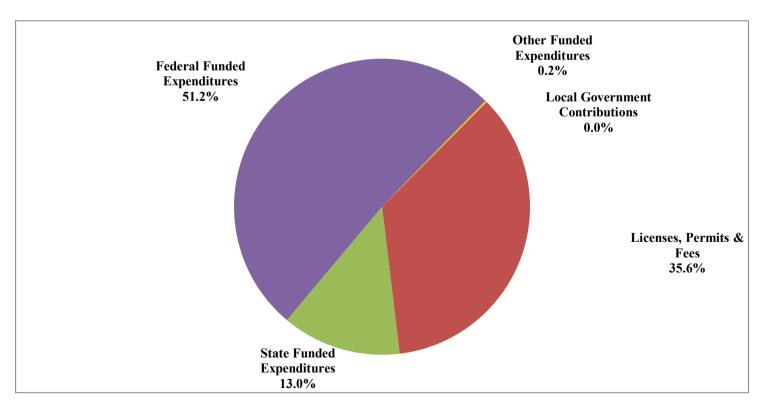
**FTE Count** 26.8 **Basis of Accounting:** Accrual Other Local State Federal Local Foundational County Public Exp. Public Health Federal through Federal from Misc/Fund Total Government Licenses, Health Contributions Permits & Fees State from DOH Services State from Other DOH Other Balance/ Other Expenditures Code Expenditure Code Title Assistance 562.10 FPHS Epidemiology & Surveillance 90 2,295 2,295 562.11 FPHS Community Health Assessment 562.12 9,064 94,424 103,488 FPHS Emergency Prepardness and Response 562.13 FPHS Communication 562.14 FPHS Policy Development and Support 76,971 107,133 7,047 191,151 562.15 FPHS Community Partnership Development 562.16 FPHS Business Competencies 562.17 FPHS Technology 562.20 FPHS CD Data & Planning 562.21 2,982 1,688 FPHS Promote Immunizations 4,669 562.22 Immunizations - Vaccine for Children (VFC) FPHS Disease Investigation - Tuberculosis (TB) 562.23 1,405 1,405 562.24 FPHS Disease Investigation - Hepatitis C 562.25 FPHS Disease Investigation - Syphilis, Gonorrhea and HIV 13,835 562.26 FPHS Disease Investigation - STD (other) 8,270 5,564 562.27 FPHS Disease Investigation - VPD 562.28 FPHS Disease Investigation - Enteric 562.29 FPHS Disease Investigation - General CD 187,190 1,654,494 16,746 1,858,518 562.30 Needle Exchange 562.40 FPHS EPH Data & Planning 562.41 FPHS Food 439,309 767 16,292 456,368 562.42 FPHS Recreational Water 14,818 14,818 562.43 FPHS Drinking Water Quality 201,832 7,353 209,185 562.44 FPHS On-Site Wastewater 424,569 424,569 45,084 562.45 FPHS Solid and Hazardous Waste 54,882 99,966 7,524 562.46 FPHS Schools 6,878 14,402 562.47 FPHS Temporary Worker Housing 562.48 FPHS Transient Accommodations 11,519 11,519 562.49 FPHS Smoking in Public Places 562.50 FPHS Other EPH Outbreak Investigations not captured 562.51 FPHS Zoonoitcs (includes vectors) 4,977 4,977 562.52 FPHS Radiation 562.53 FPHS Land Use Planning 562.54 Indoor Air (including asthma prevention) 562.55 Outdoor Air Hazardous Chemicals and Other Substances and Sites 562.56 348 348 562.57 Lead 734 661 395 1,790 562.58 36,302 Enviornmental Health Other 31,172 67,474 562.60 FPHS MCH Data & Planning Population-based maternal, child, adolescent and family health 20,185 103,743 2,075 126,003 562.61 562.62 Women, Infant & Children (WIC) 562.63 MCH Home Visiting 562.70 FPHS Chronic Disease, Injury & Violence Prevention Data & Planning **Public Health Sub-Total** 1,268,009 8,014 15,882 337,071 81,386 1,854,349 35,113 7,047 3,606,870 562

# Expenditures by Expenditure Code and Revenue Source 2020 COWLITZ

OFM April 2020 Population Estimate 110,730

FTE Cou	nt	26.8							Basi	is of Accounting:	Accrual
		Lo	cal		State			Fed	eral	Other	
Exp. Code	Expenditure Code Title	Local Government Contributions	Licenses, Permits & Fees	State from DOH	Foundational Public Health Services	County Public Health Assistance	State from Other	Federal through DOH	Federal from Other	Misc/Fund Balance/ Other	Total Expenditures
562.71	Chronic Disease Prevention										
562.72	Tobacco and Vapor Prevention and Education					7,101	4,051				11,152
562.73	Marijuana Prevention					77					77
562.74	Violence & Injury Prevention										
562.75	Suicide Prevention and Outreach										
562.76	Substance Use Disorder Prevention and Outreach	n									
562.80	FPHS Access/Linkage with medical, Oral and Bo	ehavioral Health (	Care Services Data	a & Planning							
562.81	Children with Special Health Care Needs (CSHC	CN)									
562.82	Oral Health										
562.83	Clinical Services - Immunizations										
562.84	Clinical Services - Communicable Disease										
562.85	Clical Services - Chronic Disease										
562.86	Clinical Services - Family Planning - NonTitle X										
562.87	Clinical Services - Family Planning - Title X										
562.88	Clinical Services - Other										
562.90	FPHS Vital Records		45,957			27,622				160	73,739
562.91	FPHS Laboratory - Centeralized										
562.92	FPHS Laboratory										
562.93	Lab - Other/Non-FPHS										
562.94	Pharmacy (for expenditures not already captured										
	Total		1,313,966	8,014	15,882	371,871	85,437	1,854,349	35,113	7,207	3,691,838

EXPENDITURE SU	JMMARY			
	Amount	Percentage		
Local				
Local Government Contributions				
Licenses, Permits & Fees	1,313,966	35.6%		
Local Funded Expenditures	1,313,966	35.6%		
State				
State from DOH	8,014	0.2%		
Foundational Public Health Services	15,882	0.4%		
County Public Health Assistance	371,871	10.1%		
State from Other	85,437	2.3%		
State Funded Expenditures	481,203	13.0%		
Federal				
Federal through DOH	1,854,349	50.2%		
Federal from Other	35,113	1.0%		
Federal Funded Expenditures	1,889,462	51.2%		
Misc/Fund Balance/Other				
Other Funded Expenditures	7,207	0.2%		
Total	3,691,838	100.0%		



# Expenditures by Expenditure Code and Revenue Source 2020 GARFIELD

**OFM April 2020 Population Estimate** 

2,286

FTE Count 3.4 Basis of Accounting: Cash

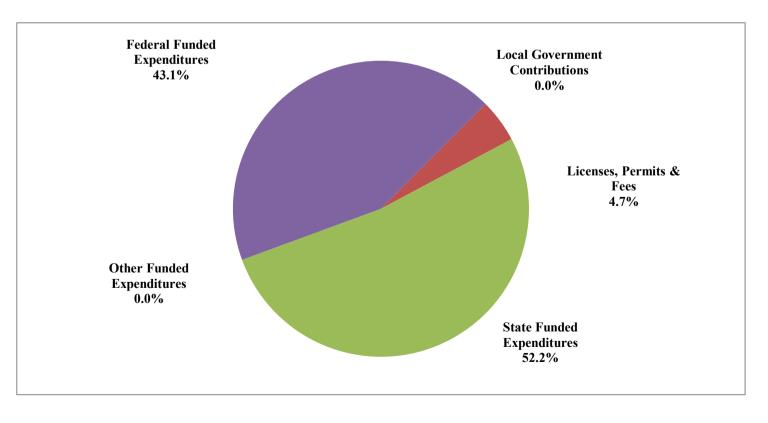
FTE Cou	iit	3.4 Basis of Accounting:								Cash	
		Lo	Local State Federal			leral	Other				
		Local			Foundational	County Public					
Exp.		Government	Licenses,		Public Health	Health		Federal through		Misc/Fund	Total
Code	Expenditure Code Title	Contributions	Permits & Fees	State from DOH	Services	Assistance	State from Other	DOH	Other	Balance/ Other	Expenditures
562.10	FPHS Epidemiology & Surveillance					83					83
562.11	FPHS Community Health Assessment				181						181
562.12	FPHS Emergency Prepardness and Response			47,281			82,443	93,642			223,366
562.13	FPHS Communication				746						746
562.14	FPHS Policy Development and Support					1,468			1,835		3,303
562.15	FPHS Community Partnership Development				12,609			9,307			21,916
562.16	FPHS Business Competencies				49,573	16,404	2,947	12,562	12,671		94,157
562.17	FPHS Technology										
562.20	FPHS CD Data & Planning				2,067						2,067
562.21	FPHS Promote Immunizations							2,217			2,217
562.22	Immunizations - Vaccine for Children (VFC)					42					42
562.23	FPHS Disease Investigation - Tuberculosis (TB)										
562.24	FPHS Disease Investigation - Hepatitis C				13						13
	FPHS Disease Investigation - Syphilis, Gonorrhe	a and HIV			38						38
562.26	FPHS Disease Investigation - STD (other)				51						51
	FPHS Disease Investigation - VPD										
562.28	FPHS Disease Investigation - Enteric				37						37
	FPHS Disease Investigation - General CD				74						74
	Needle Exchange										
	FPHS EPH Data & Planning				733						733
	FPHS Food		2,190		,,,,						2,190
	FPHS Recreational Water		2,150								2,190
562.43	FPHS Drinking Water Quality				77						77
	FPHS On-Site Wastewater		3,699								3,699
	FPHS Solid and Hazardous Waste		3,077		219		956				1,175
	FPHS Schools				1,179		750				1,179
	FPHS Temporary Worker Housing				1,177						1,179
	FPHS Transient Accommodations										
	FPHS Smoking in Public Places										
	FPHS Other EPH Outbreak Investigations not ca	nturad			574						574
	FPHS Zoonoites (includes vectors)	piured			63						63
	FPHS Radiation				03						03
	FPHS Land Use Planning										
	Indoor Air (including asthma prevention) Outdoor Air										
	Hazardous Chemicals and Other Substances and	Sitos									
	Lead	BILES				119					119
	Enviornmental Health Other					18		5.052			18
	FPHS MCH Data & Planning	formily 1, 141						5,953			5,953
	Population-based maternal, child, adolescent and	ramily nealth						236			236
	Women, Infant & Children (WIC)							16,466			16,466
	MCH Home Visiting	ntion D-t- 0 Di	i								
	FPHS Chronic Disease, Injury & Violence Preve	nuon Data & Plar			(0.22)	40.42=	95245	140.000	4.4 70 5		222 122
562	Public Health Sub-Total		5,889	0	68,234	18,135	86,346	140,382	14,506		333,493

# Expenditures by Expenditure Code and Revenue Source 2020 GARFIELD

OFM April 2020 Population Estimate 2,286
ETF Count 3.4

FTE Cou	nt	3.4							Basi	is of Accounting:	Cash
		Lo	cal		St	ate		Fed	eral	Other	
Exp. Code	Expenditure Code Title	Local Government Contributions	Licenses, Permits & Fees	State from DOH	Foundational Public Health Services	County Public Health Assistance	State from Other	Federal through DOH	Federal from Other	Misc/Fund Balance/ Other	Total Expenditures
562.71	Chronic Disease Prevention					4,151					4,151
562.72	Tobacco and Vapor Prevention and Education						2,872				2,872
562.73	Marijuana Prevention						6,001				6,001
562.74	Violence & Injury Prevention					991					991
562.75	Suicide Prevention and Outreach					724					724
562.76	Substance Use Disorder Prevention and Outreach	1				1,867					1,867
562.80	FPHS Access/Linkage with medical, Oral and Bo	ehavioral Health (	Care Services Data	a & Planning	38						38
562.81	Children with Special Health Care Needs (CSHC	CN)						1,652			1,652
562.82	Oral Health						561		561		1,122
562.83	Clinical Services - Immunizations					68					68
562.84	Clinical Services - Communicable Disease										
562.85	Clical Services - Chronic Disease								186		186
562.86	Clinical Services - Family Planning - NonTitle X										
562.87	Clinical Services - Family Planning - Title X										
562.88	Clinical Services - Other		7,823								7,823
562.90	FPHS Vital Records		3,444		432						3,876
562.91	FPHS Laboratory - Centeralized										
562.92	FPHS Laboratory										
562.93	Lab - Other/Non-FPHS										
562.94	Pharmacy (for expenditures not already captured										
	Total		17,156	0	68,704	25,936	95,781	142,035	15,253		364,865

EXPENDITURE SUMMARY								
	Amount	Percentage						
Local								
Local Government Contributions								
Licenses, Permits & Fees	17,156	4.7%						
Local Funded Expenditures	17,156	4.7%						
State								
State from DOH	0	0%						
Foundational Public Health Services	68,704	18.8%						
County Public Health Assistance	25,936	7.1%						
State from Other	95,781	26.3%						
State Funded Expenditures	190,421	52.2%						
Federal								
Federal through DOH	142,035	38.9%						
Federal from Other	15,253	4.18%						
Federal Funded Expenditures	157,288	43.1%						
Misc/Fund Balance/Other								
Other Funded Expenditures								
Total	364,865	100.0%						



# Expenditures by Expenditure Code and Revenue Source 2020 GRANT

**OFM April 2020 Population Estimate** 

99,123

FTE Cou	nt								Basi	is of Accounting:	Accrual
		Lo	cal		St	ate		Fed	leral	Other	
		Local			Foundational	County Public					
Exp.		Government	Licenses,		Public Health	Health		Federal through		Misc/Fund	Total
	Expenditure Code Title	Contributions	Permits & Fees	State from DOH	Services	Assistance	State from Other	DOH	Other	Balance/ Other	Expenditures
	FPHS Epidemiology & Surveillance				13,232						13,232
562.11	FPHS Community Health Assessment				95	905					1,000
562.12	FPHS Emergency Prepardness and Response					1,257		661,767	30,948		693,972
562.13	FPHS Communication										
562.14	FPHS Policy Development and Support										
562.15	FPHS Community Partnership Development										
562.16	FPHS Business Competencies										
562.17	FPHS Technology	49,020									49,020
562.20	FPHS CD Data & Planning										
562.21	FPHS Promote Immunizations	3,551							5,751		9,302
562.22	Immunizations - Vaccine for Children (VFC)	4,571						4,119			8,690
562.23	FPHS Disease Investigation - Tuberculosis (TB)	26,355	1,514								27,869
562.24	FPHS Disease Investigation - Hepatitis C										
562.25	FPHS Disease Investigation - Syphilis, Gonorrhe	ea and HIV									
562.26	FPHS Disease Investigation - STD (other)				38,390						38,390
562.27	FPHS Disease Investigation - VPD										
562.28	FPHS Disease Investigation - Enteric										
562.29	FPHS Disease Investigation - General CD	4,249			31,906			1,202,819			1,238,974
562.30	Needle Exchange										
562.40	FPHS EPH Data & Planning										
562.41	FPHS Food		191,727								191,727
562.42	FPHS Recreational Water		8,919								8,919
562.43	FPHS Drinking Water Quality		30,947	4,006							34,953
562.44	FPHS On-Site Wastewater		232,244								232,244
562.45	FPHS Solid and Hazardous Waste		8,500			12,281					20,781
562.46	FPHS Schools		3,709			2,124					5,833
562.47	FPHS Temporary Worker Housing										
562.48	FPHS Transient Accommodations										
562.49	FPHS Smoking in Public Places										
562.50	FPHS Other EPH Outbreak Investigations not ca	ptured			137						137
562.51	FPHS Zoonoitcs (includes vectors)				1,907						1,907
562.52	FPHS Radiation										
562.53	FPHS Land Use Planning		256,223		16,775	5,416					278,414
	Indoor Air (including asthma prevention)										
	Outdoor Air										
562.56	Hazardous Chemicals and Other Substances and	Sites									
562.57	Lead				496						496
	Enviornmental Health Other					9,580					9,580
	FPHS MCH Data & Planning										
	Population-based maternal, child, adolescent and	I family health						54,290			54,290
	Women, Infant & Children (WIC)										
	MCH Home Visiting										
	FPHS Chronic Disease, Injury & Violence Preve	ention Data & Plan	nning								
562	Public Health Sub-Total	87,746	733,783	4,006	102,938	31,563		1,922,995	36,699		2,919,730

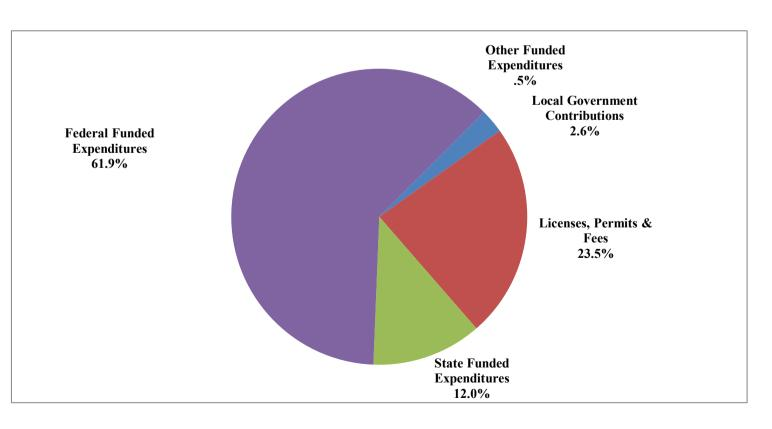
## Expenditures by Expenditure Code and Revenue Source 2020 GRANT

**OFM April 2020 Population Estimate** 

99,123

FTE Cou	nt								Basi	is of Accounting:	Accrual
		Lo	ocal		St	ate		Fed	leral	Other	
Exp. Code	Expenditure Code Title	Local Government Contributions	Licenses, Permits & Fees	State from DOH	Foundational Public Health Services	County Public Health Assistance	State from Other	Federal through DOH	Federal from Other	Misc/Fund Balance/ Other	Total Expenditures
562.71	Chronic Disease Prevention				7,156	70			36,115		43,341
562.72	Tobacco and Vapor Prevention and Education			16,838	1,653			16,461			34,952
562.73	Marijuana Prevention			211,886		1,084					212,970
562.74	Violence & Injury Prevention										
562.75	Suicide Prevention and Outreach										
562.76	Substance Use Disorder Prevention and Outread	h			2,149						2,149
562.80	FPHS Access/Linkage with medical, Oral and Bo	ehavioral Health (	Care Services Data	a & Planning	9,959	7,180					17,139
562.81	Children with Special Health Care Needs (CSHO	CN)	1,585					31,709			33,294
562.82	Oral Health							7,036			7,036
562.83	Clinical Services - Immunizations										
562.84	Clinical Services - Communicable Disease										
562.85	Clical Services - Chronic Disease										
562.86	Clinical Services - Family Planning - NonTitle X										
562.87	Clinical Services - Family Planning - Title X										
562.88	Clinical Services - Other										
562.90	FPHS Vital Records		42,164			2,481					44,645
562.91	FPHS Laboratory - Centeralized										
562.92	FPHS Laboratory										
562.93	Lab - Other/Non-FPHS										
562.94	Pharmacy (for expenditures not already captured										
	Total	87,746	777,532	232,730	123,855	42,378		1,978,201	72,814		3,315,256

EXPENDITURE SUMMARY									
	Amount	Percentage							
Local									
Local Government Contributions	87,746	2.6%							
Licenses, Permits & Fees	777,532	23.5%							
Local Funded Expenditures	865,278	26.1%							
State									
State from DOH	232,730	7.0%							
Foundational Public Health Services	123,855	3.74%							
County Public Health Assistance	42,378	1.28%							
State from Other									
State Funded Expenditures	398,963	12.0%							
Federal									
Federal through DOH	1,978,201	59.7%							
Federal from Other	72,814	2.2%							
Federal Funded Expenditures	2,051,015	61.9%							
Misc/Fund Balance/Other									
Other Funded Expenditures									
Total	3,315,256	100.0%							



### Expenditures by Expenditure Code and Revenue Source 2020 GRAYS HARBOR

**OFM April 2020 Population Estimate** 

75,636

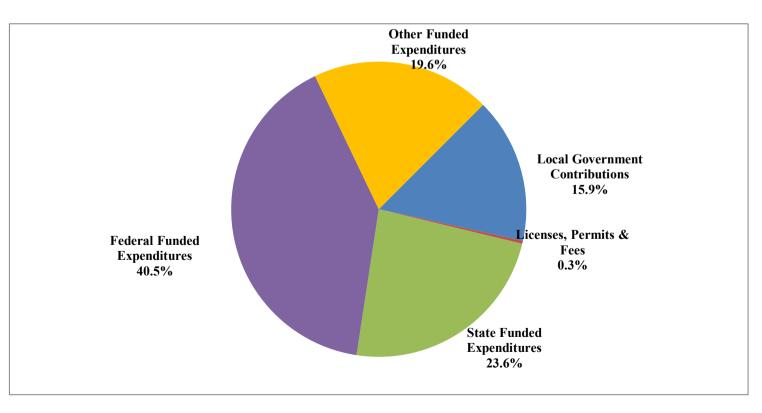
41.5 **FTE Count Basis of Accounting:** Accrual Other Local State Federal Local Foundational County Public Government Federal through Exp. Licenses, Public Health Federal from Misc/Fund Total Health Contributions Permits & Fees State from DOH Services State from Other DOH Other Balance/ Other Expenditures Code Expenditure Code Title Assistance 562.10 FPHS Epidemiology & Surveillance 220,062 52,102 361 50,000 322,525 562.11 FPHS Community Health Assessment 562.12 180,712 23,602 88,358 119,129 128,919 1,031,280 200,000 1,772,000 FPHS Emergency Prepardness and Response 562.13 FPHS Communication 258,229 562.14 FPHS Policy Development and Support 37 90,277 859,026 1,207,569 562.15 FPHS Community Partnership Development 562.16 FPHS Business Competencies 562.17 FPHS Technology 562.20 FPHS CD Data & Planning 562.21 FPHS Promote Immunizations 562.22 Immunizations - Vaccine for Children (VFC) 562.23 1,363 1,363 FPHS Disease Investigation - Tuberculosis (TB) 562.24 FPHS Disease Investigation - Hepatitis C 562.25 FPHS Disease Investigation - Syphilis, Gonorrhe 15,337 7,725 4,958 28,020 562.26 FPHS Disease Investigation - STD (other) 562.27 FPHS Disease Investigation - VPD 562.28 FPHS Disease Investigation - Enteric 562.29 FPHS Disease Investigation - General CD 562.30 Needle Exchange 562.40 FPHS EPH Data & Planning 562.41 FPHS Food 562.42 FPHS Recreational Water 562.43 FPHS Drinking Water Quality 562.44 FPHS On-Site Wastewater 562.45 FPHS Solid and Hazardous Waste 562.46 FPHS Schools 562.47 FPHS Temporary Worker Housing 28,368 200,082 307,105 562.48 FPHS Transient Accommodations 78,655 562.49 FPHS Smoking in Public Places 562.50 FPHS Other EPH Outbreak Investigations not captured 562.51 FPHS Zoonoitcs (includes vectors) 562.52 **FPHS Radiation** 562.53 FPHS Land Use Planning 562.54 Indoor Air (including asthma prevention) 562.55 Outdoor Air Hazardous Chemicals and Other Substances and Sites 562.56 562.57 Lead 562.58 10,100 77,204 12,000 99,304 Enviornmental Health Other 562.60 FPHS MCH Data & Planning Population-based maternal, child, adolescent and family health 562.61 562.62 Women, Infant & Children (WIC) 59,031 233 239,581 298,845 562.63 MCH Home Visiting 562.70 FPHS Chronic Disease, Injury & Violence Prev 11,985 11,985 562 **Public Health Sub-Total** 516,895 241,509 183,593 335,666 171,231 380,500 1,110,296 1,109,026 4,048,716

# Expenditures by Expenditure Code and Revenue Source 2020 GRAYS HARBOR

OFM April 2020 Population Estimate 75,636
ETE Count 41.5

FTE Cou	nt	41.5							Basi	s of Accounting:	Accrual
		Lo	cal		St	ate		Fed	eral	Other	
Exp. Code	Expenditure Code Title	Local Government Contributions	Licenses, Permits & Fees	State from DOH	Foundational Public Health Services	County Public Health Assistance	State from Other	Federal through DOH	Federal from Other	Misc/Fund Balance/ Other	Total Expenditures
562.71	Chronic Disease Prevention						5,271	113,450			118,721
562.72	Tobacco and Vapor Prevention and Education										
562.73	Marijuana Prevention	959					7,572		10,010		18,541
562.74	Violence & Injury Prevention	18,503						64,398			82,901
562.75	Suicide Prevention and Outreach	1,975									1,975
562.76	Substance Use Disorder Prevention and Outreac	8,319						230,973			239,292
562.80	FPHS Access/Linkage with medical, Oral and Bo	3,384					12,994				16,378
562.81	Children with Special Health Care Needs (CSHO	1,756						13,269			15,025
562.82	Oral Health						12,310		12,310		24,620
562.83	Clinical Services - Immunizations	4,869	450					3,187			8,506
562.84	Clinical Services - Communicable Disease	21,715									21,715
562.85	Clical Services - Chronic Disease										
562.86	Clinical Services - Family Planning - NonTitle X	236,995		137,025				57,548		233	431,801
562.87	Clinical Services - Family Planning - Title X							92,176			92,176
562.88	Clinical Services - Other	69,045					236,315	211,529		4,755	521,644
562.90	FPHS Vital Records	20,539	18,653								39,192
562.91	FPHS Laboratory - Centeralized										
562.92	FPHS Laboratory										
562.93	Lab - Other/Non-FPHS										
562.94	Pharmacy (for expenditures not already captured	in a program cod	e e.g. TB, Opioid	Use Disorder, etc	e.)						
	Total	904,954	19,103	378,534	183,593	335,666	445,693	1,167,030	1,132,616	1,114,014	5,681,203

EXPENDITURE SU	JMMARY	
	Amount	Percentage
Local		
Local Government Contributions	904,954	15.9%
Licenses, Permits & Fees	19,103	0.3%
Local Funded Expenditures	924,057	16.3%
State		
State from DOH	378,534	6.7%
Foundational Public Health Services	183,593	3.2%
County Public Health Assistance	335,666	5.9%
State from Other	445,693	7.8%
State Funded Expenditures	1,343,486	23.6%
Federal		
Federal through DOH	1,167,030	20.5%
Federal from Other	1,132,616	19.9%
Federal Funded Expenditures	2,299,646	40.5%
Misc/Fund Balance/Other		
Other Funded Expenditures	1,114,014	19.6%
Total	5,681,203	100.0%



### Expenditures by Expenditure Code and Revenue Source 2020 ISLAND

**OFM April 2020 Population Estimate** 

86,857

**FTE Count** 47.0 **Basis of Accounting:** Accrual Local Federal Other State County Public Local Foundational Public Health Federal through Federal from Misc/Fund Exp. Government Licenses, Health Total Permits & Fees State from DOH State from Other DOH Other Balance/ Other Expenditures Code Contributions Services Assistance Expenditure Code Title 562.10 FPHS Epidemiology & Surveillance 43,709 43,709 49,829 2,370 52,199 562.11 FPHS Community Health Assessment 562.12 FPHS Emergency Prepardness and Response 25,079 25,079 562.13 FPHS Communication 562.14 25,952 25,952 FPHS Policy Development and Support 562.15 FPHS Community Partnership Development 562.16 FPHS Business Competencies 562.17 FPHS Technology 562.20 FPHS CD Data & Planning 562.21 FPHS Promote Immunizations 562.22 5,599 5,599 Immunizations - Vaccine for Children (VFC) 562.23 4,468 4,468 FPHS Disease Investigation - Tuberculosis (TB) 562.24 FPHS Disease Investigation - Hepatitis C 562.25 FPHS Disease Investigation - Syphilis, Gonorrhea and HIV 562.26 FPHS Disease Investigation - STD (other) 15,184 15,184 562.27 FPHS Disease Investigation - VPD 562.28 FPHS Disease Investigation - Enteric 562.29 FPHS Disease Investigation - General CD 69,242 69,242 562.30 25,209 25,209 Needle Exchange 562.40 FPHS EPH Data & Planning FPHS Food 143,327 143,327 562.41 2,662 39,121 562.42 FPHS Recreational Water 41,783 562.43 32,000 143,327 FPHS Drinking Water Quality 111,327 493,672 562.44 FPHS On-Site Wastewater 493,672 562.45 FPHS Solid and Hazardous Waste 9,454 85,620 95,074 562.46 FPHS Schools 562.47 FPHS Temporary Worker Housing 562.48 FPHS Transient Accommodations 562.49 FPHS Smoking in Public Places 562.50 FPHS Other EPH Outbreak Investigations not captured 562.51 FPHS Zoonoitcs (includes vectors) 562.52 **FPHS Radiation** 562.53 26,336 26,336 FPHS Land Use Planning 562.54 Indoor Air (including asthma prevention) 562.55 37,895 37,895 Outdoor Air 562.56 Hazardous Chemicals and Other Substances and Sites 562.57 Lead 85,054 85,054 562.58 Enviornmental Health Other 163,987 37,887 309,781 511,655 562.59 Other Envrionmental Health- Noxious WC 46,060 562.59 Other Envrionmental Health- Liquid Waste Living Environment 37,674 17,037 562.60 FPHS MCH Data & Planning Population-based maternal, child, adolescent and family health 562.61 562.62 Women, Infant & Children (WIC) 44,003 222,408 266,451 562.63 MCH Home Visiting FPHS Chronic Disease, Injury & Violence Prevention Data & Planning 562.70 562 **Public Health Sub-Total** 1,054,093 49,037 44,003 177,964 174,034 317,415 395,401 40 2,211,986

## Expenditures by Expenditure Code and Revenue Source 2020 ISLAND

**OFM April 2020 Population Estimate** 

Total

86,857

55,749

1,077,551

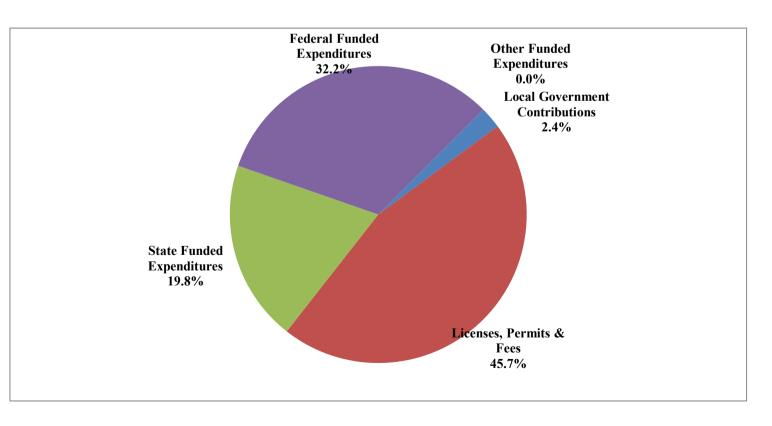
FTE Cou	ınt	47.0							Basi	is of Accounting:	Accrual
		Lo	cal		St	ate		Fed	eral	Other	
Exp.		Local Government	Licenses,		Foundational Public Health	County Public Health		Federal through	Federal from	Misc/Fund	Total
Code	Expenditure Code Title	Contributions	Permits & Fees	State from DOH	Services	Assistance	State from Other	DOH	Other	Balance/ Other	Expenditures
562.71	Chronic Disease Prevention										
562.72	Tobacco and Vapor Prevention and Education										
562.73	Marijuana Prevention								3,237		3,237
562.74	Violence & Injury Prevention										
562.75	Suicide Prevention and Outreach										
562.76	Substance Use Disorder Prevention and Outreach	n									
562.80	FPHS Access/Linkage with medical, Oral and Be	ehavioral Health (	Care Services Data	a & Planning							
562.81	Children with Special Health Care Needs (CSHO	55,749						32,602			88,351
562.82	Oral Health						9,550		9,550		19,100
562.83	Clinical Services - Immunizations										
562.84	Clinical Services - Communicable Disease										
562.85	Clical Services - Chronic Disease					11,007					11,007
562.86	Clinical Services - Family Planning - NonTitle X										
562.87	Clinical Services - Family Planning - Title X										
562.88	Clinical Services - Other										
562.90	FPHS Vital Records		23,458								23,458
562.91	FPHS Laboratory - Centeralized										
562.92	FPHS Laboratory										
562.93	Lab - Other/Non-FPHS										
562.94	Pharmacy (for expenditures not already captured	in a program cod	le e.g. TB, Opioid	Use Disorder, etc	:.)						

44,003

188,971

49,037

EXPENDITURE SU	EXPENDITURE SUMMARY									
	Amount	Percentage								
Local										
Local Government Contributions	55,749	2.4%								
Licenses, Permits & Fees	1,077,551	45.7%								
Local Funded Expenditures	1,133,300	48.1%								
State										
State from DOH	49,037	2.1%								
Foundational Public Health Services	44,003	1.9%								
County Public Health Assistance	188,971	8.0%								
State from Other	183,584	7.8%								
State Funded Expenditures	465,594	19.8%								
Federal										
Federal through DOH	350,017	14.8%								
Federal from Other	408,188	17.3%								
Federal Funded Expenditures	758,205	32.2%								
Misc/Fund Balance/Other										
Other Funded Expenditures	40	0.0%								
Total	2,357,139	100.0%								



183,584

350,017

408,188

40

2,357,139

### Expenditures by Expenditure Code and Revenue Source 2020 JEFFERSON

**OFM April 2020 Population Estimate** 

Public Health Sub-Total

562

32,977

751,558

1,617,190

**FTE Count** 35.4 **Basis of Accounting:** Cash Other Local State Federal Local Foundational County Public Exp. Public Health Federal through Federal from Misc/Fund Total Government Licenses, Health Balance/ Other Contributions Permits & Fees State from DOH State from Other DOH Other Expenditures Code Expenditure Code Title Services Assistance 562.10 FPHS Epidemiology & Surveillance 562.11 FPHS Community Health Assessment 562.12 71,478 57,334 906,937 1,035,749 FPHS Emergency Prepardness and Response 562.13 31,303 42,759 74,062 FPHS Communication 562.14 FPHS Policy Development and Support 18,956 4,852 23,808 562.15 39,890 39,890 FPHS Community Partnership Development 562.16 FPHS Business Competencies 432,063 765,398 7,153 54,796 48,259 86,668 14,792 216,928 1,627,042 562.17 FPHS Technology 11,000 64,787 53,787 562.20 FPHS CD Data & Planning 562.21 FPHS Promote Immunizations 562.22 Immunizations - Vaccine for Children (VFC) 4,421 4,421 562.23 6,217 2,066 302 8,585 FPHS Disease Investigation - Tuberculosis (TB) 562.24 FPHS Disease Investigation - Hepatitis C 562.25 FPHS Disease Investigation - Syphilis, Gonorrhe 5,495 15,778 14,640 2,708 38,621 562.26 FPHS Disease Investigation - STD (other) 9,887 19,616 29,503 562.27 FPHS Disease Investigation - VPD 562.28 FPHS Disease Investigation - Enteric 562.29 FPHS Disease Investigation - General CD 27,243 6,593 30,000 63,836 562.30 Needle Exchange 562.40 FPHS EPH Data & Planning 562.41 FPHS Food 12,000 100,684 30,227 142,911 562.42 FPHS Recreational Water 7,027 6,140 8,122 21,289 562.43 FPHS Drinking Water Quality 6,317 30,415 12,560 49,292 562.44 FPHS On-Site Wastewater 489,769 21,402 24,484 103,291 638,946 34,929 131,754 1,383 562.45 FPHS Solid and Hazardous Waste 14,220 182,286 562.46 FPHS Schools 562.47 FPHS Temporary Worker Housing 562.48 FPHS Transient Accommodations 562.49 FPHS Smoking in Public Places 562.50 FPHS Other EPH Outbreak Investigations not captured 562.51 FPHS Zoonoitcs (includes vectors) 9,925 9,925 562.52 FPHS Radiation 562.53 FPHS Land Use Planning 562.54 Indoor Air (including asthma prevention) 562.55 Outdoor Air Hazardous Chemicals and Other Substances and Sites 562.56 562.57 Lead 562.58 6,041 Enviornmental Health Other 6,041 562.60 FPHS MCH Data & Planning Population-based maternal, child, adolescent and 37,703 69,364 13,333 34,000 154,400 562.61 562.62 Women, Infant & Children (WIC) 13,972 104,514 5,000 35,968 159,454 64,545 562.63 MCH Home Visiting 129,346 316,067 143,906 653,864 562.70 FPHS Chronic Disease, Injury & Violence Prevention Data & Planning

104,147

78,259

549,128

211,686

235,261

1,358,644

5,028,712

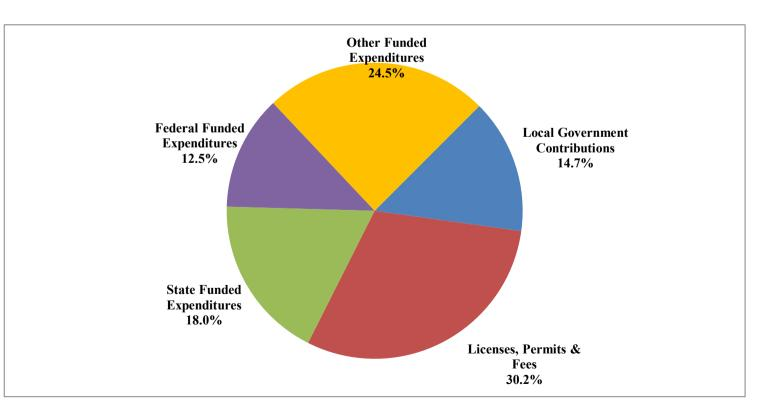
122,838

## Expenditures by Expenditure Code and Revenue Source 2020 JEFFERSON

OFM April 2020 Population Estimate 32,977
ETE Count 35.4

FTE Cou	nt	35.4							Basi	is of Accounting:	Cash
		Lo	cal		St	ate		Fed	leral	Other	
Exp. Code	Expenditure Code Title	Local Government Contributions	Licenses, Permits & Fees	State from DOH	Foundational Public Health Services	County Public Health Assistance	State from Other	Federal through DOH	Federal from Other	Misc/Fund Balance/ Other	Total Expenditures
562.71	Chronic Disease Prevention										
562.72	Tobacco and Vapor Prevention and Education						7,872		7,094	3,351	
562.73	Marijuana Prevention						38,434			14,070	
562.74	Violence & Injury Prevention										
562.75	Suicide Prevention and Outreach										
562.76	Substance Use Disorder Prevention and Outreac	27,649					8,355		234,450	3,378	
562.80	FPHS Access/Linkage with medical, Oral and Be	chavioral Health C	Care Services Data	a & Planning							
562.81	Children with Special Health Care Needs (CSHC	CN)						26,837		6,353	
562.82	Oral Health										
562.83	Clinical Services - Immunizations	15,526	27,173		24,853	28,769				9,344	
562.84	Clinical Services - Communicable Disease										
562.85	Clical Services - Chronic Disease	2,480							1,365		3,845
562.86	Clinical Services - Family Planning - NonTitle X	76,614	142,972	99,583		9,000			27,856	53,230	409,255
562.87	Clinical Services - Family Planning - Title X										
562.88	Clinical Services - Other										
562.90	FPHS Vital Records		10,057							10,193	20,250
562.91	FPHS Laboratory - Centeralized										
562.92	FPHS Laboratory										
562.93	Lab - Other/Non-FPHS										
562.94	Pharmacy (for expenditures not already captured	in a program cod	e e.g. TB, Opioid	Use Disorder, etc	·.)						
	Total	873,827	1,797,392	222,421	129,000	116,028	603,789	238,523	506,026	1,458,563	5,945,569

EXPENDITURE SUMMARY								
	Amount	Percentage						
Local								
Local Government Contributions	873,827	14.7%						
Licenses, Permits & Fees	1,797,392	30.2%						
Local Funded Expenditures	2,671,219	44.9%						
State								
State from DOH	222,421	3.7%						
Foundational Public Health Services	129,000	2.2%						
County Public Health Assistance	116,028	2.0%						
State from Other	603,789	10.2%						
State Funded Expenditures	1,071,238	18.0%						
Federal								
Federal through DOH	238,523	4.0%						
Federal from Other	506,026	8.5%						
Federal Funded Expenditures	744,549	12.5%						
Misc/Fund Balance/Other								
Other Funded Expenditures	1,458,563	24.5%						
Total	5,945,569	100.0%						



### Expenditures by Expenditure Code and Revenue Source 2020 KITSAP

**OFM April 2020 Population Estimate** 

275,611

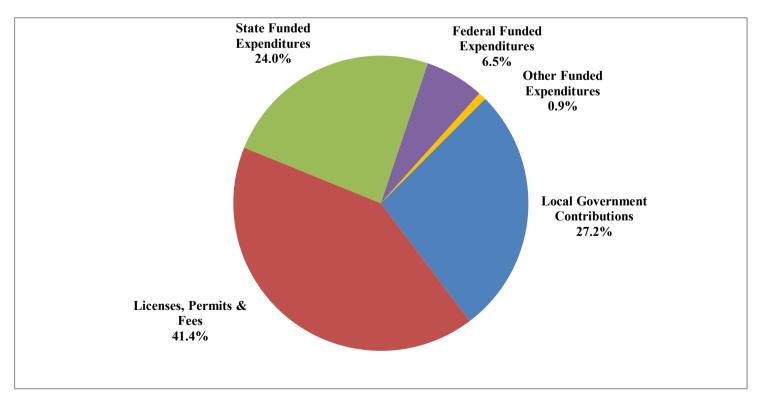
95.2 **FTE Count Basis of Accounting:** Cash Local Other State Federal Local Foundational County Public Government Exp. Licenses, Public Health Federal through Federal from Misc/Fund Total Health Balance/ Other Contributions Permits & Fees State from DOH Assistance State from Other DOH Other Expenditures Code Expenditure Code Title Services 562.10 FPHS Epidemiology & Surveillance 29,792 147,629 19,313 196,734 562.11 FPHS Community Health Assessment 562.12 468,719 309,737 303,858 199,474 850,780 2,132,568 FPHS Emergency Prepardness and Response 562.13 FPHS Communication 562.14 FPHS Policy Development and Support 562.15 FPHS Community Partnership Development 562.16 FPHS Business Competencies 135,866 88,078 62,202 80,969 367,115 562.17 FPHS Technology 48,789 124,049 75,260 562.20 FPHS CD Data & Planning 562.21 FPHS Promote Immunizations 562.22 Immunizations - Vaccine for Children (VFC) 562.23 140,205 6,228 (121,437 24,996 FPHS Disease Investigation - Tuberculosis (TB) 562.24 FPHS Disease Investigation - Hepatitis C 562.25 FPHS Disease Investigation - Syphilis, Gonorrhea and HIV 562.26 FPHS Disease Investigation - STD (other) 562.27 FPHS Disease Investigation - VPD 562.28 FPHS Disease Investigation - Enteric 562.29 FPHS Disease Investigation - General CD 838,785 36,886 244,530 300,971 36,438 842,697 2,300,307 562.30 196,385 Needle Exchange 11,115 85,000 28,064 7,206 50,000 15,000 562.40 FPHS EPH Data & Planning 562.41 FPHS Food 604,220 72,028 6,259 793,615 111,108 562.42 FPHS Recreational Water 1,107,215 175,357 87,601 34,197 3,360 90,127 (287,856 1,210,001 562.43 FPHS Drinking Water Quality 10,000 92,450 20,000 16,225 138,675 562.44 FPHS On-Site Wastewater 2,772,364 (726,829 2,045,535 253,178 562.45 FPHS Solid and Hazardous Waste 901,176 (556,650 597,704 562.46 FPHS Schools 562.47 FPHS Temporary Worker Housing 562.48 FPHS Transient Accommodations 562.49 FPHS Smoking in Public Places 562.50 FPHS Other EPH Outbreak Investigations not captured 562.51 FPHS Zoonoitcs (includes vectors) 562.52 FPHS Radiation 562.53 FPHS Land Use Planning 562.54 Indoor Air (including asthma prevention) 562.55 Outdoor Air Hazardous Chemicals and Other Substances and Sites 562.56 562.57 Lead 562.58 Enviornmental Health Other 562.60 FPHS MCH Data & Planning Population-based maternal, child, adolescent and family health 562.61 562.62 Women, Infant & Children (WIC) 562.63 MCH Home Visiting 333,493 47,590 113,770 194,719 119,075 22,569 831,216 562.70 FPHS Chronic Disease, Injury & Violence Prevention Data & Planning Public Health Sub-Total 3,261,558 4,868,900 445,402 244,530 954,013 498,319 408,347 173,588 104,243 10,958,900 562

## Expenditures by Expenditure Code and Revenue Source 2020 KITSAP

OFM April 2020 Population Estimate 275,611

FTE Cou	nt	95.2							Bas	is of Accounting:	Cash
		Lo	cal		St	ate		Fed	Other		
Exp. Code	Expenditure Code Title	Local Government Contributions	Licenses, Permits & Fees	State from DOH	Foundational Public Health Services	County Public Health Assistance	State from Other	Federal through DOH	Federal from Other	Misc/Fund Balance/ Other	Total Expenditures
562.71	Chronic Disease Prevention	14,312				9,278		139,019			162,609
562.72	Tobacco and Vapor Prevention and Education	7,891		66,102		5,116		10,547			
562.73	Marijuana Prevention	25,156		244,346		16,308					
562.74	Violence & Injury Prevention										
562.75	Suicide Prevention and Outreach										
562.76	Substance Use Disorder Prevention and Outreach	n									
562.80	FPHS Access/Linkage with medical, Oral and Bo	ehavioral Health (	Care Services Data	a & Planning							
562.81	Children with Special Health Care Needs (CSHC	CN)									
562.82	Oral Health										
562.83	Clinical Services - Immunizations										
562.84	Clinical Services - Communicable Disease										
562.85	Clical Services - Chronic Disease										
562.86	Clinical Services - Family Planning - NonTitle X										
562.87	Clinical Services - Family Planning - Title X										
562.88	Clinical Services - Other	718	62,420	440,809		465		62,955			567,367
562.90	FPHS Vital Records	18,965	137,691			12,294					168,950
562.91	FPHS Laboratory - Centeralized										
562.92	FPHS Laboratory										
562.93	Lab - Other/Non-FPHS										
562.94	Pharmacy (for expenditures not already captured	in a program cod	e e.g. TB, Opioid	Use Disorder, etc	:.)						
	Total	3,328,600	5,069,011	1,196,659	244,530	997,474	498,319	620,867	173,588	104,243	12,233,291

EXPENDITURE S	UMMARY	
	Amount	Percentage
Local		
Local Government Contributions	3,328,600	27.2%
Licenses, Permits & Fees	5,069,011	41.4%
Local Funded Expenditures	8,397,611	68.6%
State		
State from DOH	1,196,659	9.8%
Foundational Public Health Services	244,530	2.0%
County Public Health Assistance	997,474	8.2%
State from Other	498,319	4.1%
State Funded Expenditures	2,936,982	24.0%
Federal		
Federal through DOH	620,867	5.1%
Federal from Other	173,588	1.4%
Federal Funded Expenditures	794,455	6.5%
Misc/Fund Balance/Other		
Other Funded Expenditures	104,243	0.9%
Total	12,233,291	100.0%



#### Expenditures by Expenditure Code and Revenue Source 2020 KITTITAS

**OFM April 2020 Population Estimate** 

46,468

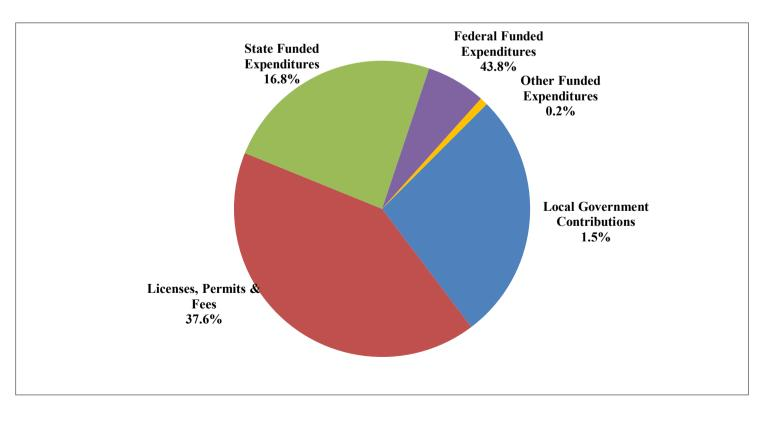
**FTE Count** 20.6 **Basis of Accounting:** Accrual Local Other State Federal Local Foundational County Public Government Exp. Public Health Federal through Federal from Misc/Fund Total Licenses, Health Contributions Permits & Fees State from DOH Services State from Other DOH Other Balance/ Other Expenditures Code Expenditure Code Title Assistance 562.10 FPHS Epidemiology & Surveillance 562.11 FPHS Community Health Assessment 562.12 69 46,001 46,070 FPHS Emergency Prepardness and Response 562.13 857 857 FPHS Communication 102,990 562.14 FPHS Policy Development and Support 5,292 108,290 562.15 40,183 40,183 FPHS Community Partnership Development 562.16 FPHS Business Competencies 562.17 FPHS Technology 562.20 FPHS CD Data & Planning 562.21 1,527 1,527 FPHS Promote Immunizations 562.22 Immunizations - Vaccine for Children (VFC) FPHS Disease Investigation - Tuberculosis (TB) 562.23 608 608 562.24 FPHS Disease Investigation - Hepatitis C 14,040 14,040 562.25 FPHS Disease Investigation - Syphilis, Gonorrhea and HIV 562.26 FPHS Disease Investigation - STD (other) 562.27 FPHS Disease Investigation - VPD 562.28 FPHS Disease Investigation - Enteric 562.29 FPHS Disease Investigation - General CD 7,218 71,478 78,522 157,218 562.30 Needle Exchange 562.40 FPHS EPH Data & Planning 562.41 FPHS Food 213,754 35 213,789 562.42 FPHS Recreational Water 32,504 32,504 562.43 FPHS Drinking Water Quality 264,577 162 264,739 562.44 FPHS On-Site Wastewater 455,778 455,813 651 30,618 562.45 FPHS Solid and Hazardous Waste 18,210 49,478 562.46 FPHS Schools 18,090 18,090 562.47 FPHS Temporary Worker Housing 562.48 FPHS Transient Accommodations 17,613 17,613 562.49 FPHS Smoking in Public Places 562.50 FPHS Other EPH Outbreak Investigations not captured 562.51 1,334 FPHS Zoonoitcs (includes vectors) 350 1,684 562.52 **FPHS Radiation** 562.53 FPHS Land Use Planning 562.54 Indoor Air (including asthma prevention) 562.55 Outdoor Air Hazardous Chemicals and Other Substances and Sites 562.56 562.57 Lead 562.58 Enviornmental Health Other 562.60 FPHS MCH Data & Planning Population-based maternal, child, adolescent and family health 26,009 26,009 562.61 562.62 Women, Infant & Children (WIC) 562.63 MCH Home Visiting 1,000 562.70 FPHS Chronic Disease, Injury & Violence Prev 1,255 67,001 69,256 562 **Public Health Sub-Total** 1,000 1,021,142 168,603 102,446 217,533 1,527 5,524 1,517,775

#### Expenditures by Expenditure Code and Revenue Source 2020 KITTITAS

OFM April 2020 Population Estimate 46,468
ETE Count 20.6

FTE Cou	nt	20.6							Basi	is of Accounting:	Accrual
		Lo	cal		St	ate		Fed	leral	Other	
Exp. Code	Expenditure Code Title	Local Government Contributions	Licenses, Permits & Fees	State from DOH	Foundational Public Health Services	County Public Health Assistance	State from Other	Federal through DOH	Federal from Other	Misc/Fund Balance/ Other	Total Expenditures
562.71	Chronic Disease Prevention										
562.72	Tobacco and Vapor Prevention and Education					2	6,484				
562.73	Marijuana Prevention					663	7,782				
562.74	Violence & Injury Prevention										
562.75	Suicide Prevention and Outreach										
562.76	Substance Use Disorder Prevention and Outreacl	41,000					13,870		48,534		
562.80	FPHS Access/Linkage with medical, Oral and Be	ehavioral Health C	Care Services Data	a & Planning							
562.81	Children with Special Health Care Needs (CSHC	CN)							13,258		
562.82	Oral Health					81	4,750		4,750		
562.83	Clinical Services - Immunizations					639					
562.84	Clinical Services - Communicable Disease				129,000	23,029			909,400		1,061,429
562.85	Clical Services - Chronic Disease					66					66
562.86	Clinical Services - Family Planning - NonTitle X										
562.87	Clinical Services - Family Planning - Title X										
562.88	Clinical Services - Other		1,161			1,631					2,792
562.90	FPHS Vital Records		15,931								15,931
562.91	FPHS Laboratory - Centeralized										
562.92	FPHS Laboratory										
562.93	Lab - Other/Non-FPHS										
562.94	Pharmacy (for expenditures not already captured					4,266			13,656		17,922
	Total	42,000	1,038,234		129,000	198,979	135,331	217,533	991,125	5,524	2,757,726

EXPENDITURE SI	JMMARY	
	Amount	Percentage
Local		
Local Government Contributions	42,000	1.5%
Licenses, Permits & Fees	1,038,234	37.6%
Local Funded Expenditures	1,080,234	39.2%
State		
State from DOH		
Foundational Public Health Services	129,000	4.7%
County Public Health Assistance	198,979	7.2%
State from Other	135,331	4.9%
State Funded Expenditures	463,310	16.8%
Federal		
Federal through DOH	217,533	7.9%
Federal from Other	991,125	35.9%
Federal Funded Expenditures	1,208,658	43.8%
Misc/Fund Balance/Other		
Other Funded Expenditures	5,524	0.2%
Total	2,757,726	100.0%



# Expenditures by Expenditure Code and Revenue Source 2020 KLICKITAT

**OFM April 2020 Population Estimate** 

FTE Cou	nt								Basis of Accounting:				
		Lo	cal		St	ate		Fed	eral	Other			
		Local			Foundational	County Public					1		
Exp.		Government	Licenses,		Public Health	Health		Federal through	Federal from	Misc/Fund	Total		
Code	Expenditure Code Title	Contributions	Permits & Fees	State from DOH	Services	Assistance	State from Other	DOH	Other	Balance/ Other	Expenditures		
	FPHS Epidemiology & Surveillance												
	FPHS Community Health Assessment												
	FPHS Emergency Prepardness and Response												
	FPHS Communication												
	FPHS Policy Development and Support												
	FPHS Community Partnership Development												
562.16	FPHS Business Competencies												
562.17	FPHS Technology												
562.20	FPHS CD Data & Planning												
562.21	FPHS Promote Immunizations												
562.22	Immunizations - Vaccine for Children (VFC)												
562.23	FPHS Disease Investigation - Tuberculosis (TB)												
562.24	FPHS Disease Investigation - Hepatitis C												
562.25	FPHS Disease Investigation - Syphilis, Gonorrhe	a and HIV											
562.26	FPHS Disease Investigation - STD (other)												
562.27	FPHS Disease Investigation - VPD												
562.28	FPHS Disease Investigation - Enteric										1		
562.29	FPHS Disease Investigation - General CD												
562.30	Needle Exchange												
562.40	FPHS EPH Data & Planning												
562.41	FPHS Food												
562.42	FPHS Recreational Water												
562.43	FPHS Drinking Water Quality												
562.44	FPHS On-Site Wastewater												
562.45	FPHS Solid and Hazardous Waste												
562.46	FPHS Schools												
562.47	FPHS Temporary Worker Housing										1		
562.48	FPHS Transient Accommodations												
562.49	FPHS Smoking in Public Places												
562.50	FPHS Other EPH Outbreak Investigations not ca	ptured											
562.51	FPHS Zoonoitcs (includes vectors)												
562.52	FPHS Radiation												
562.53	FPHS Land Use Planning												
562.54	Indoor Air (including asthma prevention)												
562.55	Outdoor Air												
562.56	Hazardous Chemicals and Other Substances and	Sites											
562.57	Lead												
562.58	Enviornmental Health Other												
562.60	FPHS MCH Data & Planning												
562.61	Population-based maternal, child, adolescent and	family health											
562.62	Women, Infant & Children (WIC)												
562.63	MCH Home Visiting												
	FPHS Chronic Disease, Injury & Violence Preve	ntion Data & Plai	nning										
562.71	Chronic Disease Prevention												

# Expenditures by Expenditure Code and Revenue Source 2020 KLICKITAT

**OFM April 2020 Population Estimate** 

FTE Cou	nt								Basi	is of Accounting:	Cash
		Lo	cal	State Federal						Other	
Exp. Code	Expenditure Code Title	Local Government Contributions	Licenses, Permits & Fees	State from DOH	Foundational Public Health Services	County Public Health Assistance	State from Other	Federal through DOH	Federal from Other	Misc/Fund Balance/ Other	Total Expenditures
562.72	Tobacco and Vapor Prevention and Education										
562.73	Marijuana Prevention										
562.74	Violence & Injury Prevention										
562.75	Suicide Prevention and Outreach										
562.76	Substance Use Disorder Prevention and Outreach	1									
562.80	FPHS Access/Linkage with medical, Oral and Be	ehavioral Health (	Care Services Dat	a & Planning							
562.81	Children with Special Health Care Needs (CSHC	CN)									
562.82	Oral Health										
	Clinical Services - Immunizations										
562.84	Clinical Services - Communicable Disease										
562.85	Clical Services - Chronic Disease										
562.86	Clinical Services - Family Planning - NonTitle X	7									
562.87	Clinical Services - Family Planning - Title X										
562.88	Clinical Services - Other										
562.90	FPHS Vital Records										
562.91	FPHS Laboratory - Centeralized										
562.92	FPHS Laboratory										
562.93	Lab - Other/Non-FPHS										
562.94	Pharmacy (for expenditures not already captured	in a program cod	le e.g. TB, Opioid	Use Disorder, etc	:.)						
	Total						0				

EXPENDITURE SU	JMMARY	
	Amount	Percentage
Local		
Local Government Contributions		#DIV/0!
Licenses, Permits & Fees		#DIV/0!
Local Funded Expenditures		#DIV/0!
State		
State from DOH		#DIV/0!
Foundational Public Health Services		#DIV/0!
County Public Health Assistance		#DIV/0!
State from Other	0	0%
State Funded Expenditures		#DIV/0!
Federal		
Federal through DOH		#DIV/0!
Federal from Other		#DIV/0!
Federal Funded Expenditures		#DIV/0!
Misc/Fund Balance/Other		
Other Funded Expenditures		#DIV/0!
Total		#DIV/0!

State Funded Expenditures 0.0%  Local Government Contributions 0.0%	Other Funded Expenditures 0.0%
	Federal Funded Expenditures
	Licenses, Permits & Fees 0.0%

#### Expenditures by Expenditure Code and Revenue Source 2020 LEWIS

**OFM April 2020 Population Estimate** 

82,149

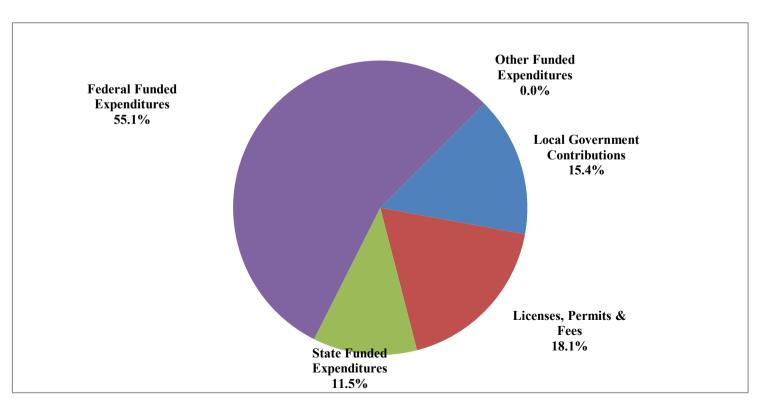
**FTE Count** 32.0 **Basis of Accounting:** Cash Other Local State Federal Local Foundational County Public Government Exp. Public Health Federal through Federal from Misc/Fund Total Licenses, Health Contributions Permits & Fees State from DOH Services State from Other DOH Other Balance/ Other Expenditures Code Expenditure Code Title Assistance 562.10 FPHS Epidemiology & Surveillance 1,679 1,679 14,000 3,656 5,812 562.11 FPHS Community Health Assessment 23,468 562.12 1,614,157 1,614,157 FPHS Emergency Prepardness and Response 562.13 1,303 1,303 FPHS Communication 94,406 392,444 562.14 FPHS Policy Development and Support 13,064 3,976 263,134 17,864 562.15 FPHS Community Partnership Development 562.16 FPHS Business Competencies 107,957 107,957 562.17 FPHS Technology 2,917 2,917 562.20 FPHS CD Data & Planning 562.21 1,024 1,024 FPHS Promote Immunizations 562.22 Immunizations - Vaccine for Children (VFC) 36,485 36,485 FPHS Disease Investigation - Tuberculosis (TB) 562.23 1,773 1,773 562.24 FPHS Disease Investigation - Hepatitis C 26,559 26,559 562.25 FPHS Disease Investigation - Syphilis, Gonorrhea and HIV 562.26 FPHS Disease Investigation - STD (other) 3,695 3,695 562.27 FPHS Disease Investigation - VPD 562.28 FPHS Disease Investigation - Enteric 562.29 FPHS Disease Investigation - General CD 21,395 3,581 24,976 562.30 Needle Exchange 562.40 FPHS EPH Data & Planning 562.41 FPHS Food 51,279 149,852 201,131 562.42 FPHS Recreational Water 562.43 FPHS Drinking Water Quality 27,605 68,010 95,615 562.44 FPHS On-Site Wastewater 211,021 211,021 46,971 562.45 FPHS Solid and Hazardous Waste 121,470 168,441 562.46 FPHS Schools 562.47 FPHS Temporary Worker Housing 562.48 FPHS Transient Accommodations 562.49 FPHS Smoking in Public Places 562.50 FPHS Other EPH Outbreak Investigations not captured 562.51 FPHS Zoonoitcs (includes vectors) 852 852 562.52 **FPHS Radiation** 562.53 FPHS Land Use Planning 562.54 Indoor Air (including asthma prevention) 562.55 Outdoor Air Hazardous Chemicals and Other Substances and Sites 562.56 562.57 Lead 562.58 196,360 6,519 10,000 212,879 Enviornmental Health Other 562.60 FPHS MCH Data & Planning 299,620 Population-based maternal, child, adolescent and 240,668 58,952 562.61 562.62 Women, Infant & Children (WIC) 542,544 542,544 562.63 MCH Home Visiting 562.70 FPHS Chronic Disease, Injury & Violence Prevention Data & Planning **Public Health Sub-Total** 637,994 583,936 10,000 157,479 263,134 46,971 2,253,162 17,864 3,970,540 562

#### Expenditures by Expenditure Code and Revenue Source 2020 LEWIS

OFM April 2020 Population Estimate 82,149

FTE Cou	nt	32.0							Bas	is of Accounting:	Cash
		Lo	cal		St	ate		Fed	eral	Other	
Exp. Code	Expenditure Code Title	Local Government Contributions	Licenses, Permits & Fees	State from DOH	Foundational Public Health Services	County Public Health Assistance	State from Other	Federal through DOH	Federal from Other	Misc/Fund Balance/ Other	Total Expenditures
562.72	Tobacco and Vapor Prevention and Education										
562.73	Marijuana Prevention										
562.74	Violence & Injury Prevention										
562.75	Suicide Prevention and Outreach										
562.76	Substance Use Disorder Prevention and Outreach	1									
562.80	FPHS Access/Linkage with medical, Oral and Be	ehavioral Health (	Care Services Data	a & Planning							
562.81	Children with Special Health Care Needs (CSHC	CN)	1,200					23,021			
562.82	Oral Health										
562.83	Clinical Services - Immunizations		79								
562.84	Clinical Services - Communicable Disease										
562.85	Clical Services - Chronic Disease										
562.86	Clinical Services - Family Planning - NonTitle X										
562.87	Clinical Services - Family Planning - Title X										
562.88	Clinical Services - Other										
562.90	FPHS Vital Records		54,197								54,197
562.91	FPHS Laboratory - Centeralized										
562.92	FPHS Laboratory	2,675	114,391								117,066
562.93	Lab - Other/Non-FPHS										
562.94	Pharmacy (for expenditures not already captured	in a program cod	e e.g. TB, Opioid	Use Disorder, etc	:.)						
500.00	Other Classified Expenditures										
	Total	640,669	753,803	10,000	157,479	263,134	46,971	2,276,183	17,864		4,166,103

EXPENDITURE SU	UMMARY	
Local         640,669           Licenses, Permits & Fees         753,803           Local Funded Expenditures         1,394,472           State         10,000           Foundational Public Health Services         157,479           County Public Health Assistance         263,134           State from Other         46,971           State Funded Expenditures         477,584           Federal         2,276,183           Federal from Other         17,864           Federal Funded Expenditures         2,294,047           Misc/Fund Balance/Other         2,294,047		Percentage
Local		
Local Government Contributions	640,669	15.4%
Licenses, Permits & Fees	753,803	18.1%
Local Funded Expenditures	1,394,472	33.5%
State		
State from DOH	10,000	0.2%
Foundational Public Health Services	157,479	3.8%
County Public Health Assistance	263,134	6.3%
State from Other	46,971	1.1%
State Funded Expenditures	477,584	11.5%
Federal		
Federal through DOH	2,276,183	54.6%
Federal from Other	17,864	0.4%
Federal Funded Expenditures	2,294,047	55.1%
Misc/Fund Balance/Other		
Other Funded Expenditures		
Total	4,166,103	100.0%



# Expenditures by Expenditure Code and Revenue Source 2020 LINCOLN

**OFM April 2020 Population Estimate** 

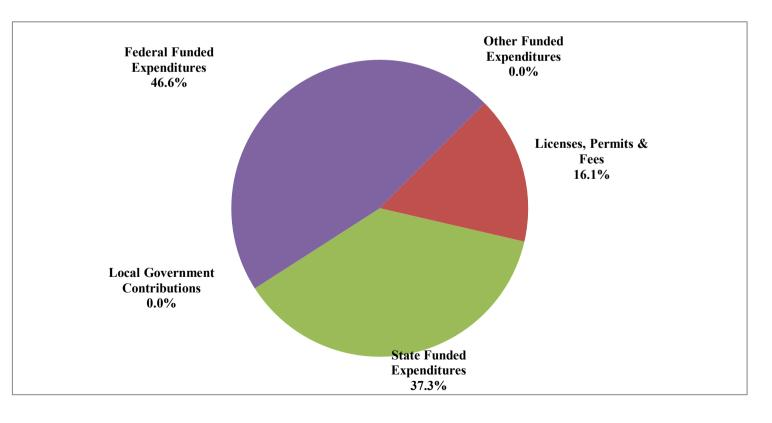
FTE Cou	nnt	6.0							Basi	is of Accounting:	Accrual
		Lo	ocal		St	ate		Fed	leral	Other	
		Local			Foundational	County Public					
Exp.		Government	Licenses,		Public Health	Health		Federal through	Federal from	Misc/Fund	Total
Code	Expenditure Code Title	Contributions	Permits & Fees	State from DOH	Services	Assistance	State from Other	DOH	Other	Balance/ Other	Expenditures
562.10	FPHS Epidemiology & Surveillance										
562.11	FPHS Community Health Assessment				2,148		4,250				6,398
562.12	FPHS Emergency Prepardness and Response			14,883	1,717						16,600
562.13	FPHS Communication										
	FPHS Policy Development and Support										
	FPHS Community Partnership Development									173,500	173,500
	FPHS Business Competencies				4,420						4,420
	FPHS Technology										
562.20	FPHS CD Data & Planning										
562.21	FPHS Promote Immunizations				2,635			4,890			7,525
	Immunizations - Vaccine for Children (VFC)				3,717			1,462			5,179
562.23	FPHS Disease Investigation - Tuberculosis (TB)		280		265						545
562.24	FPHS Disease Investigation - Hepatitis C										
562.25	FPHS Disease Investigation - Syphilis, Gonorrhe	ea and HIV									
562.26	FPHS Disease Investigation - STD (other)										
562.27	FPHS Disease Investigation - VPD										
562.28	FPHS Disease Investigation - Enteric										
562.29	FPHS Disease Investigation - General CD			71,478	30,496		1,750		235,998		339,722
562.30	Needle Exchange										
562.40	FPHS EPH Data & Planning										
562.41	FPHS Food		15,899		8,030				348		24,277
562.42	FPHS Recreational Water		1,600								1,600
562.43	FPHS Drinking Water Quality		1,150	11,200							12,350
562.44	FPHS On-Site Wastewater		58,050		4,250	14,524					76,824
562.45	FPHS Solid and Hazardous Waste		700		1,719		4,664				7,083
562.46	FPHS Schools										
562.47	FPHS Temporary Worker Housing										
562.48	FPHS Transient Accommodations										
562.49	FPHS Smoking in Public Places										
562.50	FPHS Other EPH Outbreak Investigations not ca	ptured									
562.51	FPHS Zoonoitcs (includes vectors)				552						552
	FPHS Radiation										
562.53	FPHS Land Use Planning		4,200		1,550						5,750
562.54	Indoor Air (including asthma prevention)										
562.55	Outdoor Air										
562.56	Hazardous Chemicals and Other Substances and	Sites									
562.57	Lead										
562.58	Enviornmental Health Other										
562.60	FPHS MCH Data & Planning										
562.61	Population-based maternal, child, adolescent and	l family health			4,233			18,954			23,187
562.62	Women, Infant & Children (WIC)				8,010			57,264			65,274
	MCH Home Visiting										
	FPHS Chronic Disease, Injury & Violence Preve	ention Data & Plan									
562	Public Health Sub-Total		81,879	97,561	73,742	14,524	10,664	82,570	236,346	0	597,285

## Expenditures by Expenditure Code and Revenue Source 2020 LINCOLN

OFM April 2020 Population Estimate 11,050

FTE Count 6.0 Basis of Accounting:								Accrual			
		Lo	cal		St	ate		Fed	eral	Other	
Exp. Code	Expenditure Code Title	Local Government Contributions	Licenses, Permits & Fees	State from DOH	Foundational Public Health Services	County Public Health Assistance	State from Other	Federal through DOH	Federal from Other	Misc/Fund Balance/ Other	Total Expenditures
562.72	Tobacco and Vapor Prevention and Education				6,862		13,739				20,601
562.73	Marijuana Prevention				10,294		18,479				
562.74	Violence & Injury Prevention										
562.75	Suicide Prevention and Outreach										
562.76	Substance Use Disorder Prevention and Outreach	1			6,059	302		40,060			
562.80	FPHS Access/Linkage with medical, Oral and Bo	ehavioral Health C	Care Services Data	a & Planning							
562.81	Children with Special Health Care Needs (CSHC	CN)									
562.82	Oral Health										
562.83	Clinical Services - Immunizations										
562.84	Clinical Services - Communicable Disease										
562.85	Clical Services - Chronic Disease										
562.86	Clinical Services - Family Planning - NonTitle X										
562.87	Clinical Services - Family Planning - Title X										
562.88	Clinical Services - Other		12,687		6,582		3,203				22,472
562.90	FPHS Vital Records		4,944		15,724						20,668
562.91	FPHS Laboratory - Centeralized										
562.92	FPHS Laboratory		24,656		9,737						34,393
562.93	Lab - Other/Non-FPHS										
562.94	Pharmacy (for expenditures not already captured										
500.00	Other Classified Expenditures										
	Total		124,166	97,561	129,000	14,826	46,085	122,630	236,346	0	770,614

EXPENDITURE SU	JMMARY	
	Amount	Percentage
Local		
Local Government Contributions		
Licenses, Permits & Fees	124,166	16.1%
Local Funded Expenditures	124,166	16.1%
State		
State from DOH	97,561	12.7%
Foundational Public Health Services	129,000	16.7%
County Public Health Assistance	14,826	1.9%
State from Other	46,085	6.0%
State Funded Expenditures	287,472	37.3%
Federal		
Federal through DOH	122,630	15.9%
Federal from Other	236,346	30.7%
Federal Funded Expenditures	358,976	46.6%
Misc/Fund Balance/Other		
Other Funded Expenditures	0	0.0%
Total	770,614	100.0%



# Expenditures by Expenditure Code and Revenue Source 2020 MASON

**OFM April 2020 Population Estimate** 

FTE Cou	ınt								Basi	is of Accounting:	Cash
		Lo	ocal		St	ate		Fed	eral	Other	
		Local			Foundational	County Public					
Exp.		Government	Licenses,		Public Health	Health		Federal through		Misc/Fund	Total
Code	Expenditure Code Title	Contributions	Permits & Fees	State from DOH	Services	Assistance	State from Other	DOH	Other	Balance/ Other	Expenditures
562.10	FPHS Epidemiology & Surveillance										
562.11	FPHS Community Health Assessment										
562.12	FPHS Emergency Prepardness and Response										
562.13	FPHS Communication										
562.14	FPHS Policy Development and Support										
562.15	FPHS Community Partnership Development										
562.16	FPHS Business Competencies										
	FPHS Technology										
562.20	FPHS CD Data & Planning										
562.21	FPHS Promote Immunizations										
562.22	Immunizations - Vaccine for Children (VFC)										
562.23	FPHS Disease Investigation - Tuberculosis (TB)										
562.24	FPHS Disease Investigation - Hepatitis C										
562.25	FPHS Disease Investigation - Syphilis, Gonorrhe	a and HIV									
562.26	FPHS Disease Investigation - STD (other)										
	FPHS Disease Investigation - VPD										
562.28	FPHS Disease Investigation - Enteric										
562.29	FPHS Disease Investigation - General CD										
562.30	Needle Exchange										
	FPHS EPH Data & Planning										
562.41	FPHS Food										
	FPHS Recreational Water										
562.43	FPHS Drinking Water Quality										
	FPHS On-Site Wastewater										
	FPHS Solid and Hazardous Waste										
	FPHS Schools										
562.47	FPHS Temporary Worker Housing										
562.48	FPHS Transient Accommodations										
562.49	FPHS Smoking in Public Places										
562.50	FPHS Other EPH Outbreak Investigations not ca	ptured									
562.51	FPHS Zoonoites (includes vectors)										
562.52	FPHS Radiation										
562.53	FPHS Land Use Planning										
562.54	Indoor Air (including asthma prevention)										
562.55	Outdoor Air	at.									
562.56	Hazardous Chemicals and Other Substances and	Sites									
562.57	Lead										
562.58	Enviornmental Health Other										
562.60	FPHS MCH Data & Planning	C 11 1 1.1									
	Population-based maternal, child, adolescent and	tamily health									
562.62	Women, Infant & Children (WIC)										
562.63	MCH Home Visiting	ntion D-t- 0 Di	 								
	FPHS Chronic Disease, Injury & Violence Preve	nuon Data & Plai	nning I								
562	Public Health Sub-Total									0	

## Expenditures by Expenditure Code and Revenue Source 2020 MASON

**OFM April 2020 Population Estimate** 

FTE Cou	nt								Bas	is of Accounting:	Cash
		Lo	cal		St	ate		Fed	leral	Other	
Exp. Code	Expenditure Code Title	Local Government Contributions	Licenses, Permits & Fees	State from DOH	Foundational Public Health Services	County Public Health Assistance	State from Other	Federal through DOH	Federal from Other	Misc/Fund Balance/ Other	Total Expenditures
562.72	Tobacco and Vapor Prevention and Education										
562.73	Marijuana Prevention										
562.74	Violence & Injury Prevention										
562.75	Suicide Prevention and Outreach										
562.76	Substance Use Disorder Prevention and Outreach	n									
562.80	FPHS Access/Linkage with medical, Oral and Bo	ehavioral Health (	Care Services Dat	a & Planning							
562.81	Children with Special Health Care Needs (CSHC	CN)									
562.82	Oral Health										
562.83	Clinical Services - Immunizations										
562.84	Clinical Services - Communicable Disease										
562.85	Clical Services - Chronic Disease										
562.86	Clinical Services - Family Planning - NonTitle X										
562.87	Clinical Services - Family Planning - Title X										
562.88	Clinical Services - Other										
562.90	FPHS Vital Records										
562.91	FPHS Laboratory - Centeralized										
562.92	FPHS Laboratory										
562.93	Lab - Other/Non-FPHS										
562.94	Pharmacy (for expenditures not already captured	in a program cod	le e.g. TB, Opioid	Use Disorder, etc	:.)						
500.00	Other Classified Expenditures										
	Total									0	

EXPENDITURE SU	MMARY	
	Amount	Percentage
Local		
Local Government Contributions		#DIV/0!
Licenses, Permits & Fees		#DIV/0!
Local Funded Expenditures		#DIV/0!
State		
State from DOH		#DIV/0!
Foundational Public Health Services		#DIV/0!
County Public Health Assistance		#DIV/0!
State from Other		#DIV/0!
State Funded Expenditures		#DIV/0!
Federal		
Federal through DOH		#DIV/0!
Federal from Other		#DIV/0!
Federal Funded Expenditures		#DIV/0!
Misc/Fund Balance/Other		
Other Funded Expenditures	0	0.0%
Total		#DIV/0!

Federal Funded Expenditures 0.0%	Licenses, Permits & Fees 0.0%
Local Government Contributions 0.0%	Other Funded Expenditures 0.0%
	State Funded Expenditures 0.0%

# Expenditures by Expenditure Code and Revenue Source 2020 NORTHEAST TRI-COUNTY

**OFM April 2020 Population Estimate** 

67,146

TE Count 21.6 Basis of Accounting: Accrual

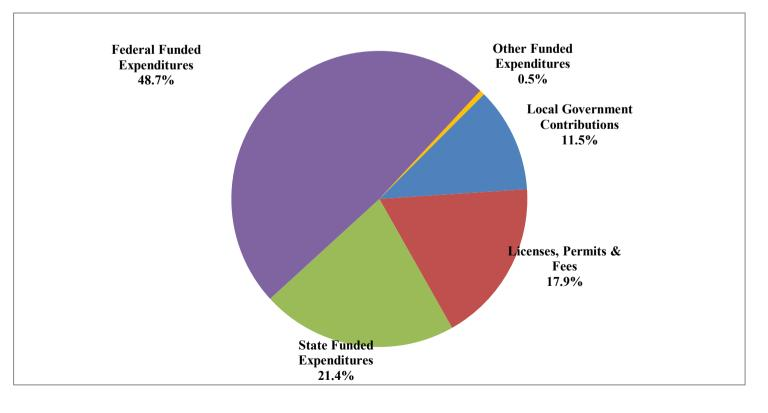
FTE Cou	nt	21.6							Basis of Accounting:			
		Lo	cal		St	ate		Fed	Federal Other			
		Local			Foundational	County Public						
Exp.		Government	Licenses,		Public Health	Health		Federal through	Federal from	Misc/Fund	Total	
	Expenditure Code Title	Contributions	Permits & Fees	State from DOH	Services	Assistance	State from Other	DOH	Other	Balance/ Other	Expenditures	
562.10	FPHS Epidemiology & Surveillance	934			508	982					2,424	
562.11	FPHS Community Health Assessment	65			35	68					168	
562.12	FPHS Emergency Prepardness and Response	46,311			25,166	48,635		783,328			903,440	
562.13	FPHS Communication	179			97	187					463	
562.14	FPHS Policy Development and Support	732			397	768					1,897	
562.15	FPHS Community Partnership Development	5,135			2,791	5,394					13,320	
562.16	FPHS Business Competencies	29,606			26,196	50,627			45,219	12,604	164,252	
562.17	FPHS Technology	52,324			28,434	54,951					135,709	
562.20	FPHS CD Data & Planning											
562.21	FPHS Promote Immunizations	1,007			547	1,058					2,612	
562.22	Immunizations - Vaccine for Children (VFC)							2,783			2,783	
562.23	FPHS Disease Investigation - Tuberculosis (TB)	800			435	841					2,076	
562.24	FPHS Disease Investigation - Hepatitis C	2,063			1,121	2,167					5,351	
562.25	FPHS Disease Investigation - Syphilis, Gonorrhe	766			417	805					1,988	
562.26	FPHS Disease Investigation - STD (other)	1,667			906	1,751					4,324	
562.27	FPHS Disease Investigation - VPD	1,427			775	1,499					3,701	
562.28	FPHS Disease Investigation - Enteric	774			420	812					2,006	
562.29	FPHS Disease Investigation - General CD	2,925			1,589	3,071					7,585	
562.30	Needle Exchange	11,036									11,036	
562.40	FPHS EPH Data & Planning	836			454	877					2,167	
562.41	FPHS Food	18,708	77,864		10,167	19,648			1,071		127,458	
562.42	FPHS Recreational Water		2,106								2,106	
562.43	FPHS Drinking Water Quality		10,488	20,000							30,488	
562.44	FPHS On-Site Wastewater	43,271	267,996		23,515	45,444					380,226	
562.45	FPHS Solid and Hazardous Waste	1,896	5,795		1,031	1,992	13,689				24,403	
562.46	FPHS Schools	1,637	·		890	1,719					4,246	
562.47	FPHS Temporary Worker Housing											
	FPHS Transient Accommodations											
	FPHS Smoking in Public Places						8,891				8,891	
	FPHS Other EPH Outbreak Investigations not cap	ptured					,				,	
	FPHS Zoonoites (includes vectors)	942			512	989					2,443	
	FPHS Radiation										,	
	FPHS Land Use Planning	457	13,250		248	480					14,435	
	Indoor Air (including asthma prevention)	199									199	
	Outdoor Air	671									671	
	Hazardous Chemicals and Other Substances and										811	
	Lead											
	Enviornmental Health Other		480								480	
	FPHS MCH Data & Planning							2,490			2,490	
	Population-based maternal, child, adolescent and	family health						14,789			14,789	
	Women, Infant & Children (WIC)							174,144			174,144	
	MCH Home Visiting							1, 1,111			17.1,111	
	FPHS Chronic Disease, Injury & Violence Preve	103									103	
	Public Health Sub-Total	227,282	377,979	20,000	126,651	244,765	22,580	977,534	46,290	12,604	2,055,685	

## Expenditures by Expenditure Code and Revenue Source 2020 NORTHEAST TRI-COUNTY

OFM April 2020 Population Estimate 67,146

FTE Cou	nt	21.6							Basi	s of Accounting:	Accrual
		Lo	cal		St	ate		Fed	eral	Other	
Exp. Code	Expenditure Code Title	Local Government Contributions	Licenses, Permits & Fees	State from DOH	Foundational Public Health Services	County Public Health Assistance	State from Other	Federal through DOH	Federal from Other	Misc/Fund Balance/ Other	Total Expenditures
562.71	Chronic Disease Prevention	1,735									
562.72	Tobacco and Vapor Prevention and Education						13,294				13,294
562.73	Marijuana Prevention	1,704					60,893				
562.74	Violence & Injury Prevention										
562.75	Suicide Prevention and Outreach										
562.76	Substance Use Disorder Prevention and Outreac	8,577							89,898		
562.80	FPHS Access/Linkage with medical, Oral and Be	ehavioral Health (	Care Services Data	a & Planning							
562.81	Children with Special Health Care Needs (CSHC	EN)						13,861			
562.82	Oral Health										
562.83	Clinical Services - Immunizations	21,262	14,530								
562.84	Clinical Services - Communicable Disease										
562.85	Clical Services - Chronic Disease										
562.86	Clinical Services - Family Planning - NonTitle X		1,729								1,729
562.87	Clinical Services - Family Planning - Title X										
562.88	Clinical Services - Other	61									61
562.90	FPHS Vital Records	4,322	19,079		2,349	4,538					30,288
562.91	FPHS Laboratory - Centeralized										
562.92	FPHS Laboratory										
562.93	Lab - Other/Non-FPHS										
562.94	Pharmacy (for expenditures not already captured	in a program cod	e e.g. TB, Opioid	Use Disorder, etc	:.)						
500.00	Other Classified Expenditures										
	Total	264,943	413,317	20,000	129,000	249,303	96,767	991,395	136,188	12,604	2,313,517

EXPENDITURE SI	JMMARY	
	Amount	Percentage
Local		
Local Government Contributions	264,943	11.5%
Licenses, Permits & Fees	413,317	17.9%
Local Funded Expenditures	678,260	29.3%
State		
State from DOH	20,000	0.9%
Foundational Public Health Services	129,000	5.6%
County Public Health Assistance	249,303	10.8%
State from Other	96,767	4.2%
State Funded Expenditures	495,070	21.4%
Federal		
Federal through DOH	991,395	42.9%
Federal from Other	136,188	5.9%
Federal Funded Expenditures	1,127,583	48.7%
Misc/Fund Balance/Other		
Other Funded Expenditures	12,604	0.5%
Total	2,313,517	100.0%



#### Expenditures by Expenditure Code and Revenue Source 2020 OKANOGAN

**OFM April 2020 Population Estimate** 

42,104

**FTE Count** 12.0 **Basis of Accounting:** Cash Other Local State Federal Local Foundational County Public Government Exp. Licenses, Public Health Federal through Federal from Misc/Fund Total Health Contributions Permits & Fees State from DOH Services State from Other DOH Other Balance/ Other Expenditures Code Expenditure Code Title Assistance 562.10 FPHS Epidemiology & Surveillance 176,250 45,705 221,955 129,000 562.11 FPHS Community Health Assessment 129,000 562.12 71,478 107,310 575,000 753,788 FPHS Emergency Prepardness and Response 562.13 FPHS Communication 562.14 FPHS Policy Development and Support 562.15 FPHS Community Partnership Development 562.16 FPHS Business Competencies 562.17 FPHS Technology 562.20 FPHS CD Data & Planning 562.21 FPHS Promote Immunizations 562.22 Immunizations - Vaccine for Children (VFC) FPHS Disease Investigation - Tuberculosis (TB) 562.23 562.24 FPHS Disease Investigation - Hepatitis C 562.25 FPHS Disease Investigation - Syphilis, Gonorrhea and HIV 562.26 FPHS Disease Investigation - STD (other) 562.27 FPHS Disease Investigation - VPD 562.28 FPHS Disease Investigation - Enteric 562.29 FPHS Disease Investigation - General CD 139,882 139,882 562.30 Needle Exchange 7,677 7,677 562.40 FPHS EPH Data & Planning 562.41 FPHS Food 88,291 88,291 562.42 FPHS Recreational Water 562.43 FPHS Drinking Water Quality 79,133 20,000 14,150 113,283 562.44 FPHS On-Site Wastewater 159,090 159,090 17,432 562.45 FPHS Solid and Hazardous Waste 1,630 19,062 562.46 FPHS Schools 562.47 FPHS Temporary Worker Housing 562.48 FPHS Transient Accommodations 562.49 FPHS Smoking in Public Places 562.50 FPHS Other EPH Outbreak Investigations not captured 562.51 FPHS Zoonoitcs (includes vectors) 562.52 **FPHS Radiation** 562.53 FPHS Land Use Planning 562.54 Indoor Air (including asthma prevention) 562.55 Outdoor Air Hazardous Chemicals and Other Substances and Sites 562.56 562.57 Lead 562.58 90,398 36,132 126,530 Enviornmental Health Other 562.60 FPHS MCH Data & Planning Population-based maternal, child, adolescent and family health 562.61 562.62 Women, Infant & Children (WIC) 562.63 MCH Home Visiting 562.70 FPHS Chronic Disease, Injury & Violence Prevention Data & Planning **Public Health Sub-Total** 176,250 418,542 91,478 129,000 139,882 31,582 143,442 582,677 45,705 1,758,558 562

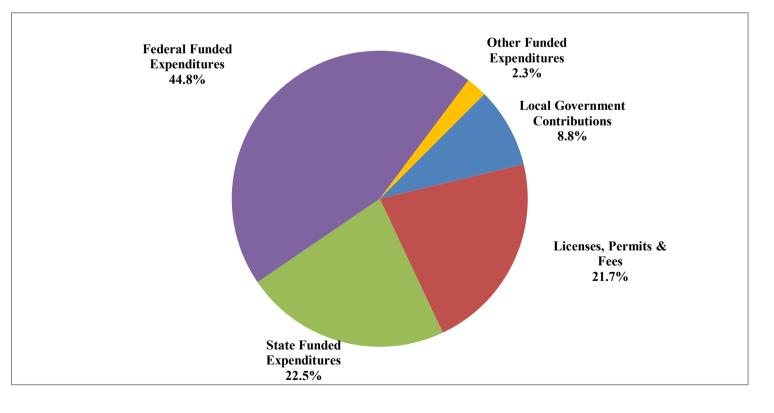
## Expenditures by Expenditure Code and Revenue Source 2020 OKANOGAN

OFM April 2020 Population Estimate 42,104

ETE Count 12.0

FTE Cou	nt	12.0							Basi	s of Accounting:	Cash
		Lo	cal		Sta	ate		Fed	eral	Other	
Exp. Code	Expenditure Code Title	Local Government Contributions	Licenses, Permits & Fees	State from DOH	Foundational Public Health Services	County Public Health Assistance	State from Other	Federal through DOH	Federal from Other	Misc/Fund Balance/ Other	Total Expenditures
562.72	Tobacco and Vapor Prevention and Education										
562.73	Marijuana Prevention										
562.74	Violence & Injury Prevention										
562.75	Suicide Prevention and Outreach										
562.76	Substance Use Disorder Prevention and Outreach	n						18,431			
562.80	FPHS Access/Linkage with medical, Oral and Be	ehavioral Health (	Care Services Data	a & Planning		30,000			38,375		
562.81	Children with Special Health Care Needs (CSHC	CN)							17,865		
562.82	Oral Health										
562.83	Clinical Services - Immunizations							5,822			
562.84	Clinical Services - Communicable Disease										
562.85	Clical Services - Chronic Disease										
562.86	Clinical Services - Family Planning - NonTitle X										
562.87	Clinical Services - Family Planning - Title X										
562.88	Clinical Services - Other		2,944				30,193		93,776		126,913
562.90	FPHS Vital Records		15,825								15,825
562.91	FPHS Laboratory - Centeralized										
562.92	FPHS Laboratory										
562.93	Lab - Other/Non-FPHS		10								10
562.94	Pharmacy (for expenditures not already captured	in a program cod	le e.g. TB, Opioid	Use Disorder, etc	.)						
500.00	Other Classified Expenditures										
	Total	176,250	437,321	91,478	129,000	169,882	61,775	167,695	732,693	45,705	2,011,799

EXPENDITURE SU	JMMARY	
	Amount	Percentage
Local		
Local Government Contributions	176,250	8.8%
Licenses, Permits & Fees	437,321	21.7%
Local Funded Expenditures	613,571	30.5%
State		
State from DOH	91,478	4.5%
Foundational Public Health Services	129,000	6.4%
County Public Health Assistance	169,882	8.4%
State from Other	61,775	3.1%
State Funded Expenditures	452,135	22.5%
Federal		
Federal through DOH	167,695	8.3%
Federal from Other	732,693	36.4%
Federal Funded Expenditures	900,388	44.8%
Misc/Fund Balance/Other		
Other Funded Expenditures	45,705	2.3%
Total	2,011,799	100.0%



## Expenditures by Expenditure Code and Revenue Source 2020 PACIFIC

**OFM April 2020 Population Estimate** 

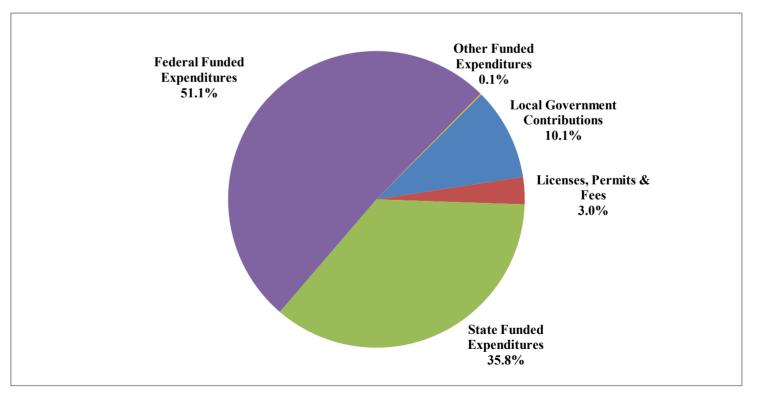
FTE Cou	nt	10.8							Basis of Accounting:		
		Lo	ocal		St	ate		Fed	leral	Other	
		Local			Foundational	County Public					
Exp.		Government	Licenses,		Public Health	Health	State from	Federal through	Federal from	Misc/Fund	Total
Code	Expenditure Code Title	Contributions	Permits & Fees	State from DOH	Services	Assistance	Other	DOH	Other	Balance/ Other	Expenditures
562.10	FPHS Epidemiology & Surveillance										
562.11	FPHS Community Health Assessment		19,983								
562.12	FPHS Emergency Prepardness and Response	1,420		71,478				329,039			
562.13	FPHS Communication										
562.14	FPHS Policy Development and Support										
562.15	FPHS Community Partnership Development										
562.16	FPHS Business Competencies										
562.17	FPHS Technology										
562.20	FPHS CD Data & Planning										
562.21	FPHS Promote Immunizations							3,736			
562.22	Immunizations - Vaccine for Children (VFC)										
562.23	FPHS Disease Investigation - Tuberculosis (TB	3)									
562.24	FPHS Disease Investigation - Hepatitis C										
562.25	FPHS Disease Investigation - Syphilis, Gonorrh	nea and HIV									
562.26	FPHS Disease Investigation - STD (other)										
562.27	FPHS Disease Investigation - VPD										
562.28	FPHS Disease Investigation - Enteric										
562.29	FPHS Disease Investigation - General CD						113,284			226	
562.30	Needle Exchange										
562.40	FPHS EPH Data & Planning										
562.41	FPHS Food			552							
562.42	FPHS Recreational Water										
562.43	FPHS Drinking Water Quality										
562.44	FPHS On-Site Wastewater										
562.45	FPHS Solid and Hazardous Waste						35,296				
562.46	FPHS Schools										
562.47	FPHS Temporary Worker Housing										
562.48	FPHS Transient Accommodations										
562.49	FPHS Smoking in Public Places										
562.50	FPHS Other EPH Outbreak Investigations not c	aptured									
562.51	FPHS Zoonoitcs (includes vectors)										
562.52	FPHS Radiation										
562.53	FPHS Land Use Planning										
562.54	Indoor Air (including asthma prevention)										
562.55	Outdoor Air										
	Hazardous Chemicals and Other Substances and	d Sites									
562.57	Lead										
562.58	Enviornmental Health Other										
562.60	FPHS MCH Data & Planning										
562.61	Population-based maternal, child, adolescent ar	271						11,032			
562.62	Women, Infant & Children (WIC)	46,058						118,381			
	MCH Home Visiting	22,918						4,475			
	FPHS Chronic Disease, Injury & Violence Prev										
562	Public Health Sub-Total	70,667	19,983	72,030			148,580	466,663		226	778,149

#### **Expenditures by Expenditure Code and Revenue Source** 2020 **PACIFIC**

**OFM April 2020 Population Estimate** 23,365 FTE Count 10.8 Basis of Accounting:

FTE Cou	int	10.8							Basi	s of Accounting:	Cash
		Lo	cal		St	ate		Fed	eral	Other	
Exp. Code	Expenditure Code Title	Local Government Contributions	Licenses, Permits & Fees	State from DOH	Foundational Public Health Services	County Public Health Assistance	State from Other	Federal through DOH	Federal from Other	Misc/Fund Balance/ Other	Total Expenditures
562.71	Chronic Disease Prevention	1,870						25,826		_	
562.72	Tobacco and Vapor Prevention and Education	352							7,000		
562.73	Marijuana Prevention								24,443		
562.74	Violence & Injury Prevention										
562.75	Suicide Prevention and Outreach										
562.76	Substance Use Disorder Prevention and Outrea	ch									
562.80	FPHS Access/Linkage with medical, Oral and E	Behavioral Health	Care Services Da	nta & Planning							
562.81	Children with Special Health Care Needs (CSH	CN)						19,835			
562.82	Oral Health						3,313		3,313		
562.83	Clinical Services - Immunizations	8,548	4,128						35	883	
562.84	Clinical Services - Communicable Disease				129,000						
562.85	Clical Services - Chronic Disease										
562.86	Clinical Services - Family Planning - NonTitle	26,728	793	30,725				1,156			
562.87	Clinical Services - Family Planning - Title X										
562.88	Clinical Services - Other		90								
562.90	FPHS Vital Records		6,731								
562.91	FPHS Laboratory - Centeralized										
562.92	FPHS Laboratory										
562.93	Lab - Other/Non-FPHS										
562.94	Pharmacy (for expenditures not already capture	d in a program co	de e.g. TB, Opio	id Use Disorder, e	etc.)						
500.00	Other Classified Expenditures										
	Total	108,165	31,725	102,755	129,000		151,893	513,480	34,791	1,109	1,072,918

EXPENDITURE SU	MMARY	
	Amount	Percentage
Local		
Local Government Contributions	108,165	10.1%
Licenses, Permits & Fees	31,725	3.0%
Local Funded Expenditures	139,890	13.0%
State		
State from DOH	102,755	9.6%
Foundational Public Health Services	129,000	12.0%
County Public Health Assistance		
State from Other	151,893	14.2%
State Funded Expenditures	383,648	35.8%
Federal		
Federal through DOH	513,480	47.9%
Federal from Other	34,791	3.2%
Federal Funded Expenditures	548,271	51.1%
Misc/Fund Balance/Other		
Other Funded Expenditures	1,109	0.1%
Total	1,072,918	100.0%



# Expenditures by Expenditure Code and Revenue Source 2020 SAN JUAN

**OFM April 2020 Population Estimate** 

17,788

FTE Count Basis of Accounting: Cash

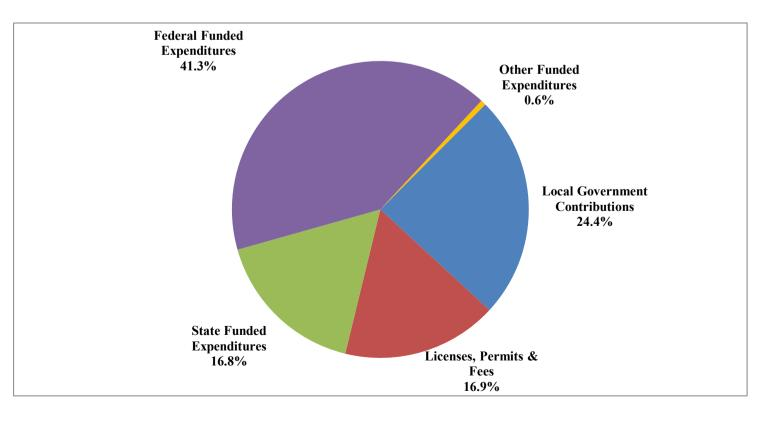
		т —				Basis of Accounting:					
		Loc	al		St	ate		Fed	leral	Other	
		Local			Foundational	County Public					
Exp.		Government	Licenses,	_	Public Health	Health		Federal through	Federal from	Misc/Fund	Total
Code	Expenditure Code Title	Contributions	Permits & Fees	State from DOH	Services	Assistance	State from Other	DOH	Other	Balance/ Other	Expenditures
562.10	FPHS Epidemiology & Surveillance										
562.11	FPHS Community Health Assessment	48,946									48,946
562.12	FPHS Emergency Prepardness and Response			71,478				170,973	127,771		370,222
562.13	FPHS Communication										
562.14	FPHS Policy Development and Support										
562.15	FPHS Community Partnership Development	1,116				16,782					17,898
562.16	FPHS Business Competencies	195,411	29,182		62,589	37,526					324,708
562.17	FPHS Technology	105,674	24,076			20,820			10,000		160,570
562.20	FPHS CD Data & Planning					13					13
562.21	FPHS Promote Immunizations				45,127			5,600			50,727
562.22	Immunizations - Vaccine for Children (VFC)	28,838									28,838
562.23	FPHS Disease Investigation - Tuberculosis (TB)		156								156
562.24	FPHS Disease Investigation - Hepatitis C				178						178
562.25	FPHS Disease Investigation - Syphilis, Gonorrhe	a and HIV									
562.26	FPHS Disease Investigation - STD (other)	4,222									4,222
562.27	FPHS Disease Investigation - VPD										
562.28	FPHS Disease Investigation - Enteric										
	FPHS Disease Investigation - General CD		22,625			4,113		387,690			414,428
	Needle Exchange										
	FPHS EPH Data & Planning										
	FPHS Food	21,153	79,733								100,886
	FPHS Recreational Water		2,047								2,047
562.43	FPHS Drinking Water Quality		38,656	20,000							58,656
	FPHS On-Site Wastewater		202,214	33,906							236,120
	FPHS Solid and Hazardous Waste	292	4,400	,			15,086				19,778
	FPHS Schools										
	FPHS Temporary Worker Housing										
	FPHS Transient Accommodations										
	FPHS Smoking in Public Places										
	FPHS Other EPH Outbreak Investigations not ca	ptured									
	FPHS Zoonoites (includes vectors)	1,189									1,189
	FPHS Radiation	,									,
	FPHS Land Use Planning										
	Indoor Air (including asthma prevention)										
	Outdoor Air	1,616									1,616
	Hazardous Chemicals and Other Substances and										1,010
	Lead										
	Enviornmental Health Other	2,711		9,346							12,057
	FPHS MCH Data & Planning	2,711		7,510							12,007
	Population-based maternal, child, adolescent and	149,194							187,894	14,279	351,367
	Women, Infant & Children (WIC)	11,206						86,447	101,004	11,279	97,653
	MCH Home Visiting	11,200				30,195		50,447			30,195
	FPHS Chronic Disease, Injury & Violence Preve	ntion Data & Plan	ning			30,173					30,173
	Public Health Sub-Total	571,568	403,089	134,730	107,894	109,449	15,086	650,710	325,665	14,279	2,332,470

#### Expenditures by Expenditure Code and Revenue Source 2020 SAN JUAN

OFM April 2020 Population Estimate 17,788
ETF Count 27.0

FTE Cou	nt	27.0							Basi	s of Accounting:	Cash
		Lo	cal		St	ate		Fed	eral	Other	
Exp. Code	Expenditure Code Title	Local Government Contributions	Licenses, Permits & Fees	State from DOH	Foundational Public Health Services	County Public Health Assistance	State from Other	Federal through DOH	Federal from Other	Misc/Fund Balance/ Other	Total Expenditures
562.71	Chronic Disease Prevention								31,785		
562.72	Tobacco and Vapor Prevention and Education	4,253					13,114				17,367
562.73	Marijuana Prevention										
562.74	Violence & Injury Prevention										
562.75	Suicide Prevention and Outreach										
562.76	Substance Use Disorder Prevention and Outreach	n									
562.80	FPHS Access/Linkage with medical, Oral and Bo	ehavioral Health (	Care Services Data	a & Planning							
562.81	Children with Special Health Care Needs (CSHO	13,446						25,896		132	
562.82	Oral Health						4,750		4,750	7	
562.83	Clinical Services - Immunizations	14,884	18,546		21,106	17,119					
562.84	Clinical Services - Communicable Disease										
562.85	Clical Services - Chronic Disease										
562.86	Clinical Services - Family Planning - NonTitle X										
562.87	Clinical Services - Family Planning - Title X										
562.88	Clinical Services - Other										
562.90	FPHS Vital Records	8,623	4,378								13,001
562.91	FPHS Laboratory - Centeralized										
562.92	FPHS Laboratory										
562.93	Lab - Other/Non-FPHS										
562.94	Pharmacy (for expenditures not already captured	in a program cod	le e.g. TB, Opioid	Use Disorder, etc	:.)						
500.00	Other Classified Expenditures										
	Total	612,774	426,013	134,730	129,000	126,569	32,950	676,606	362,200	14,418	2,515,259

EXPENDITURE SU	JMMARY	
	Amount	Percentage
Local		
Local Government Contributions	612,774	24.4%
Licenses, Permits & Fees	426,013	16.9%
Local Funded Expenditures	1,038,787	41.3%
State		
State from DOH	134,730	5.4%
Foundational Public Health Services	129,000	5.1%
County Public Health Assistance	126,569	5.0%
State from Other	32,950	1.3%
State Funded Expenditures	423,249	16.8%
Federal		
Federal through DOH	676,606	26.9%
Federal from Other	362,200	14.4%
Federal Funded Expenditures	1,038,806	41.3%
Misc/Fund Balance/Other		
Other Funded Expenditures	14,418	0.6%
Total	2,515,259	100.0%



#### Expenditures by Expenditure Code and Revenue Source 2020 SEATTLE-KING

**OFM April 2020 Population Estimate** 

2,269,675

1468.5 **FTE Count Basis of Accounting:** Accrual Other Local State Federal Local Foundational County Public Exp. Licenses, Public Health Federal through Federal from Misc/Fund Total Government Health Permits & Fees Contributions State from DOH Assistance State from Other DOH Other Balance/ Other Expenditures Code Expenditure Code Title Services 562.10 FPHS Epidemiology & Surveillance 728,201 153,590 108,338 77,041 70,376 822,325 655,203 2,615,074 562.11 FPHS Community Health Assessment 562.12 1,972,432 40,808 1,598,551 486,840 FPHS Emergency Prepardness and Response 75,000 873,730 47,729,314 52,776,675 562.13 FPHS Communication 8,234,539 562.14 7,413 44,739 315,404 8,602,095 FPHS Policy Development and Support 562.15 FPHS Community Partnership Development 562.16 FPHS Business Competencies 52,376 288,787 85,077 153 426,393 562.17 FPHS Technology 562.20 FPHS CD Data & Planning 365,164 365,164 562.21 368,580 407,816 (2,125)774,271 FPHS Promote Immunizations 562.22 Immunizations - Vaccine for Children (VFC) 117,859 117,859 562.23 513,922 203,902 4,182,215 391,427 201,990 22,487 5,515,944 FPHS Disease Investigation - Tuberculosis (TB) 562.24 FPHS Disease Investigation - Hepatitis C 162,600 996 98,954 262,558 1,922,332 562.25 FPHS Disease Investigation - Syphilis, Gonorrhe 1,538,768 24,589 235,154 1,965,028 3,165,412 159,749 9,011,033 562.26 FPHS Disease Investigation - STD (other) 562.27 FPHS Disease Investigation - VPD 669 1,524,427 8,195 1,533,291 562.28 FPHS Disease Investigation - Enteric 562.29 FPHS Disease Investigation - General CD 23,213,259 76,132 5,064,966 1,184,227 1,844,258 1,040,633 18,573,424 1,074,770 52,071,668 1,563,641 562.30 Needle Exchange 912,277 621,556 29,808 562.40 FPHS EPH Data & Planning 5,140 5,140 562.41 FPHS Food 8,333 12,070,470 7,381 1,147,315 182,182 13,415,681 562.42 1,259,121 24,000 1,283,121 FPHS Recreational Water 562.43 FPHS Drinking Water Quality 3,049 3,049 2,149,059 59,302 32,596 4,222 29,607 (15,278 2,259,509 562.44 FPHS On-Site Wastewater 144,324 562.45 FPHS Solid and Hazardous Waste 1,295,163 12,639 66,970 26,260 1,545,357 562.46 FPHS Schools 562.47 FPHS Temporary Worker Housing 562.48 FPHS Transient Accommodations 562.49 FPHS Smoking in Public Places 562.50 FPHS Other EPH Outbreak Investigations not captured 446,529 446,529 562.51 624,327 155,434 779,761 FPHS Zoonoitcs (includes vectors) 562.52 **FPHS Radiation** 2,350 2,350 562.53 3,874,335 3,874,335 FPHS Land Use Planning 562.54 Indoor Air (including asthma prevention) 562.55 Outdoor Air 250,123 Hazardous Chemicals and Other Substances and Sites 486,826 562.56 736,949 562.57 Lead 381,702 327,966 709,668 562.58 3,145,913 355,135 3,585,814 Enviornmental Health Other 84,766 562.60 FPHS MCH Data & Planning 106,406 (52,520 53,886 562.61 Population-based maternal, child, adolescent and 562.62 Women, Infant & Children (WIC) 3,583,724 5,076,282 8,660,006 28,016,132 562.63 MCH Home Visiting 16,271,778 11,254,336 309,646 180,372 562.70 FPHS Chronic Disease, Injury & Violence Prevention Data & Planning Public Health Sub-Total 62,100,127 32,433,400 7,796,516 3,385,310 10,394,277 321,315 11,577,915 70,211,762 2,792,330 201,012,952 562

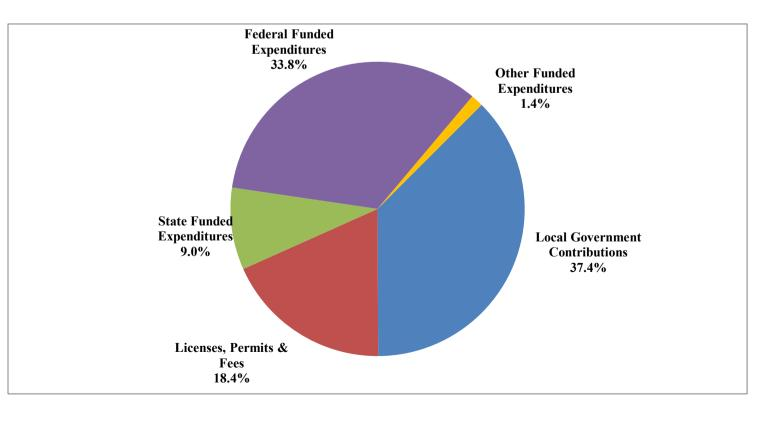
## Expenditures by Expenditure Code and Revenue Source 2020 SEATTLE-KING

OFM April 2020 Population Estimate 2,269,675

ETE Count 1468 5

FTE Cou	FTE Count 1468.5 Basis of Accounting:							Accrual			
		Lo	cal		Sta	ate		Fed	leral	Other	
Exp. Code	Expenditure Code Title	Local Government Contributions	Licenses, Permits & Fees	State from DOH	Foundational Public Health Services	County Public Health Assistance	State from Other	Federal through DOH	Federal from Other	Misc/Fund Balance/ Other	Total Expenditures
562.71	Chronic Disease Prevention	374,313	27,796	276,736		970,195		2,133,730	222,650	619,118	
562.72	Tobacco and Vapor Prevention and Education	261,570	106,083	652,831		208,629		27,770	11,762		1,268,645
562.73	Marijuana Prevention										
562.74	Violence & Injury Prevention	84,406				425,019	28,143			31,760	
562.75	Suicide Prevention and Outreach										
562.76	Substance Use Disorder Prevention and Outreac	1,958,065	643,338					12,185	166,976		
562.80	FPHS Access/Linkage with medical, Oral and Bo	1,288,690	704,389					240,267	636,166	125,041	
562.81	Children with Special Health Care Needs (CSHC	588,006	161,922				5,225	325,187		(427)	
562.82	Oral Health	2,017,822	6,722,353			120,326			524,437	344	
562.83	Clinical Services - Immunizations	132,658	13,074								
562.84	Clinical Services - Communicable Disease	1,121,080	902,503	414,603		567,074		258,871	6,572,432	176	
562.85	Clical Services - Chronic Disease										
562.86	Clinical Services - Family Planning - NonTitle X	2,950,560	942,236	1,272,386						3,790	5,168,972
562.87	Clinical Services - Family Planning - Title X										
562.88	Clinical Services - Other	39,727,561	7,877,386	109,091			786,242	1,844,257	9,289,894	575,083	60,209,514
562.90	FPHS Vital Records	1,596,630	1,598,192	8,763				107,868	19,908	10,128	3,341,489
562.91	FPHS Laboratory - Centeralized		3,864,441								3,864,441
562.92	FPHS Laboratory										
562.93	Lab - Other/Non-FPHS										
562.94	Pharmacy (for expenditures not already captured	1,114,065	594,809	54,725						7,968	1,771,567
500.00	Other Classified Expenditures										
	Total	115,315,553	56,591,922	10,585,650	3,385,310	12,685,521	1,140,925	16,528,051	87,655,987	4,165,311	308,054,230

EXPENDITURE S	UMMARY	
	Amount	Percentage
Local		
Local Government Contributions	115,315,553	37.4%
Licenses, Permits & Fees	56,591,922	18.4%
Local Funded Expenditures	171,907,475	55.8%
State		
State from DOH	10,585,650	3.4%
Foundational Public Health Services	3,385,310	1.1%
County Public Health Assistance	12,685,521	4.1%
State from Other	1,140,925	0.4%
State Funded Expenditures	27,797,406	9.0%
Federal		
Federal through DOH	16,528,051	5.4%
Federal from Other	87,655,987	28.5%
Federal Funded Expenditures	104,184,038	33.8%
Misc/Fund Balance/Other		
Other Funded Expenditures	4,165,311	1.4%
Total	308,054,230	100.0%



#### Expenditures by Expenditure Code and Revenue Source 2020 SKAGIT

**OFM April 2020 Population Estimate** 

129,523

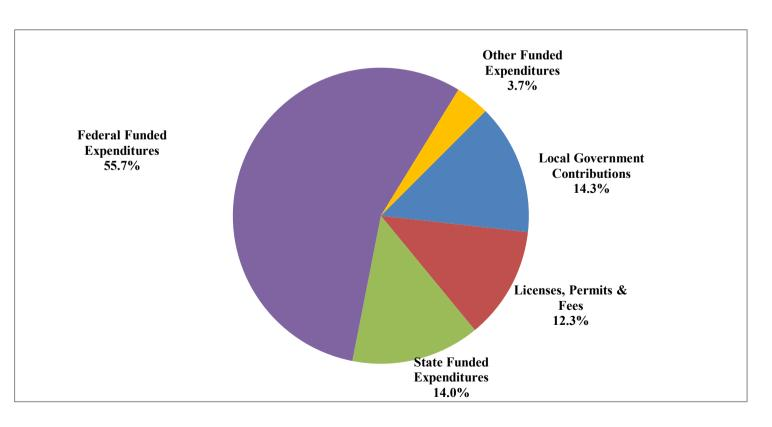
**FTE Count** 30.4 **Basis of Accounting:** Accrual Local Other State Federal Local Foundational County Public Exp. Public Health Federal through Federal from Misc/Fund Total Government Licenses, Health Other Contributions Permits & Fees State from DOH Services Assistance State from Other DOH Balance/ Other Expenditures Code Expenditure Code Title 562.10 FPHS Epidemiology & Surveillance 96,649 111,862 208,511 562.11 FPHS Community Health Assessment 562.12 1,185,852 37,468 1,223,320 FPHS Emergency Prepardness and Response 562.13 FPHS Communication 562.14 FPHS Policy Development and Support 562.15 36,787 36,787 FPHS Community Partnership Development 562.16 FPHS Business Competencies 890,573 115,356 401,333 35,030 5,536 1,447,828 562.17 FPHS Technology 15,766 15,766 562.20 FPHS CD Data & Planning 562.21 34,715 34,715 FPHS Promote Immunizations 562.22 Immunizations - Vaccine for Children (VFC) 7,347 (18,988 (1,925)429 (13, 137)FPHS Disease Investigation - Tuberculosis (TB) 562.23 562.24 FPHS Disease Investigation - Hepatitis C 562.25 FPHS Disease Investigation - Syphilis, Gonorrhea and HIV 562.26 FPHS Disease Investigation - STD (other) 562.27 FPHS Disease Investigation - VPD 562.28 FPHS Disease Investigation - Enteric 562.29 FPHS Disease Investigation - General CD 1,561,542 1,561,542 562.30 Needle Exchange 562.40 FPHS EPH Data & Planning 562.41 FPHS Food 299,548 3,482 303,030 562.42 FPHS Recreational Water 10,400 10,400 562.43 FPHS Drinking Water Quality 2,797 2,797 562.44 FPHS On-Site Wastewater 306,375 21,480 32,826 1,145 361,826 94,627 562.45 FPHS Solid and Hazardous Waste 50,129 224,302 369,058 562.46 FPHS Schools 1,145 1,145 562.47 FPHS Temporary Worker Housing 562.48 FPHS Transient Accommodations 1,175 1,175 562.49 FPHS Smoking in Public Places 562.50 FPHS Other EPH Outbreak Investigations not captured 562.51 FPHS Zoonoitcs (includes vectors) 562.52 **FPHS Radiation** 562.53 FPHS Land Use Planning 21 562.54 8,330 435 8,786 Indoor Air (including asthma prevention) 562.55 Outdoor Air Hazardous Chemicals and Other Substances and Sites 15,980 562.56 16,026 562.57 Lead 562.58 Enviornmental Health Other 562.60 FPHS MCH Data & Planning Population-based maternal, child, adolescent and family health 562.61 562.62 Women, Infant & Children (WIC) 562.63 MCH Home Visiting 87,200 30,831 272,680 390,711 562.70 FPHS Chronic Disease, Injury & Violence Prevention Data & Planning 11,484 11,484 **Public Health Sub-Total** 890,573 693,082 31,670 118,838 497,982 181,827 2,856,232 489,719 231,847 5,991,770 562

#### Expenditures by Expenditure Code and Revenue Source 2020 SKAGIT

OFM April 2020 Population Estimate 129,523

FTE Cou	nt	30.4							Basi	s of Accounting:	Accrual
		Lo	cal		St	ate		Fed	eral	Other	
Exp. Code	Expenditure Code Title	Local Government Contributions	Licenses, Permits & Fees	State from DOH	Foundational Public Health Services	County Public Health Assistance	State from Other	Federal through DOH	Federal from Other	Misc/Fund Balance/ Other	Total Expenditures
562.72	Tobacco and Vapor Prevention and Education			19,751							19,751
562.73	Marijuana Prevention			12,255							,,,,,
562.74	Violence & Injury Prevention			, , , ,							
562.75	Suicide Prevention and Outreach										
562.76	Substance Use Disorder Prevention and Outreach	1						27,400			
562.80	FPHS Access/Linkage with medical, Oral and Bo	ehavioral Health (	Care Services Data	a & Planning				42,235			
562.81	Children with Special Health Care Needs (CSHC	CN)						45,699			
562.82	Oral Health						14,000		14,000		
562.83	Clinical Services - Immunizations										
562.84	Clinical Services - Communicable Disease										
562.85	Clical Services - Chronic Disease										
562.86	Clinical Services - Family Planning - NonTitle X										
562.87	Clinical Services - Family Planning - Title X										
562.88	Clinical Services - Other										
562.90	FPHS Vital Records		72,734								72,734
562.91	FPHS Laboratory - Centeralized										
562.92	FPHS Laboratory										
562.93	Lab - Other/Non-FPHS										
562.94	Pharmacy (for expenditures not already captured										
500.00	Other Classified Expenditures										
	Total	890,573	765,816	63,676	118,838	497,982	195,827	2,971,566	503,719	231,847	6,239,844

EXPENDITURE SU	JMMARY	
	Amount	Percentage
Local		
Local Government Contributions	890,573	14.3%
Licenses, Permits & Fees	765,816	12.3%
Local Funded Expenditures	1,656,389	26.5%
State		
State from DOH	63,676	1.0%
Foundational Public Health Services	118,838	1.90%
County Public Health Assistance	497,982	8.0%
State from Other	195,827	3.1%
State Funded Expenditures	876,323	14.0%
Federal		
Federal through DOH	2,971,566	47.6%
Federal from Other	503,719	8.1%
Federal Funded Expenditures	3,475,285	55.7%
Misc/Fund Balance/Other		
Other Funded Expenditures	231,847	3.7%
Total	6,239,844	100.0%



#### Expenditures by Expenditure Code and Revenue Source 2020 SKAMANIA

**OFM April 2020 Population Estimate** 

FTE Cou	nt								Cash		
		Lo	ocal		St	ate		Fed	eral	Other	
		Local			Foundational	County Public					
Exp.		Government	Licenses,		Public Health	Health		Federal through	Federal from	Misc/Fund	Total
Code	Expenditure Code Title	Contributions	Permits & Fees	State from DOH	Services	Assistance	State from Other	DOH	Other	Balance/ Other	Expenditures
562.10	FPHS Epidemiology & Surveillance										
562.11	FPHS Community Health Assessment										
562.12	FPHS Emergency Prepardness and Response	1,344		71,478	34,571			69,495		294,304	471,192
562.13	FPHS Communication				1,112						1,112
562.14	FPHS Policy Development and Support								10,646	(378)	10,268
562.15	FPHS Community Partnership Development				5,068						5,068
562.16	FPHS Business Competencies				42,206						42,206
562.17	FPHS Technology				11,890						11,890
562.20	FPHS CD Data & Planning				357						357
562.21	FPHS Promote Immunizations				3,728						3,728
562.22	Immunizations - Vaccine for Children (VFC)						8,101				8,101
562.23	FPHS Disease Investigation - Tuberculosis (TB)		123		505				5		633
562.24	FPHS Disease Investigation - Hepatitis C				69						69
562.25	FPHS Disease Investigation - Syphilis, Gonorrhe	a and HIV			97						97
562.26	FPHS Disease Investigation - STD (other)								74		74
562.27	FPHS Disease Investigation - VPD										
562.28	FPHS Disease Investigation - Enteric										
562.29	FPHS Disease Investigation - General CD				177						177
562.30	Needle Exchange										
562.40	FPHS EPH Data & Planning				220						220
562.41	FPHS Food		22,782							(8,660)	14,122
562.42	FPHS Recreational Water										
562.43	FPHS Drinking Water Quality										
562.44	FPHS On-Site Wastewater										
562.45	FPHS Solid and Hazardous Waste										
562.46	FPHS Schools										
562.47	FPHS Temporary Worker Housing										
562.48	FPHS Transient Accommodations										
562.49	FPHS Smoking in Public Places										
562.50	FPHS Other EPH Outbreak Investigations not ca	ptured									
562.51	FPHS Zoonoites (includes vectors)										
562.52	FPHS Radiation										
562.53	FPHS Land Use Planning										
562.54	Indoor Air (including asthma prevention)										
562.55	Outdoor Air										
562.56	Hazardous Chemicals and Other Substances and	Sites									
562.57	Lead										
562.58	Enviornmental Health Other										
562.60	FPHS MCH Data & Planning										
562.61	Population-based maternal, child, adolescent and	l family health						7,875		(3,972)	3,903
562.62	Women, Infant & Children (WIC)						4,680	32,240			36,920
	MCH Home Visiting										
	FPHS Chronic Disease, Injury & Violence Preve	ntion Data & Plan	_		169						169
562	Public Health Sub-Total	0	22,905	71,478	100,168		12,782	109,610	10,725	0	327,667

#### Expenditures by Expenditure Code and Revenue Source 2020 SKAMANIA

OFM Ap	ril 2020 Population Estimate	11,604									
FTE Cou	nt								Basi	is of Accounting:	Cash
		Lo	ocal	State Federal			Other				
Exp. Code	Expenditure Code Title	Local Government Contributions	Licenses, Permits & Fees	State from DOH	Foundational Public Health Services	County Public Health Assistance	State from Other	Federal through DOH	Federal from Other	Misc/Fund Balance/ Other	Total Expenditures
562.71	Chronic Disease Prevention	-					53				
562.72	Tobacco and Vapor Prevention and Education										
562.73	Marijuana Prevention										
562.74	Violence & Injury Prevention										
562.75	Suicide Prevention and Outreach										
562.76	Substance Use Disorder Prevention and Outreach	h									
562.80	FPHS Access/Linkage with medical, Oral and Bo	ehavioral Health (	Care Services Dat	a & Planning							
562.81	Children with Special Health Care Needs (CSHC	CN)						4,140			
562.82	Oral Health										
562.83	Clinical Services - Immunizations		3,235				29,864		976		
562.84	Clinical Services - Communicable Disease		8,447						8,901	(13,326)	
562.85	Clical Services - Chronic Disease										
562.86	Clinical Services - Family Planning - NonTitle X	ζ	1,612	21,392					3,174	(2,997)	23,181
562.87	Clinical Services - Family Planning - Title X										
562.88	Clinical Services - Other						409				409
562.90	FPHS Vital Records		697		6,230						6,927
562.91	FPHS Laboratory - Centeralized										
562.92	FPHS Laboratory										
562.93	Lab - Other/Non-FPHS										
562.94	Pharmacy (for expenditures not already captured	in a program cod	le e.g. TB, Opioid	Use Disorder, etc	:.)						
500.00	Other Classified Expenditures										

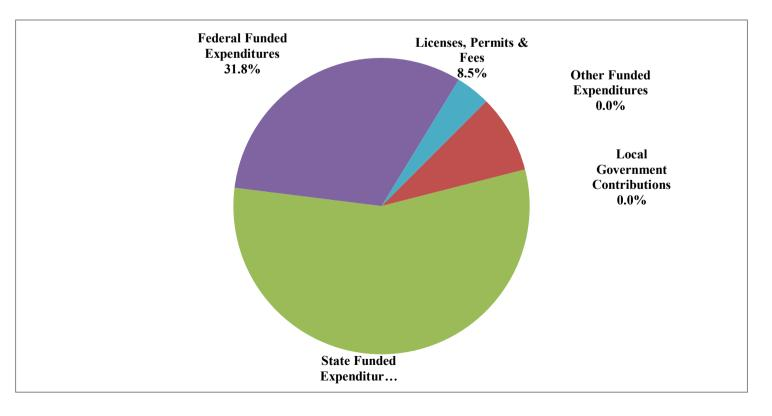
106,398

92,870

36,896

EXPENDITURE SI	J <b>MMARY</b>	
	Amount	Percentage
Local		
Local Government Contributions		
Licenses, Permits & Fees	36,896	9.2%
Local Funded Expenditures	36,896	9.2%
State		
State from DOH	92,870	23.2%
Foundational Public Health Services	106,398	26.6%
County Public Health Assistance		
State from Other	43,108	10.8%
State Funded Expenditures	242,376	60.5%
Federal		
Federal through DOH	113,750	28.4%
Federal from Other	23,776	5.9%
Federal Funded Expenditures	137,526	34.3%
Misc/Fund Balance/Other		
Other Funded Expenditures	(16,323)	-4.1%
Total	400,475	100.0%

Total



43,108

113,750

23,776

(16,323)

#### **Expenditure Source** Expenditure Code and Revenue Source 2020 **SNOHOMISH**

**OFM April 2020 Population Estimate** 

827,957

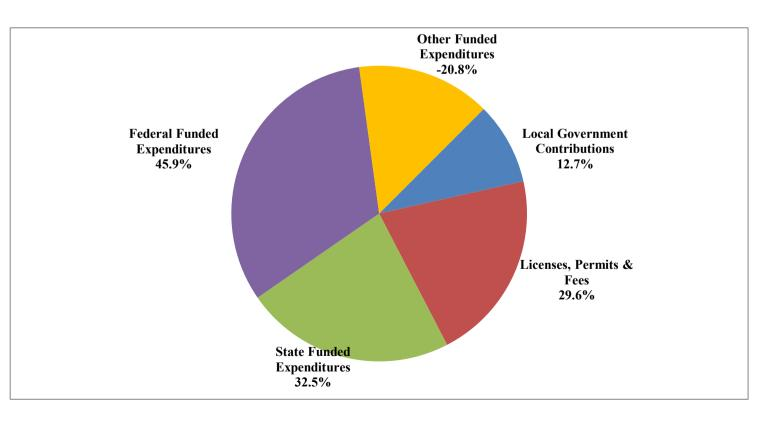
FTE Cou	nt	135.7		Basis of Accounting:							Accrual
		Lo	cal		Sta	ate		Fed	eral	Other	
Exp. Code	Expenditure Code Title	Local Government Contributions	Licenses, Permits & Fees	State from DOH	Foundational Public Health Services	County Public Health Assistance	State from Other	Federal through DOH	Federal from Other	Misc/Fund Balance/ Other	Total Expenditures
562.10	FPHS Epidemiology & Surveillance										
562.11	FPHS Community Health Assessment	1,138,543	930	200,000		311,934			46,336	(1,450,678)	247,065
562.12	FPHS Emergency Prepardness and Response			1,300,000		831,528		6,565,448		(305,990)	8,390,986
562.13	FPHS Communication									Ì	
562.14	FPHS Policy Development and Support										
562.15	FPHS Community Partnership Development					3,407			983	(2,709)	1,681
562.16	FPHS Business Competencies										
562.17	FPHS Technology										
562.20	FPHS CD Data & Planning										
562.21	FPHS Promote Immunizations										
562.22	Immunizations - Vaccine for Children (VFC)										
562.23	FPHS Disease Investigation - Tuberculosis (TB)	1,038,517	63,882						103,101	8	1,205,508
562.24	FPHS Disease Investigation - Hepatitis C										
562.25	FPHS Disease Investigation - Syphilis, Gonorrhe	a and HIV		93,983	95,289	45,786		115,467		(23,199)	327,326
562.26	FPHS Disease Investigation - STD (other)				190,589				64,315		254,904
562.27	FPHS Disease Investigation - VPD										
562.28	FPHS Disease Investigation - Enteric										
562.29	FPHS Disease Investigation - General CD	1	28,650		305,561	262,478		44,029		(132,994)	507,725
562.30	Needle Exchange										
562.40	FPHS EPH Data & Planning										
562.41	FPHS Food		2,681,834							(327,629)	2,354,205
562.42	FPHS Recreational Water			6,660		7,354				(3,726)	10,288
562.43	FPHS Drinking Water Quality		124,677			90,772	23,200			(45,993)	192,656
562.44	FPHS On-Site Wastewater	4,995	1,389,909	45,000		222,477				(112,726)	1,549,655
562.45	FPHS Solid and Hazardous Waste		675,648				199,144			(427,601)	447,191
562.46	FPHS Schools										
562.47	FPHS Temporary Worker Housing										
562.48	FPHS Transient Accommodations										
562.49	FPHS Smoking in Public Places										
562.50	FPHS Other EPH Outbreak Investigations not ca	ptured									
562.51	FPHS Zoonoitcs (includes vectors)										
562.52	FPHS Radiation										
562.53	FPHS Land Use Planning										
562.54	Indoor Air (including asthma prevention)		296,056							(87,083)	208,973
562.55	Outdoor Air										
562.56	Hazardous Chemicals and Other Substances and	Sites									
562.57	Lead										
562.58	Enviornmental Health Other										
562.60	FPHS MCH Data & Planning										
562.61	Population-based maternal, child, adolescent and	family health	290			368,800			271,430	(233,088)	407,432
562.62	Women, Infant & Children (WIC)					196,713		501,373		(99,672)	598,414
562.63	MCH Home Visiting										
562.70	FPHS Chronic Disease, Injury & Violence Preve										
562	Public Health Sub-Total	2,182,056	5,261,876	1,645,643	591,439	2,341,249	222,344	7,226,317	486,165	(3,253,080)	16,704,009

#### Expenditures by Expenditure Code and Revenue Source 2020 SNOHOMISH

OFM April 2020 Population Estimate 827,957
FTE Count 135.7

FTE Cou	nt	135.7							Basi	is of Accounting:	Accrual
		Lo	cal		St	ate		Fed	eral	Other	
Exp. Code	Expenditure Code Title	Local Government Contributions	Licenses, Permits & Fees	State from DOH	Foundational Public Health Services	County Public Health Assistance	State from Other	Federal through DOH	Federal from Other	Misc/Fund Balance/ Other	Total Expenditures
562.72	Tobacco and Vapor Prevention and Education			170,570		439,605		33,927	1,087	(222,742)	422,447
562.73	Marijuana Prevention			,					,		,
562.74	Violence & Injury Prevention					136,351		254,037	137,150	(69,087)	
562.75	Suicide Prevention and Outreach										
562.76	Substance Use Disorder Prevention and Outreach	h									
562.80	FPHS Access/Linkage with medical, Oral and Bo	ehavioral Health (	Care Services Data	a & Planning							
562.81	Children with Special Health Care Needs (CSHC	CN)	325	6,155		70,726			233,677	(45,388)	
562.82	Oral Health					19,858			48,730	(15,792)	
562.83	Clinical Services - Immunizations				90,703	135,109		2,868	282,292	(178,469)	
562.84	Clinical Services - Communicable Disease										
562.85	Clical Services - Chronic Disease										
562.86	Clinical Services - Family Planning - NonTitle X	<u> </u>									
562.87	Clinical Services - Family Planning - Title X										
562.88	Clinical Services - Other	228,800				2,424			700	(1,928)	229,996
562.90	FPHS Vital Records		343,483			287,969				(145,910)	485,542
562.91	FPHS Laboratory - Centeralized										
562.92	FPHS Laboratory										
562.93	Lab - Other/Non-FPHS										
562.94	Pharmacy (for expenditures not already captured	in a program cod	e e.g. TB, Opioid	Use Disorder, etc	·.)						
500.00	Other Classified Expenditures										
	Total	2,410,856	5,605,684	1,822,368	682,142	3,433,291	222,344	7,517,149	1,189,801	(3,932,396)	18,951,239

EXPENDITURE SU	JMMARY	
	Amount	Percentage
Local		
Local Government Contributions	2,410,856	12.7%
Licenses, Permits & Fees	5,605,684	29.6%
Local Funded Expenditures	8,016,540	42.3%
State		
State from DOH	1,822,368	9.6%
Foundational Public Health Services	682,142	3.6%
County Public Health Assistance	3,433,291	18.1%
State from Other	222,344	1.2%
State Funded Expenditures	6,160,145	32.5%
Federal		
Federal through DOH	7,517,149	39.7%
Federal from Other	1,189,801	6.3%
Federal Funded Expenditures	8,706,950	45.9%
Misc/Fund Balance/Other		
Other Funded Expenditures	(3,932,396)	-20.8%
Total	18,951,239	100.0%



#### Expenditures by Expenditure Code and Revenue Source 2020 SPOKANE

**OFM April 2020 Population Estimate** 

539,339

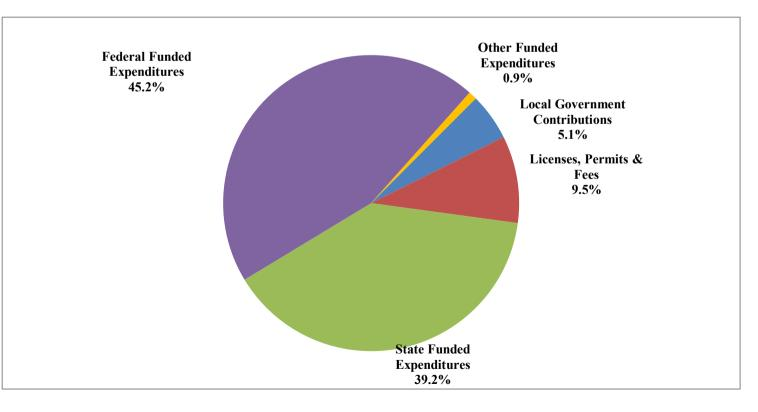
287.0 **FTE Count Basis of Accounting:** Accrual Local State Federal Other Foundational County Public Loca Exp. Licenses, Public Health Health Federal through Federal from Misc/Fund Total Government Contributions Permits & Fees State from DOH Assistance State from Other DOH Other Balance/ Other Expenditures Code Services Expenditure Code Title 562.10 FPHS Epidemiology & Surveillance 133,951 104,820 69,438 3,841,565 4,149,773 562.11 FPHS Community Health Assessment 113,838 121,341 310,031 191,638 13.325 750,174 562.12 1,337,862 2,500 FPHS Emergency Prepardness and Response 669 1,341,031 562.13 146,407 329,474 FPHS Communication 475,881 562.14 18,093 18,093 FPHS Policy Development and Support 562.15 FPHS Community Partnership Development 43,816 981 44,797 562.16 FPHS Business Competencies 747,703 1,407 288,293 179,053 206,762 1,423,218 562.17 FPHS Technology 1,176,062 1,176,062 562.20 FPHS CD Data & Planning 123,764 94,107 217,871 562.21 **FPHS Promote Immunizations** 2,250 217,799 220,049 562.22 Immunizations - Vaccine for Children (VFC) 246 116,767 117,013 562.23 190,159 109 17,583 FPHS Disease Investigation - Tuberculosis (TB) 207,851 562.24 FPHS Disease Investigation - Hepatitis C 173,125 173,125 562.25 FPHS Disease Investigation - Syphilis, Gonorrhea and HIV 231,360 1,175,074 108,101 254,608 2,062 272,785 207,025 2,251,615 562.26 FPHS Disease Investigation - STD (other) 562.27 FPHS Disease Investigation - VPD 562.28 FPHS Disease Investigation - Enteric 2.832.315 562.29 410,270 3,002,408 6,244,993 FPHS Disease Investigation - General CD 562.30 Needle Exchange 562.40 FPHS EPH Data & Planning 562.41 FPHS Food 1,356,050 1,356,050 562.42 50,197 131 202,283 FPHS Recreational Water 151,955 562.43 FPHS Drinking Water Quality 562.44 FPHS On-Site Wastewater 1,089,847 1,089,847 562.45 263,325 FPHS Solid and Hazardous Waste 314,726 578,051 562.46 FPHS Schools 36,740 137,150 173,890 562.47 FPHS Temporary Worker Housing 562.48 FPHS Transient Accommodations 562.49 FPHS Smoking in Public Places 562.50 FPHS Other EPH Outbreak Investigations not captured 562.51 FPHS Zoonoitcs (includes vectors) 361,574 699 362,273 562.52 FPHS Radiation 562.53 83,480 FPHS Land Use Planning 6,502 89,982 562.54 Indoor Air (including asthma prevention) 562.55 Outdoor Air 562.56 Hazardous Chemicals and Other Substances and Sites 562.57 Lead Enviornmental Health Other 101,094 458 101,552 562.58 562.60 FPHS MCH Data & Planning 562.61 Population-based maternal, child, adolescent and 70,094 260,219 330,313 1,829,060 562.62 Women, Infant & Children (WIC) 6,046 8,253 1,843,359 433,030 805,544 1,634,530 562.63 MCH Home Visiting 208,490 76,629 110,837 562.70 FPHS Chronic Disease, Injury & Violence Prevention Data & Planning 1,778,599 3,482,521 1,175,773 754,317 2,877,318 698,417 6,812,658 8,653,314 340,758 26,573,675 562 **Public Health Sub-Total** Chronic Disease Prevention 280,721 52,514 435,369 1,748,446 11,009

## Expenditures by Expenditure Code and Revenue Source 2020 SPOKANE

OFM April 2020 Population Estimate 539,339
ETF Count 287.0

FTE Cou	nt	287.0							Basi	is of Accounting:	Accrual
		Lo	cal			ate		Fed	leral	Other	
Exp. Code	Expenditure Code Title	Local Government Contributions	Licenses, Permits & Fees	State from DOH	Foundational Public Health Services	County Public Health Assistance	State from Other	Federal through DOH	Federal from Other	Misc/Fund Balance/ Other	Total Expenditures
562.72	Tobacco and Vapor Prevention and Education	8,780		93,371				33,877			136,028
562.73	Marijuana Prevention	9,316		298,755							
562.74	Violence & Injury Prevention	7,742	2,231	13,001					20,626		
562.75	Suicide Prevention and Outreach										
562.76	Substance Use Disorder Prevention and Outreach	1									
562.80	FPHS Access/Linkage with medical, Oral and Be	ehavioral Health C	Care Services Data	a & Planning							
562.81	Children with Special Health Care Needs (CSHC	CN)	77				9,927,009	55,196	588,614		
562.82	Oral Health						21,500		23,058	18,595	
562.83	Clinical Services - Immunizations										
562.84	Clinical Services - Communicable Disease										
562.85	Clical Services - Chronic Disease										
562.86	Clinical Services - Family Planning - NonTitle X										
562.87	Clinical Services - Family Planning - Title X										
562.88	Clinical Services - Other										
562.90	FPHS Vital Records		381,712								381,712
562.91	FPHS Laboratory - Centeralized										
562.92	FPHS Laboratory										
562.93	Lab - Other/Non-FPHS										
562.94	Pharmacy (for expenditures not already captured	in a program cod	e e.g. TB, Opioid	Use Disorder, etc	:.)						
500.00	Other Classified Expenditures										
	Total	2,085,158	3,866,541	1,633,414	754,317	2,877,318	10,646,926	7,337,101	11,034,058	370,362	40,605,194

EXPENDITURE SI	UMMARY	
	Amount	Percentage
Local		
Local Government Contributions	2,085,158	5.1%
Licenses, Permits & Fees	3,866,541	9.5%
Local Funded Expenditures	5,951,699	14.7%
State		
State from DOH	1,633,414	4.02%
Foundational Public Health Services	754,317	1.86%
County Public Health Assistance	2,877,318	7.1%
State from Other	10,646,926	26.2%
State Funded Expenditures	15,911,975	39.2%
Federal		
Federal through DOH	7,337,101	18.1%
Federal from Other	11,034,058	27.2%
Federal Funded Expenditures	18,371,158	45.2%
Misc/Fund Balance/Other		
Other Funded Expenditures	370,362	0.9%
Total	40,605,194	100.0%



#### Expenditures by Expenditure Code and Revenue Source 2020 TACOMA-PIERCE

**OFM April 2020 Population Estimate** 

920,393

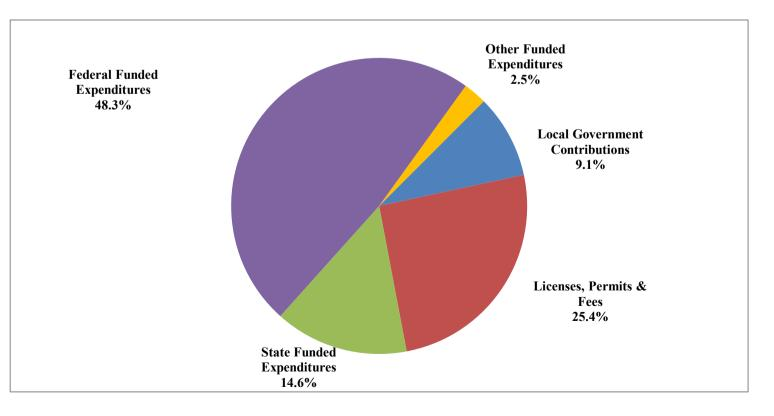
297.6 **FTE Count Basis of Accounting:** Accrual Other Local State Federal Local Foundational County Public Exp. Public Health Federal through Federal from Misc/Fund Total Government Licenses, Health Contributions Permits & Fees State from DOH State from Other DOH Other Balance/ Other Expenditures Code Expenditure Code Title Services Assistance 562.10 FPHS Epidemiology & Surveillance 45,849 136,398 182,247 45,406 59,800 562.11 FPHS Community Health Assessment 2,018 107,224 562.12 163,546 141,052 1,058 3,833,410 14,999,588 47,449 19,186,103 FPHS Emergency Prepardness and Response 562.13 46 111 FPHS Communication 65 562.14 FPHS Policy Development and Support 85,170 93,907 30 179,107 70,822 14,630 11,362 284,883 562.15 FPHS Community Partnership Development 188,069 562.16 FPHS Business Competencies 141,213 1,353,108 196,301 167,875 1,858,497 562.17 146,672 204,008 281 350,961 FPHS Technology 562.20 FPHS CD Data & Planning 562.21 132,497 652,137 191,332 1,176,152 FPHS Promote Immunizations 184,184 16,001 562.22 Immunizations - Vaccine for Children (VFC) 562.23 174,057 201,409 65,413 113,540 554,420 FPHS Disease Investigation - Tuberculosis (TB) 562.24 FPHS Disease Investigation - Hepatitis C 562.25 FPHS Disease Investigation - Syphilis, Gonorrhe 172,244 725 286,721 52,231 102,632 25 614,578 562.26 FPHS Disease Investigation - STD (other) 128,371 47,225 133,931 73 309,600 562.27 FPHS Disease Investigation - VPD 562.28 FPHS Disease Investigation - Enteric 562.29 FPHS Disease Investigation - General CD 245,767 542,519 341,622 16,431 24,801 1,171,140 562.30 Needle Exchange 562.40 FPHS EPH Data & Planning 562.41 FPHS Food 3,607,912 166,883 189,283 3,964,078 562.42 267,576 271,154 4,594 34,103 99,722 120,000 800,646 FPHS Recreational Water 3,497 562.43 FPHS Drinking Water Quality 117,465 457,849 20,000 162,918 101,129 859,361 562.44 25,967 3,727,651 22,097 3,775,716 FPHS On-Site Wastewater 374,853 562.45 FPHS Solid and Hazardous Waste 49,183 820,002 1,244,038 562.46 61,697 12,675 74,372 FPHS Schools 562.47 FPHS Temporary Worker Housing 562.48 FPHS Transient Accommodations 562.49 FPHS Smoking in Public Places 562.50 FPHS Other EPH Outbreak Investigations not captured 562.51 FPHS Zoonoitcs (includes vectors) 181 183 562.52 **FPHS Radiation** 562.53 FPHS Land Use Planning 4,438 4,438 562.54 Indoor Air (including asthma prevention) 562.55 50,000 13,355 63,355 Outdoor Air 142,083 386,598 18,556 562.56 Hazardous Chemicals and Other Substances and 37,251 584,488 562.57 Lead 562.58 391,058 84,816 795,664 Enviornmental Health Other 319,790 562.60 FPHS MCH Data & Planning 493,953 15,975 392,268 18,025 34,082 954,303 196,471 80,000 600,466 103,760 222,682 1,874,059 562.61 Population-based maternal, child, adolescent and 670,680 562.62 Women, Infant & Children (WIC) 70,000 62,000 54,779 4,308 191,087 562.63 MCH Home Visiting 373,513 29,687 216,309 11,162 630,671 562.70 FPHS Chronic Disease, Injury & Violence Prevention Data & Planning Public Health Sub-Total 3,607,695 10,472,788 1,125,685 542,519 2,730,478 1,294,989 5,220,138 15,896,666 900,523 41,791,481 562

## Expenditures by Expenditure Code and Revenue Source 2020 TACOMA-PIERCE

OFM April 2020 Population Estimate 920,393
ETF Count 207.6

FTE Cou	nt	297.6							Basi	is of Accounting:	Accrual
		Lo	cal		St	ate		Fed	leral	Other	
Exp. Code	Expenditure Code Title	Local Government Contributions	Licenses, Permits & Fees	State from DOH	Foundational Public Health Services	County Public Health Assistance	State from Other	Federal through DOH	Federal from Other	Misc/Fund Balance/ Other	Total Expenditures
562.71	Chronic Disease Prevention	107,298				20,738		189,309		224,295	
562.72	Tobacco and Vapor Prevention and Education	1,727		116,094				38,703			156,524
562.73	Marijuana Prevention	1,353		332,214							
562.74	Violence & Injury Prevention	174,196				222,050				385	
562.75	Suicide Prevention and Outreach										
562.76	Substance Use Disorder Prevention and Outreac	101,274									
562.80	FPHS Access/Linkage with medical, Oral and Bo	ehavioral Health C	Care Services Data	a & Planning							
562.81	Children with Special Health Care Needs (CSHC	CN)									
562.82	Oral Health	43,515	142			55,990	27,750		27,750	30	
562.83	Clinical Services - Immunizations										
562.84	Clinical Services - Communicable Disease										
562.85	Clical Services - Chronic Disease										
562.86	Clinical Services - Family Planning - NonTitle X										
562.87	Clinical Services - Family Planning - Title X										
562.88	Clinical Services - Other										
562.90	FPHS Vital Records		757,648								757,648
562.91	FPHS Laboratory - Centeralized										
562.92	FPHS Laboratory										
562.93	Lab - Other/Non-FPHS										
562.94	Pharmacy (for expenditures not already captured	in a program cod	e e.g. TB, Opioid	Use Disorder, etc	:.)						
500.00	Other Classified Expenditures										
	Total	4,037,058	11,230,578	1,573,993	542,519	3,029,255	1,322,739	5,448,151	15,924,416	1,125,233	44,233,942

EXPENDITURE SU	JMMARY	
	Amount	Percentage
Local		
Local Government Contributions	4,037,058	9.1%
Licenses, Permits & Fees	11,230,578	25.4%
Local Funded Expenditures	15,267,636	34.5%
State		
State from DOH	1,573,993	3.6%
Foundational Public Health Services	542,519	1.2%
County Public Health Assistance	3,029,255	6.8%
State from Other	1,322,739	3.0%
State Funded Expenditures	6,468,506	14.6%
Federal		
Federal through DOH	5,448,151	12.3%
Federal from Other	15,924,416	36.0%
Federal Funded Expenditures	21,372,567	48.3%
Misc/Fund Balance/Other		
Other Funded Expenditures	1,125,233	2.5%
Total	44,233,942	100.0%



#### Expenditures by Expenditure Code and Revenue Source 2020 THURSTON

**OFM April 2020 Population Estimate** 

294,793

**FTE Count** 83.6 **Basis of Accounting:** Accrual Local Other State Federal Local Foundational County Public Exp. Federal through Public Health Federal from Misc/Fund Total Government Licenses, Health Contributions Permits & Fees State from DOH Services State from Other DOH Other Balance/ Other Expenditures Code Expenditure Code Title Assistance 562.10 FPHS Epidemiology & Surveillance 562.11 FPHS Community Health Assessment 562.12 FPHS Emergency Prepardness and Response 562.13 FPHS Communication 562.14 FPHS Policy Development and Support 562.15 FPHS Community Partnership Development 562.16 FPHS Business Competencies FPHS Technology 562.17 562.20 FPHS CD Data & Planning 562.21 FPHS Promote Immunizations 562.22 Immunizations - Vaccine for Children (VFC) 562.23 FPHS Disease Investigation - Tuberculosis (TB) 562.24 FPHS Disease Investigation - Hepatitis C 562.25 FPHS Disease Investigation - Syphilis, Gonorrhea and HIV 562.26 FPHS Disease Investigation - STD (other) 562.27 FPHS Disease Investigation - VPD 562.28 FPHS Disease Investigation - Enteric 562.29 FPHS Disease Investigation - General CD 562.30 Needle Exchange 562.40 FPHS EPH Data & Planning 562.41 FPHS Food 562.42 FPHS Recreational Water 562.43 FPHS Drinking Water Quality 562.44 FPHS On-Site Wastewater 562.45 FPHS Solid and Hazardous Waste 562.46 FPHS Schools 562.47 FPHS Temporary Worker Housing 562.48 FPHS Transient Accommodations 562.49 FPHS Smoking in Public Places 562.50 FPHS Other EPH Outbreak Investigations not captured 562.51 FPHS Zoonoitcs (includes vectors) 562.52 FPHS Radiation 562.53 FPHS Land Use Planning 562.54 Indoor Air (including asthma prevention) 562.55 Outdoor Air Hazardous Chemicals and Other Substances and Sites 562.56 562.57 Lead 562.58 Enviornmental Health Other 562.60 FPHS MCH Data & Planning Population-based maternal, child, adolescent and family health 562.61 562.62 Women, Infant & Children (WIC) 562.63 MCH Home Visiting 562.70 FPHS Chronic Disease, Injury & Violence Prevention Data & Planning 562 **Public Health Sub-Total** 

# Expenditures by Expenditure Code and Revenue Source 2020 THURSTON

OFM April 2020 Population Estimate 294,793

FTE Cou	nt	83.6							Basi	is of Accounting:	Accrual
		Lo	cal		Sta	ate		Fed	eral	Other	
Exp. Code	Expenditure Code Title	Local Government Contributions	Licenses, Permits & Fees	State from DOH	Foundational Public Health Services	County Public Health Assistance	State from Other	Federal through DOH	Federal from Other	Misc/Fund Balance/ Other	Total Expenditures
562.72	Tobacco and Vapor Prevention and Education										
562.73	Marijuana Prevention										
562.74	Violence & Injury Prevention										
562.75	Suicide Prevention and Outreach										
562.76	Substance Use Disorder Prevention and Outreach	1									
562.80	FPHS Access/Linkage with medical, Oral and Be	ehavioral Health (	Care Services Data	a & Planning							
562.81	Children with Special Health Care Needs (CSHC	CN)									
562.82	Oral Health										
562.83	Clinical Services - Immunizations										
562.84	Clinical Services - Communicable Disease										
562.85	Clical Services - Chronic Disease										
562.86	Clinical Services - Family Planning - NonTitle X										
562.87	Clinical Services - Family Planning - Title X										
562.88	Clinical Services - Other										
562.90	FPHS Vital Records										
562.91	FPHS Laboratory - Centeralized										
562.92	FPHS Laboratory										
562.93	Lab - Other/Non-FPHS										
562.94	Pharmacy (for expenditures not already captured										
500.00	Other Classified Expenditures										
	Total										

EXPENDITURE SU	MMARY	
	Amount	Percentage
Local		
Local Government Contributions		#DIV/0!
Licenses, Permits & Fees		#DIV/0!
Local Funded Expenditures		#DIV/0!
State		
State from DOH		#DIV/0!
Foundational Public Health Services		#DIV/0!
County Public Health Assistance		#DIV/0!
State from Other		#DIV/0!
State Funded Expenditures		#DIV/0!
Federal		
Federal through DOH		#DIV/0!
Federal from Other		#DIV/0!
Federal Funded Expenditures		#DIV/0!
Misc/Fund Balance/Other		
Other Funded Expenditures		#DIV/0!
Total		#DIV/0!

Licenses, Permits &	
Fees	
0.0%	
0.070	Federal Funded
	Expenditures
Local Government	0.0%
Contributions	
0.0%	Other Funded
	Expenditures
	0.0%
	State Funded
	Expenditures
	0.0%

#### **Expenditures by Expenditure Code and Revenue Source 2020**

#### **WAHKIAKUM**

**OFM April 2020 Population Estimate** 

4,422

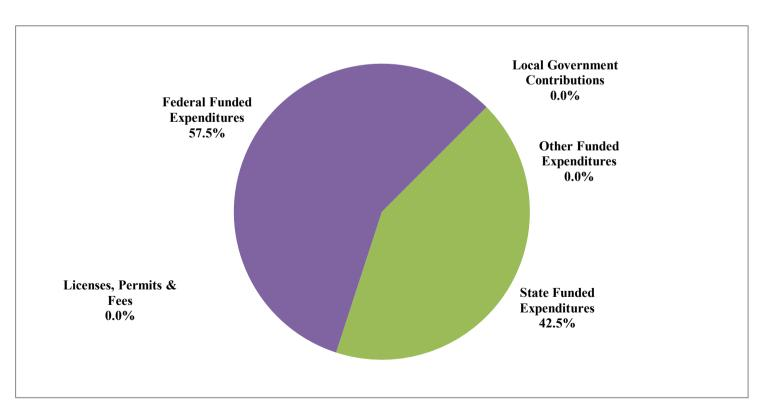
**FTE Count** 5.6 **Basis of Accounting:** Cash Local Other State Federal Local Foundational County Public Public Health Exp. Federal through Federal from Misc/Fund Total Government Licenses, Health Contributions Permits & Fees State from DOH Services State from Other DOH Other Balance/ Other Expenditures Code Expenditure Code Title Assistance 562.10 FPHS Epidemiology & Surveillance 129,000 129,000 562.11 FPHS Community Health Assessment 562.12 17,321 17,321 FPHS Emergency Prepardness and Response 562.13 FPHS Communication 562.14 FPHS Policy Development and Support 562.15 FPHS Community Partnership Development 562.16 FPHS Business Competencies FPHS Technology 562.17 562.20 FPHS CD Data & Planning 562.21 FPHS Promote Immunizations 562.22 Immunizations - Vaccine for Children (VFC) 562.23 FPHS Disease Investigation - Tuberculosis (TB) 562.24 FPHS Disease Investigation - Hepatitis C 562.25 FPHS Disease Investigation - Syphilis, Gonorrhea and HIV 562.26 FPHS Disease Investigation - STD (other) 562.27 FPHS Disease Investigation - VPD 562.28 FPHS Disease Investigation - Enteric 562.29 FPHS Disease Investigation - General CD 562.30 Needle Exchange 562.40 FPHS EPH Data & Planning 562.41 FPHS Food 28,066 28,066 562.42 FPHS Recreational Water 562.43 FPHS Drinking Water Quality 562.44 FPHS On-Site Wastewater 562.45 FPHS Solid and Hazardous Waste 562.46 FPHS Schools 562.47 FPHS Temporary Worker Housing 562.48 FPHS Transient Accommodations 562.49 FPHS Smoking in Public Places 562.50 FPHS Other EPH Outbreak Investigations not captured 562.51 FPHS Zoonoitcs (includes vectors) 562.52 FPHS Radiation 562.53 FPHS Land Use Planning 562.54 Indoor Air (including asthma prevention) 562.55 Outdoor Air Hazardous Chemicals and Other Substances and Sites 562.56 562.57 Lead 562.58 Enviornmental Health Other 562.60 FPHS MCH Data & Planning Population-based maternal, child, adolescent and family health 25,966 562.61 25,966 562.62 Women, Infant & Children (WIC) 27,193 27,193 562.63 MCH Home Visiting 562.70 FPHS Chronic Disease, Injury & Violence Prevention Data & Planning **Public Health Sub-Total** 129,000 98,546 227,546 562

#### Expenditures by Expenditure Code and Revenue Source 2020 WAHKIAKUM

**OFM April 2020 Population Estimate** 

FTE Cou	int	5.6							Basi	is of Accounting:	Cash
		Lo	ocal		St	ate		Fed	eral	Other	
Exp. Code	Expenditure Code Title	Local Government Contributions	Licenses, Permits & Fees	State from DOH	Foundational Public Health Services	County Public Health Assistance	State from Other	Federal through DOH	Federal from Other	Misc/Fund Balance/ Other	Total Expenditures
562.72	Tobacco and Vapor Prevention and Education			29,215							29,215
562.73	Marijuana Prevention			6,921				75,915			
562.74	Violence & Injury Prevention										
562.75	Suicide Prevention and Outreach										
562.76	Substance Use Disorder Prevention and Outreach	h									
562.80	FPHS Access/Linkage with medical, Oral and Bo	ehavioral Health (	Care Services Data	a & Planning							
562.81	Children with Special Health Care Needs (CSHC	CN)									
562.82	Oral Health										
562.83	Clinical Services - Immunizations										
562.84	Clinical Services - Communicable Disease										
562.85	Clical Services - Chronic Disease										
562.86	Clinical Services - Family Planning - NonTitle X										
562.87	Clinical Services - Family Planning - Title X										
562.88	Clinical Services - Other										
562.90	FPHS Vital Records										
562.91	FPHS Laboratory - Centeralized										
562.92	FPHS Laboratory										
562.93	Lab - Other/Non-FPHS										
562.94	Pharmacy (for expenditures not already captured										
500.00	Other Classified Expenditures										
	Total			0	129,000			174,461			303,461

EXPENDITURE SUMMARY						
	Amount	Percentage				
Local						
Local Government Contributions						
Licenses, Permits & Fees						
Local Funded Expenditures						
State						
State from DOH	0					
Foundational Public Health Services	129,000	42.5%				
County Public Health Assistance						
State from Other						
State Funded Expenditures	129,000	42.5%				
Federal						
Federal through DOH	174,461	57.5%				
Federal from Other						
Federal Funded Expenditures	174,461	57.5%				
Misc/Fund Balance/Other						
Other Funded Expenditures						
Total	303,461	100.0%				



#### **Expenditures by Expenditure Code and Revenue Source 2020**

#### **WALLA WALLA**

**OFM April 2020 Population Estimate** 

62,584

45.0 **FTE Count Basis of Accounting:** Accrual Other Local State Federal Local Foundational County Public Exp. Licenses, Public Health Federal through Federal from Misc/Fund Total Government Health Balance/ Other Contributions Permits & Fees State from DOH Services Assistance State from Other DOH Other Expenditures Code Expenditure Code Title 562.10 FPHS Epidemiology & Surveillance 1,800 6,000 15,000 22,800 562.11 FPHS Community Health Assessment 562.12 39,088 39,088 FPHS Emergency Prepardness and Response 562.13 20,000 420 25,420 FPHS Communication 5,000 562.14 FPHS Policy Development and Support 2,500 150,000 152,500 562.15 2,500 35,000 62,500 FPHS Community Partnership Development 25,000 562.16 FPHS Business Competencies 37,582 10,000 20,000 5,847 73,429 562.17 FPHS Technology 562.20 FPHS CD Data & Planning 562.21 2,800 2,800 FPHS Promote Immunizations 562.22 Immunizations - Vaccine for Children (VFC) 6,000 6,000 FPHS Disease Investigation - Tuberculosis (TB) 562.23 3,000 3,000 562.24 FPHS Disease Investigation - Hepatitis C 1,500 1,500 562.25 FPHS Disease Investigation - Syphilis, Gonorrhea and HIV 12,000 12,000 562.26 FPHS Disease Investigation - STD (other) 12,000 12,000 562.27 FPHS Disease Investigation - VPD 562.28 FPHS Disease Investigation - Enteric 562.29 FPHS Disease Investigation - General CD 4,000 1,306,539 1,310,539 562.30 Needle Exchange 562.40 FPHS EPH Data & Planning 562.41 FPHS Food 2,280 252,708 5,000 259,988 562.42 FPHS Recreational Water 22,075 3,000 25,075 562.43 FPHS Drinking Water Quality 20,000 4,000 24,000 562.44 FPHS On-Site Wastewater 90,000 90,000 5,000 562.45 FPHS Solid and Hazardous Waste 5,000 562.46 FPHS Schools 1,600 1,600 562.47 FPHS Temporary Worker Housing 562.48 FPHS Transient Accommodations 562.49 FPHS Smoking in Public Places 562.50 FPHS Other EPH Outbreak Investigations not captured 562.51 FPHS Zoonoitcs (includes vectors) 562.52 FPHS Radiation 562.53 2,900 2,900 FPHS Land Use Planning 562.54 Indoor Air (including asthma prevention) 562.55 Outdoor Air Hazardous Chemicals and Other Substances and Sites 562.56 562.57 Lead 562.58 3,510 3,510 Enviornmental Health Other 562.60 FPHS MCH Data & Planning Population-based maternal, child, adolescent and family health 75,500 75,500 562.61 562.62 Women, Infant & Children (WIC) 153,700 153,700 562.63 MCH Home Visiting 29,944 29,944 562.70 FPHS Chronic Disease, Injury & Violence Prevention Data & Planning **Public Health Sub-Total** 43,372 401,027 20,000 81,500 230,000 5,847 1,502,546 110,500 2,394,792 562

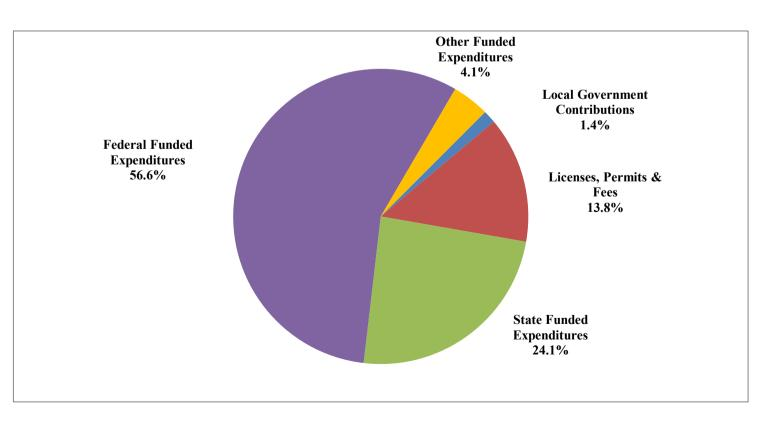
### Expenditures by Expenditure Code and Revenue Source 2020

### WALLA WALLA

OFM April 2020 Population Estimate 62,584
ETE Count 45.0

FTE Cou	nt	45.0							Basi	s of Accounting:	Accrual
		Lo	ocal		Sta	ate		Fed	leral	Other	
Exp. Code	Expenditure Code Title	Local Government Contributions	Licenses, Permits & Fees	State from DOH	Foundational Public Health Services	County Public Health Assistance	State from Other	Federal through DOH	Federal from Other	Misc/Fund Balance/ Other	Total Expenditures
562.71	Chronic Disease Prevention							45,982	12,469		
562.72	Tobacco and Vapor Prevention and Education			174,889							174,889
562.73	Marijuana Prevention										
562.74	Violence & Injury Prevention					16,125	42,124		4,061		
562.75	Suicide Prevention and Outreach						53,740			15,049	
562.76	Substance Use Disorder Prevention and Outreach	h					31,480		91,546		
562.80	FPHS Access/Linkage with medical, Oral and Bo	ehavioral Health (	Care Services Data	a & Planning	4,500	10,000			24,384		
562.81	Children with Special Health Care Needs (CSHC	CN)						49,979			
562.82	Oral Health					15,000	12,704		12,704		
562.83	Clinical Services - Immunizations				4,000	20,000					
562.84	Clinical Services - Communicable Disease				10,000						
562.85	Clical Services - Chronic Disease										
562.86	Clinical Services - Family Planning - NonTitle X										
562.87	Clinical Services - Family Planning - Title X										
562.88	Clinical Services - Other										
562.90	FPHS Vital Records		25,635			11,048					36,683
562.91	FPHS Laboratory - Centeralized										
562.92	FPHS Laboratory										
562.93	Lab - Other/Non-FPHS										
562.94	Pharmacy (for expenditures not already captured	l in a program cod	le e.g. TB, Opioid	Use Disorder, etc	:.)						
500.00	Other Classified Expenditures										
	Total	43,372	426,662	194,889	100,000	302,173	145,894	1,598,508	145,164	125,549	3,082,211

EXPENDITURE SI	JMMARY	
	Amount	Percentage
Local		
Local Government Contributions	43,372	1.4%
Licenses, Permits & Fees	426,662	13.8%
Local Funded Expenditures	470,034	15.2%
State		
State from DOH	194,889	6.3%
Foundational Public Health Services	100,000	3.2%
County Public Health Assistance	302,173	9.8%
State from Other	145,894	4.7%
State Funded Expenditures	742,956	24.1%
Federal		
Federal through DOH	1,598,508	51.9%
Federal from Other	145,164	4.7%
Federal Funded Expenditures	1,743,672	56.6%
Misc/Fund Balance/Other		
Other Funded Expenditures	125,549	4.1%
Total	3,082,211	100.0%



## Expenditures by Expenditure Code and Revenue Source 2020 WHATCOM

**OFM April 2020 Population Estimate** 

226,847

108.9 **FTE Count Basis of Accounting:** Accrual Other Local State Federal Local Foundational County Public Exp. Public Health Federal through Federal from Misc/Fund Total Government Licenses, Health Contributions Permits & Fees State from DOH Assistance State from Other DOH Other Balance/ Other Expenditures Code Expenditure Code Title Services 562.10 FPHS Epidemiology & Surveillance 28,871 30,182 59,053 562.11 FPHS Community Health Assessment 562.12 60,117 60,117 FPHS Emergency Prepardness and Response 562.13 FPHS Communication 562.14 FPHS Policy Development and Support 562.15 FPHS Community Partnership Development 562.16 FPHS Business Competencies 181,907 330,725 512,632 562.17 FPHS Technology 562.20 11,065 FPHS CD Data & Planning 31,807 42,872 562.21 24,765 FPHS Promote Immunizations 24,765 562.22 Immunizations - Vaccine for Children (VFC) 562.23 309,734 309,734 FPHS Disease Investigation - Tuberculosis (TB) 562.24 FPHS Disease Investigation - Hepatitis C 562.25 FPHS Disease Investigation - Syphilis, Gonorrhea and HIV 562.26 FPHS Disease Investigation - STD (other) 562.27 FPHS Disease Investigation - VPD 562.28 FPHS Disease Investigation - Enteric 7,145 7,145 562.29 FPHS Disease Investigation - General CD 343,241 287,918 6,998,439 92,634 7,722,232 2,858 562.30 Needle Exchange 401 105,488 108,747 562.40 FPHS EPH Data & Planning 39 118,667 118,706 562.41 FPHS Food 358,197 12,109 370,306 562.42 FPHS Recreational Water 19,023 5,953 4,175 29,151 562.43 FPHS Drinking Water Quality 53,502 12,550 66,052 562.44 FPHS On-Site Wastewater 549,490 3,179 552,669 1,174,729 137,049 562.45 FPHS Solid and Hazardous Waste 396,188 31,399 1,739,365 2,843 562.46 FPHS Schools 2,843 562.47 FPHS Temporary Worker Housing 562.48 FPHS Transient Accommodations 562.49 FPHS Smoking in Public Places 562.50 FPHS Other EPH Outbreak Investigations not captured 3,985 3,985 562.51 FPHS Zoonoitcs (includes vectors) 756 673 1,429 562.52 FPHS Radiation 562.53 FPHS Land Use Planning 562.54 Indoor Air (including asthma prevention) 562.55 746 746 Outdoor Air Hazardous Chemicals and Other Substances and Sites 22,760 6,234 562.56 28,994 562.57 382 382 Lead 562.58 38,056 807 60,845 Enviornmental Health Other 21,982 562.60 FPHS MCH Data & Planning 123,603 123,603 42,438 Population-based maternal, child, adolescent and family health 1,680 154,817 17,384 136,699 353,017 562.61 562.62 Women, Infant & Children (WIC) 562.63 MCH Home Visiting 206,886 30,144 105,939 342,969 562.70 FPHS Chronic Disease, Injury & Violence Prevention Data & Planning **Public Health Sub-Total** 1,174,729 1,430,445 20,919 11,065 365,595 755,167 549,636 6,998,439 1,336,365 12,642,360 562

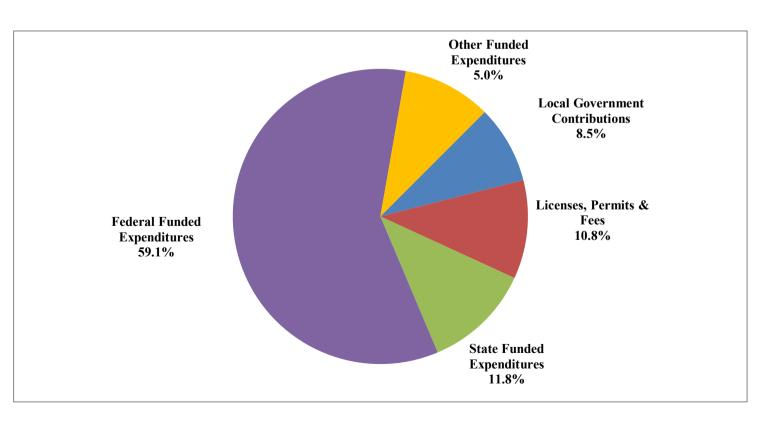
# Expenditures by Expenditure Code and Revenue Source 2020 WHATCOM

OFM April 2020 Population Estimate 226,847

ETF Count 108.9

FTE Cou	nt	108.9							Bas	is of Accounting:	Accrual
		Lo	cal		St	ate		Fed	eral	Other	
Exp. Code	Expenditure Code Title	Local Government Contributions	Licenses, Permits & Fees	State from DOH	Foundational Public Health Services	County Public Health Assistance	State from Other	Federal through DOH	Federal from Other	Misc/Fund Balance/ Other	Total Expenditures
562.71	Chronic Disease Prevention										
562.72	Tobacco and Vapor Prevention and Education									3,745	3,745
562.73	Marijuana Prevention						88,700				
562.74	Violence & Injury Prevention		6,659								
562.75	Suicide Prevention and Outreach										
562.76	Substance Use Disorder Prevention and Outreach	h					381,866	585,527			
562.80	FPHS Access/Linkage with medical, Oral and Bo	ehavioral Health (	Care Services Data	a & Planning							
562.81	Children with Special Health Care Needs (CSHC	CN)									
562.82	Oral Health										
562.83	Clinical Services - Immunizations										
562.84	Clinical Services - Communicable Disease										
562.85	Clical Services - Chronic Disease										
562.86	Clinical Services - Family Planning - NonTitle X										
562.87	Clinical Services - Family Planning - Title X										
562.88	Clinical Services - Other										
562.90	FPHS Vital Records		50,858								50,858
562.91	FPHS Laboratory - Centeralized										
562.92	FPHS Laboratory										
562.93	Lab - Other/Non-FPHS										
562.94	Pharmacy (for expenditures not already captured	in a program cod	le e.g. TB, Opioid	Use Disorder, etc	:.)						
500.00	Other Classified Expenditures										
	Total	1,174,729	1,487,962	20,919	11,065	365,595	1,225,733	1,135,163	6,998,439	1,340,110	13,759,715

EXPENDITURE SU	MMARY	
	Amount	Percentage
Local		
Local Government Contributions	1,174,729	8.5%
Licenses, Permits & Fees	1,487,962	10.8%
Local Funded Expenditures	2,662,691	19.4%
State		
State from DOH	20,919	0.2%
Foundational Public Health Services	11,065	0.1%
County Public Health Assistance	365,595	2.7%
State from Other	1,225,733	8.9%
State Funded Expenditures	1,623,312	11.8%
Federal		
Federal through DOH	1,135,163	8.2%
Federal from Other	6,998,439	50.9%
Federal Funded Expenditures	8,133,602	59.1%
Misc/Fund Balance/Other		
Other Funded Expenditures	1,340,110	9.7%
Total	13,759,715	100.0%



# Expenditures by Expenditure Code and Revenue Source 2020 WHITMAN

**OFM April 2020 Population Estimate** 

47,973 10.5

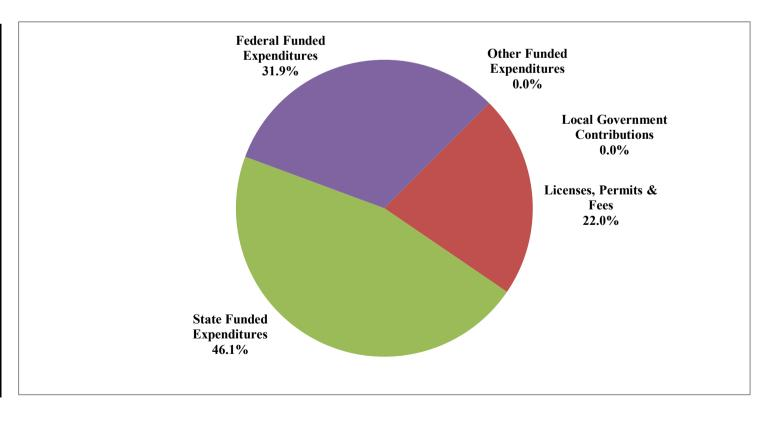
FTE Count 10.5									Basi	is of Accounting:	Cash
		Lo	ocal		St	ate		Fed	leral	Other	
		Local			Foundational	County Public					
Exp.		Government	Licenses,		Public Health	Health		Federal through		Misc/Fund	Total
Code	Expenditure Code Title	Contributions	Permits & Fees	State from DOH	Services	Assistance	State from Other		Other	Balance/ Other	Expenditures
562.10	FPHS Epidemiology & Surveillance							6,870			6,870
562.11	FPHS Community Health Assessment										
562.12	FPHS Emergency Prepardness and Response			119,129				58,297			177,426
562.13	FPHS Communication										
562.14	FPHS Policy Development and Support		64		79,000	189,335					268,399
562.15	FPHS Community Partnership Development				50,000						50,000
562.16	FPHS Business Competencies										
562.17	FPHS Technology										
562.20	FPHS CD Data & Planning										
562.21	FPHS Promote Immunizations							2,914			2,914
562.22	Immunizations - Vaccine for Children (VFC)							1,200			1,200
562.23	FPHS Disease Investigation - Tuberculosis (TB)										
562.24	FPHS Disease Investigation - Hepatitis C										
562.25	FPHS Disease Investigation - Syphilis, Gonorrhe	ea and HIV	400								400
562.26	FPHS Disease Investigation - STD (other)										
562.27	FPHS Disease Investigation - VPD										
562.28	FPHS Disease Investigation - Enteric										
562.29	FPHS Disease Investigation - General CD							6,870			6,870
562.30	Needle Exchange										
562.40	FPHS EPH Data & Planning										
562.41	FPHS Food		79,423								79,423
562.42	FPHS Recreational Water		7,875								7,875
562.43	FPHS Drinking Water Quality		4,400								4,400
562.44	FPHS On-Site Wastewater		4.500	<b>4</b> = 0.4							4.004
	FPHS Solid and Hazardous Waste		1,500	2,701							4,201
	FPHS Schools		5,088								5,088
562.47	FPHS Temporary Worker Housing										
562.48	FPHS Transient Accommodations										
562.49	FPHS Smoking in Public Places										
562.50	FPHS Other EPH Outbreak Investigations not ca	ptured I									
562.51	FPHS Zoonoites (includes vectors)										
562.52	FPHS Radiation		20,000								20.000
562.53	FPHS Land Use Planning		29,900								29,900
562.54	Indoor Air (including asthma prevention)										
562.55	Outdoor Air	G:									
562.56	Hazardous Chemicals and Other Substances and	Sites									
562.57	Lead										
562.58	Enviornmental Health Other										
	FPHS MCH Data & Planning	1 6:1111	420					25.060			26.207
562.61	Population-based maternal, child, adolescent and	l lamily health	428					25,969			26,397
562.62	Women, Infant & Children (WIC)							107,741			107,741
562.63 562.70	MCH Home Visiting	ention Data 0- D1-	nning								
	FPHS Chronic Disease, Injury & Violence Preve	ention Data & Plai		121 920	120,000	100.225		209,860			770 102
562	Public Health Sub-Total	U	129,078	121,830	129,000	189,335		209,800			779,102

# Expenditures by Expenditure Code and Revenue Source 2020 WHITMAN

OFM April 2020 Population Estimate 47,973
ETE Count 10.5

FTE Cou	nt	10.5							Cash		
		Lo	cal		St	ate		Fed	eral	Other	
Exp. Code	Expenditure Code Title	Local Government Contributions	Licenses, Permits & Fees	State from DOH	Foundational Public Health Services	County Public Health Assistance	State from Other	Federal through DOH	Federal from Other	Misc/Fund Balance/ Other	Total Expenditures
562.72	Tobacco and Vapor Prevention and Education			534							534
562.73	Marijuana Prevention			1,875							
562.74	Violence & Injury Prevention			,							
562.75	Suicide Prevention and Outreach										
562.76	Substance Use Disorder Prevention and Outreach	1									
562.80	FPHS Access/Linkage with medical, Oral and Be	ehavioral Health (	Care Services Data	a & Planning							
562.81	Children with Special Health Care Needs (CSHC	CN)		500				7,514			
562.82	Oral Health							2,500			
562.83	Clinical Services - Immunizations		2,455								
562.84	Clinical Services - Communicable Disease		1,948								
562.85	Clical Services - Chronic Disease										
562.86	Clinical Services - Family Planning - NonTitle X										
562.87	Clinical Services - Family Planning - Title X										
562.88	Clinical Services - Other	5	400								405
562.90	FPHS Vital Records		18,131								18,131
562.91	FPHS Laboratory - Centeralized										
562.92	FPHS Laboratory										
562.93	Lab - Other/Non-FPHS										
562.94	Pharmacy (for expenditures not already captured										
500.00	Other Classified Expenditures										
	Total	0	152,012	124,739	129,000	189,335		219,874			814,960

EXPENDITURE SU	JMMARY	
	Amount	Percentage
Local		
Local Government Contributions	0	0.0%
Licenses, Permits & Fees	152,012	18.7%
Local Funded Expenditures	152,012	18.7%
State		
State from DOH	124,739	0%
Foundational Public Health Services	129,000	15.8%
County Public Health Assistance	189,335	23.2%
State from Other		
State Funded Expenditures	443,074	39.1%
Federal		
Federal through DOH	219,874	27.0%
Federal from Other		
Federal Funded Expenditures	219,874	27.0%
Misc/Fund Balance/Other		
Other Funded Expenditures		
Total	814,960	84.7%



## Expenditures by Expenditure Code and Revenue Source 2020 YAKIMA

**OFM April 2020 Population Estimate** 

256,728

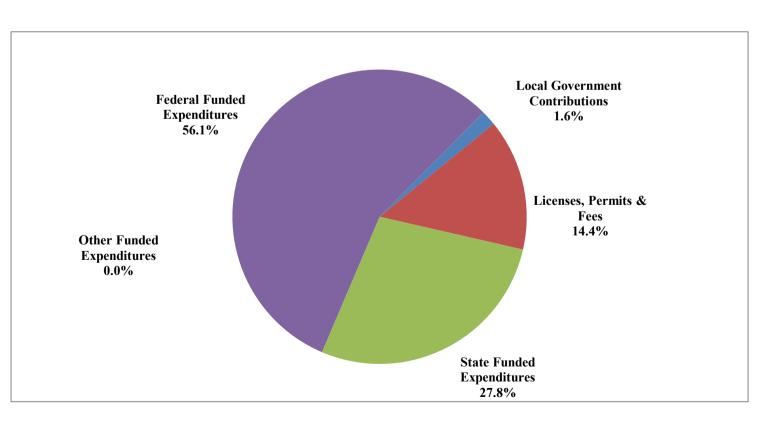
**FTE Count** 29.9 **Basis of Accounting:** Accrual Other Local State Federal Local Foundational County Public Exp. Public Health Federal through Federal from Misc/Fund Total Government Licenses, Health Contributions Permits & Fees State from DOH Services Assistance State from Other DOH Other Balance/ Other Expenditures Code Expenditure Code Title 562.10 FPHS Epidemiology & Surveillance 40,037 40,037 562.11 FPHS Community Health Assessment 562.12 22,500 133,201 155,701 FPHS Emergency Prepardness and Response 562.13 58,625 154,283 212,908 FPHS Communication 562.14 FPHS Policy Development and Support 113,413 24,580 137,993 562.15 32,000 32,000 FPHS Community Partnership Development 562.16 FPHS Business Competencies 5,585 5,585 562.17 FPHS Technology 179,824 75,045 104,779 562.20 270 7,268 FPHS CD Data & Planning 6,998 562.21 11,970 11,970 FPHS Promote Immunizations 562.22 Immunizations - Vaccine for Children (VFC) 2,695 3,920 6,615 FPHS Disease Investigation - Tuberculosis (TB) 562.23 97,573 9,449 107,022 562.24 FPHS Disease Investigation - Hepatitis C 21,166 107,266 128,432 562.25 FPHS Disease Investigation - Syphilis, Gonorrhea and HIV 12,753 2,466 15,219 562.26 FPHS Disease Investigation - STD (other) 11,688 65,278 76,966 562.27 FPHS Disease Investigation - VPD 562.28 FPHS Disease Investigation - Enteric 562.29 FPHS Disease Investigation - General CD 136,688 16,291 152,979 562.30 Needle Exchange 6,472 4,183 5,432 16,087 562.40 FPHS EPH Data & Planning 562.41 FPHS Food 297,920 2,317 106 300,343 562.42 FPHS Recreational Water 30,415 31,215 800 562.43 FPHS Drinking Water Quality 46,486 64,325 110,821 10 562.44 FPHS On-Site Wastewater 353,213 23,940 377,153 2,852 38,166 562.45 FPHS Solid and Hazardous Waste 33,931 74,949 5,544 562.46 FPHS Schools 5,544 562.47 FPHS Temporary Worker Housing 562.48 FPHS Transient Accommodations 562.49 FPHS Smoking in Public Places 562.50 FPHS Other EPH Outbreak Investigations not captured 562.51 FPHS Zoonoites (includes vectors) 2,936 9,500 12,436 562.52 FPHS Radiation 562.53 FPHS Land Use Planning 562.54 Indoor Air (including asthma prevention) 562.55 Outdoor Air Hazardous Chemicals and Other Substances and Sites 2,572 2,572 562.56 562.57 Lead 562.58 Enviornmental Health Other 562.60 FPHS MCH Data & Planning Population-based maternal, child, adolescent and family health 4,894 47,326 52,220 562.61 562.62 Women, Infant & Children (WIC) 562.63 MCH Home Visiting 562.70 FPHS Chronic Disease, Injury & Violence Prevention Data & Planning 2,253,859 562 **Public Health Sub-Total** 97,573 721,023 52,079 359,602 693,116 43,598 286,482 386

# Expenditures by Expenditure Code and Revenue Source 2020 YAKIMA

OFM April 2020 Population Estimate 256,728
ETF Count 29.9

FTE Cou	int	29.9							Bas	is of Accounting:	Accrual
		Lo	cal		St	ate		Fed	eral	Other	
Exp. Code	Expenditure Code Title	Local Government Contributions	Licenses, Permits & Fees	State from DOH	Foundational Public Health Services	County Public Health Assistance	State from Other	Federal through DOH	Federal from Other	Misc/Fund Balance/ Other	Total Expenditures
562.72	Tobacco and Vapor Prevention and Education			4,082		1,141					5,223
562.73	Marijuana Prevention			2,039							
562.74	Violence & Injury Prevention										
562.75	Suicide Prevention and Outreach										
562.76	Substance Use Disorder Prevention and Outreach	1									
562.80	FPHS Access/Linkage with medical, Oral and Bo	ehavioral Health (	Care Services Data	a & Planning							
562.81	Children with Special Health Care Needs (CSHC	CN)									
562.82	Oral Health										
562.83	Clinical Services - Immunizations										
562.84	Clinical Services - Communicable Disease			309,737				2,770,748			
562.85	Clical Services - Chronic Disease			165,626		987		289,123			455,736
562.86	Clinical Services - Family Planning - NonTitle X										
562.87	Clinical Services - Family Planning - Title X										
562.88	Clinical Services - Other										
562.90	FPHS Vital Records		140,939			28,231					169,170
562.91	FPHS Laboratory - Centeralized										
562.92	FPHS Laboratory										
562.93	Lab - Other/Non-FPHS										
562.94	Pharmacy (for expenditures not already captured	in a program cod	e e.g. TB, Opioid	Use Disorder, etc	:.)						
500.00	Other Classified Expenditures										
	Total	97,573	861,962	533,563	359,602	723,475	43,598	3,346,353		386	5,966,512

EXPENDITURE S	U <b>MMARY</b>	
	Amount	Percentage
Local		
Local Government Contributions	97,573	1.6%
Licenses, Permits & Fees	861,962	14.4%
Local Funded Expenditures	959,535	16.1%
State		
State from DOH	533,563	8.9%
Foundational Public Health Services	359,602	6.03%
County Public Health Assistance	723,475	12.1%
State from Other	43,598	0.7%
State Funded Expenditures	1,660,238	27.8%
Federal		
Federal through DOH	3,346,353	56.1%
Federal from Other		
Federal Funded Expenditures	3,346,353	56.1%
Misc/Fund Balance/Other		
Other Funded Expenditures	386	0.0%
Total	5,966,512	100.0%



### Matrix of BARS Revenue Code Placement 2020

Revenue i	from Local		Revenue	from State	Revenue fr	Revenue from Other		
Local Government Contributions	Licenses, Permits & Fees	State from DOH	FPHS	County Public Health Assistance	State from Other	Federal through DOH	Federal from Other	Misc/Fund Balance/Other
310's	320's	334.04.91	336.04.25	336.04.24	334's (not DOH)	333's	331's	200's
368	340's	334.04.93			335's	339's	332's	308.00
390's	350's	334.04.95			336's (other than 336.04.24 & 336.04.25)		333's (not DOH)	360's (except 368)
370's		334.04.96					339's (not DOH)	380's
337		334.04.98						508

### 2020 Per Capita Expenditures of Selected Funding Sources For Each Local Health Jurisdiction

						Local Gov.	Foundational			County Public					Total
			Population Per	Local Gov.		Contribution	Public Health		FPHS Per	Health		CPHA Per	Total		Expenditures
LHJ	Population	LHJ FTEs	FTE	Contribution	Population	Per Capita	Services	Population	Capita	Assistance	Population	Capita	Expenditures	Population	Per Capita
Adams	20,613	8.8	2,356	- Contribution	20,613	0.00	2,145	20,613	0.10	116,255	20,613	5.64	1,032,460	20,613	
Asotin	22,285	6.0	3,714	1,050,000	22,285	47.12	135,000	22,285	6.06	110,233	22,285	0.00	2,404,287	22,285	
Benton-Franklin	206,873	90.4	2,290	261,891	206,873	1.27	319,426	206,873	1.54	1,614,337	206,873	7.80	12,735,180	206,873	61.56
Chelan-Douglas	122,079	44.0	2,775	471,852	122,079	3.87	303,458	122,079	2.49		122,079	3.27	5,087,746	122,079	41.68
Clallam	77,155	29.8	2,586	1,193,926	77,155	15.47	133,112	77,155	1.73		77,155	2.98	4,792,288	77,155	62.11
Clark	503,311	117.3	4,291	8,238,473	503,311	16.37	310,750	503,311	0.62	2,651,012	503,311	5.27	30,361,630	503,311	60.32
Columbia	3,952	6.0	659	12,065	3,952	3.05	52,571	3,952	13.30	52,294	3,952	13.23	673,817	3,952	170.50
Cowlitz	110,730	26.8	4,132	-	110,730	0.00	15,882	110,730	0.14	371,871	110,730	3.36	3,691,838	110,730	33.34
Garfield	2,286	3.4	678	_	2,286	0.00	68,704	2,286	30.05		2,286	11.35	364,865	2,286	159.61
Grant	99,123	0.0	#DIV/0!	87,746	99,123	0.89	123,855	99,123	1.25	·	99,123	0.43	3,315,256	99,123	
Grays Harbor	75,636	41.5	1,823	904,954	75,636	11.96	183,593	75,636	2.43		75,636	4.44	5,681,203	75,636	75.11
Island	86,857	47.0	1,848	55,749	86,857	0.64	44,003	86,857	0.51	188,971	86,857	2.18	2,357,139	86,857	27.14
Jefferson	32,977	35.4	932	873,827	32,977	26.50	129,000	32,977	3.91	116,028	32,977	3.52	5,945,569	32,977	180.29
Kitsap	275,611	95.2	2,897	3,328,600	275,611	12.08	244,530	275,611	0.89	997,474	275,611	3.62	12,233,291	275,611	44.39
Kittitas	46,468	20.6	2,253	42,000	46,468	0.90	129,000	46,468	2.78	198,979	46,468	4.28	2,757,726	46,468	59.35
Klickitat	22,735	0.0	#DIV/0!	-	22,735	0.00	-	22,735	0.00	-	22,735	0.00	0	22,735	0.00
Lewis	82,149	32.0	2,567	640,669	82,149	7.80	157,479	82,149	1.92	263,134	82,149	3.20	4,166,103	82,149	50.71
Lincoln	11,050	6.0	1,842	-	11,050	0.00	129,000	11,050	11.67	14,826	11,050	1.34	770,614	11,050	69.74
Mason	65,726	0.0	#DIV/0!	-	65,726	0.00	-	65,726	0.00	-	65,726	0.00	0	65,726	0.00
Northeast Tri	67,146	21.6	3,109	264,943	67,146	3.95	129,000	67,146	1.92	249,303	67,146	3.71	2,313,517	67,146	34.46
Okanogan	42,104	12.0	3,509	176,250	42,104	4.19	129,000	42,104	3.06	169,882	42,104	4.03	2,011,799	42,104	
Pacific	23,365	10.8	2,163	108,165	23,365	4.63	129,000	23,365	5.52	-	23,365	0.00	1,072,918	23,365	
San Juan	17,788	27.0	659	612,774	17,788	34.45	129,000	17,788	7.25	126,569	17,788	7.12	2,515,259	17,788	141.40
Seattle-King	2,269,675	1,468.5	1,546	115,315,553	2,269,675	50.81	3,385,310	2,269,675	1.49	12,685,521	2,269,675	5.59	308,054,230	2,269,675	135.73
Skagit	129,523	30.4	4,261	890,573	129,523	6.88	118,838	129,523	0.92	497,982	129,523	3.84	6,239,844	129,523	48.18
Skamania	11,604	0.0	#DIV/0!	-	11,604	0.00	106,398	11,604	9.17	-	11,604	0.00	400,475	11,604	34.51
Snohomish	827,957	135.7	6,101	2,410,856	827,957	2.91	682,142	827,957	0.82	3,433,291	827,957	4.15	18,951,239	827,957	22.89
Spokane	539,339	287.0	1,879	2,085,158	539,339	3.87	754,317	539,339	1.40	2,877,318	539,339	5.33		539,339	75.29
Tacoma-Pierce	920,393	297.6	3,093	4,037,058	920,393	4.39	542,519	920,393	0.59	3,029,255	920,393	3.29	44,233,942	920,393	48.06
Thurston	294,793	83.6	3,528	-	294,793	0.00	-	294,793	0.00	-	294,793	0.00	0	- )	0.00
Wahkiakum	4,422	5.6	790	-	4,422	0.00	129,000	4,422	29.17	-	4,422	0.00	303,461	4,422	68.63
Walla Walla	62,584	45.0	1,391	43,372	62,584	0.69	100,000	62,584	1.60	302,173	62,584	4.83	3,082,211	62,584	49.25
Whatcom	226,847	108.9	2,084	1,174,729	226,847	5.18	11,065	226,847	0.05		226,847	1.61	13,759,715	226,847	60.66
Whitman	47,973	10.5	4,569	0	47,973	0.00	129,000	47,973	2.69	189,335	47,973	3.95		47,973	
Yakima	256,728	29.9	8,575	97,573	256,728	0.38	359,602	256,728	1.40	723,475	256,728	2.82	5,966,512	256,728	23.24
TOTAL/AVERAGE	7,609,857	3,184.1	2,390	144,378,756	7,609,857	18.97	9,315,697	7,609,857	1.22	32,268,387	7,609,857	4.24	548,696,289	7,609,857	72.10

#### **Selected Revenue Accounts**

The following are only a few selected revenue accounts. For additional information and detailed account listings, refer to the State Auditor's Office BARS Manual.

#### 331.00 Federal Direct Grants

Cash or other assets furnished by the federal government to local governments under contractual arrangements that provide aid to local governments. Programs provided by the federal government are classified into 15 types of assistance: eight nonfinancial and seven financial types of assistance. The seven types of financial assistance that are available to state and local governments are: formula grants, project grants, direct payments, direct loans, guaranteed/insured loans, insurance, sale, exchange, or donation of property and goods. Most federal financial assistance is in the form of cash awards, but there are programs that do not involve cash transactions (e.g., vaccine supplied). Direct federal grants are distinguished from indirect grants by the fact that direct grants are received from a federal department or agency without passing through an intermediary state or local government or other nonfederal agency.

Direct federal grants are coded in the same manner as indirect federal grants with one significant difference. The initial three numbers are 331. The third digit ("1") indicates that the funding was received directly from the awarding federal agency without passing through another government. Digits 4-7 will use the first **FOUR** digits of the CFDA number. For example, CFDA #10.557, received directly from the federal Food and Nutrition Service would be coded 331.10.55. Coding grants using first four digits of the CFDA number is the DOH specific requirement.

Digits 1-3: will be 331

Digits 4-7: will use the first **FOUR** digits of the CFDA number.

#### 333.00 Federal Indirect Grants

Indirect federal grants are distinguished from direct grants by the fact that they are passed through one or more intermediary governments or nonfederal agencies before reaching the local government.

Indirect federal grants are coded in the same manner as direct federal grants with one significant difference. The initial three numbers are 333. The third digit ("3") indicates that the funding was received through the state Department of Health from the federal Food and Nutrition Service. Digits 4-7 will use the first **FOUR** digits of the CFDA number. For example, CFDA #10.557, received from the state Department of Health would be coded 333.10.55. Coding grants using first four digits of the CFDA number is the DOH specific requirement.

Digits 1-3: will be 333

Digits 4-7: will use the first **FOUR** digits of the CFDA number.

The following table represents selected revenue codes for DOH federal grants.

CFDA	Grant Title	Revenue
		Code
10.557	Special Supplemental Nutrition Program for Women, Infants, and Children	333.10.55
16.754	USDOJ Harold Rogers Prescription Drug Monitoring Program	333.16.75
66.468	Capitalization Grants for Drinking Water (SRF)	333.66.46
81.104	Office of Environmental Waste Processing	333.81.10
93.069	Public Health Emergency Preparedness	333.93.06
93.153	Coordinated Services and Access to Research for Women, Infants, Children, and Youth	333.93.15
93.217	Family Planning Services	333.93.21
93.268	Immunization Grants	333.93.26
93.944	HIV/AIDS Surveillance	333.93.94
93.994	Maternal and Child Health Services Block Grant	333.93.99

#### 334.00 State Grants

Cash or other assets furnished by the state government to local governments directly or indirectly, through another local government, under contractual arrangements that provide aid or reimburse the local government. Code state grants by the state agency which provides the grant using the remaining digits. Do not confuse state grants with grants received from the state but originating with the federal government; when the state is acting as an agent of the federal government, the grants should be classified as indirect federal grants, account 333. Be careful to segregate federal indirect moneys from state matching grants, which may be paid on the same state remittance. The coding applies whether such arrangements are called *awards*, *grants*, *block grants*, *subsidies*, *programs*, *cost reimbursement*, *contracts*, *or agreements*.

STATE AGENCIES (examples of state agencies which may pass money to the local health jurisdictions):

334.03.10	Department of Ecology
334.03.50	Traffic Safety Commission
334.04.20	Department of Commerce
334.04.60	Department of Social and Health Services (DSHS)
334.04.90	Department of Health (DOH)

See the BARS Manual for a complete list of state agencies. The seventh digit of the codes listed below is required only for reporting to the DOH.

#### 334.04.91 General Fund State (GF-S)

This is general fund money that DOH allocates to the local health jurisdictions for specified activities. General Fund State must be spent according to the state fiscal year it is allocated in and cannot be carried over from the first fiscal year to the second. The funds must be spent for the specific activity and any unspent funds will revert back to the State General Fund.

#### 334.04.93 Proviso GF-S

This is general fund money that the DOH allocates to the local health jurisdictions but is mandated in statute for a restrictive purpose or to perform a certain activity.

#### 334.04.95 State/Federal Matching Funds

Funds (GF-S or HSA) which are allocated to local health jurisdictions as required cash match for a federal grant. This funding must be treated the same way federal money is since it is considered *matching* federal funds.

#### 334.04.96 Interagency State Funds

Funds allocated to local health jurisdictions by the DOH in an agreement with another state agency for a specific service or activity as a joint effort.

#### 334.04.98 Private/Local

Funds received from local non-governmental sources, or private foundation grants and gifts.

#### 336.00 State Shared Revenues, Entitlements, and Impact Payments

Moneys furnished by the state government to local governments based on a distribution formula, either per capita or according to some eligibility criteria, such as local taxing efforts, qualifying employees, or clients served.

336.04.24	County Public Health Assistance
336.04.25	Foundational Public Health Services

### **562.xx** BARS Public Health Expenditure Codes

	Cross-Cutting Capabilities
562.10	<b>FPHS Epidemiology &amp; Surveillance –</b> Collect sufficient, statewide and community level data and develop and maintain electronic information systems to guide public health planning and decision making at the state, regional and local level. Access, analyze, use and interpret data.
562.11	<b>FPHS Community Health Assessment</b> – Conduct a comprehensive community or statewide health assessment and identify health priorities arising from that assessment, including analysis of health disparities and the social determinants of health.
562.12	FPHS Emergency Preparedness and Response - Develop emergency response plans for natural and human-caused public health hazards; train public health staff for emergency response roles and routinely exercise response plans. Lead the Emergency Support Function 8 – Public Health & Medical and/or a public health response for the county, region, jurisdiction and state. Activate and mobilize public health personnel and response teams; request and deploy resources; coordinate with public sector, private sector and non-profit response partners and manage public health and medical emergencies utilizing the incident command system. Communicate with diverse communities across different media, with emphasis on populations that are disproportionately challenged during disasters, to promote resilience in advance of disasters and protect public health during and following disasters.
562.13	<b>FPHS Communication</b> – Engage and maintain ongoing relations with local and statewide media. Develop and implement a communication strategy, in accordance with Public Health Accreditation Standards, to increase visibility of public health issues. This includes providing information on health risks, healthy behaviors, and disease prevention in culturally and linguistically appropriate formats for the various communities served.
562.14	FPHS Policy Development and Support - Develop basic public health policy recommendations. These policies must be evidence-based, or, if innovative/promising, must include evaluation plans. Work with partners and policy makers to enact policies that are evidence-based (or are innovative or promising and include evaluation plans) and that address the social determinants of health and health equity. Use cost-benefit information to develop an efficient and cost-effective action plan to respond to the priorities identified in a community and/or statewide health assessment.
562.15	FPHS Community Partnership Development - Create and maintain relationships with diverse partners, including health-related national, statewide and community-based organizations; community groups or organizations representing populations experiencing health inequity; private businesses and health care organizations; Tribal Nations, and local, state and federal government agencies and leaders. Select and articulate governmental public health roles in programmatic and policy activities and coordinate with these partners.
562.16	<ul> <li>FPHS Business Competencies</li> <li>Leadership - Lead internal and external stakeholders to consensus and action planning (adaptive leadership) and to serve as the public face of governmental public health in the community.</li> <li>Accountability and Quality Assurance - Uphold business standards and accountability in accordance with local, state and federal laws, regulations and policies and to align work with national and Public Health Accreditation Standards.</li> <li>Quality Improvement - Evaluate programs and continuously improve processes.</li> <li>Human Resources Capabilities - Develop and maintain a competent workforce, including recruitment, retention and succession planning functions; training; and performance review and accountability.</li> <li>Fiscal Management, Contract and Procurement Capabilities - Comply with federal, state, and local standards and policies.</li> <li>Facilities and Operations - Procure, maintain, and manage safe facilities and efficient operations.</li> <li>Legal Capabilities - Access and appropriately use legal services in planning and implementing public health initiatives.</li> </ul>
562.17	<b>FPHS Technology</b> – Develop, maintain and access electronic health information to support operations and analyze health data. Support, maintain and use communication technology.
	Communicable Disease (CD)

communities on prevention and control of communicable disease and other notifiable conditions. Identify statewide and local community assets for the control of communicable diseases and other notifiable conditions, develop and implement a prioritized control plan addressing communicable diseases and other notifiable conditions and seek resources and advocate for high priority prevention and control policies and initiatives regarding communicable diseases and other notifiable conditions.  562.21  FPHS Promote Immunizations — Promote immunization through evidence-based strategies and collaboration with schools, health care providers and other community partners to increase immunization rates.  Immunizations — Vaccine For Children (VFC) — Services/activities to meet federal and state requirements for the Vaccines for Children (VFC) Program and the Washington State Childhood Vaccine Program.  FPHS Disease Investigation — Tuberculosis (TB) — Identification and appropriate treatment of individuals who have latent tuberculosis (TB) infection and active tuberculosis, including the provision of directly-observed therapy for active TB according to CDC guidelines. Provide education to and coordinate with health care providers to ensure appropriate screening, reporting and treatment of TB. Maintain the ability to identify and provide education for a community provider willing to treat latent TB. Conduct timely contact investigation for all active pulmonary TB cases per state guidelines. Review overseas medical records and chest radiographs on all class B immigrants; if needed, perform additional evaluation to ensure active disease is ruled out. Maintain access to consultation with a public health physician with experience in diagnosis and treatment of TB as well as contact investigations.  FPHS Disease Investigation — Hepatitis C — Provide surveillance, disease investigation and control (including partner services and linkage to curative treatment) for Hepatitis C, according to CDC guidelines.  FPHS Disease Investigation —		
and local community assets for the control of communicable diseases and other <u>notifiable conditions</u> , and seek resources and advocate for high priority prevention and control policies and initiatives regarding communicable diseases and other <u>notifiable conditions</u> .  562.21 FMS Promote Immunizations – Promote immunization through evidence-based strategies and collaboration with schools, health care providers and other community partners to increase immunization rates.  562.22 Immunizations – Vaccine For Children (VFC) – Services/activities to meet efederal and state requirements for the Vaccines for Children (VFC) Program and the Washington State Childrhood Vaccine Program.  562.23 FMS Disease investigation – Tuberuolosis (TB) - Identification and appropriate treatment of individuals who have latent tuberculosis (TB) infection and active tuberculosis, including the provision of directly-observed therapy for active TB according to CDC guidelines. Provide education to and coordinate with health care providers to ensure appropriate screening, reporting and treatment of TB. Maintain the ability to identify and provide education for a community provider willing to treat latent TB. Conduct timely contact investigation for all active pulmonary TB cases per state guidelines. Review overseas medical records and chest radiographs on all class B immigrants; if needed, perform additional evaluation to ensure active disease is ruled out. Maintain access to consultation with a public healthy physician with experience in diagnosis and treatment of TB as well as contact investigation and control (including partner services and inkage to curativite treatment) for Hepatitis C, according to CDC quidelines.  562.25 FPHS Disease Investigation – Sphillis, Gonorrhea and HIV – Provide partner notification services for newly diagnosed cases of syphilis, gonorrhea and HIV – Provide partner notification and Prevention (CDC) quidelines.  562.26 FPHS Disease Investigation – Sphillis, Gonorrhea and HIV – Provide partner notification and pr	562.20	FPHS CD Data & Planning – Provide timely, statewide, locally relevant and accurate information statewide and to
implement a prioritized control plan addressing communicable diseases and other notifiable conditions and seek resources and advocate for high priority prevention and control policies and initiatives regarding communicable diseases and other notifiable conditions.  FPHS Promote Immunizations – Promote immunization through evidence-based strategies and collaboration with schools, health care providers and other community partners to increase immunization rates.  FPHS Promote Immunizations – Promote immunization through evidence-based strategies and collaboration with schools, health care providers and other community partners to increase immunization rates.  FPHS Disease Investigation – Tuberculosis (TB) – Identification and appropriate treatment of individuals who have latent tuberculosis (TB) infection and active tuberculosis, including the provision of directly-observed therapy for active TB according to CDC guidelines. Provide education to and coordinate with health care providers to ensure appropriate screening, reporting and treatment of TB. Maintain the ability to identify and provide education for a community provider willing to treat latent TB. Conduct timely contact investigation for all active pulmonary TB cases per state guidelines. Review overseas medical records and chest radiographs on all class B immigrants; if needed, perform additional evaluation to ensure active diseases in rule out. Maintain access to consultation with a public health physician with experience in diagnosis and treatment of TB as well as contact investigations.  FPHS Disease Investigation — Hepatitis C – Provide surveillance, disease investigation and control (including partner services and linkage to curative treatment) for Hepatitis C, according to Cotto and Prevention (CDC) quidelines.  FPHS Disease Investigation—— Syphilis, Gonorrhea and HIV. Experience of Disease Control and Prevention (CDC) quidelines.  FPHS Disease Investigation—— The Provide surveillance, or provide surveillance, investigations and the provide surveill		
resources and advocate for high priority prevention and control policies and initiatives regarding communicable diseases and other notifiable conditions.  562.21 FPHS Promote Immunizations – Promote immunization through evidence-based strategies and collaboration with schools, health care providers and other community partners to increase immunization rates.  562.22 Immurations – Vaccine For Children (VFC) – Services/activities to meet federal and state requirements for the Vaccines for Children (VFC) Program and the Washington State Childrhood Vaccine Program.  562.23 FPHS Disease Investigation – Tuberulouiss (TB) – Identification and appropriate traitment of individuals who have latent tuberculosis (TB) infection and active tuberculosis, including the provision of directly-observed therapy for active TB according to CD guidelines. Provide education to and coordinate with health care providers to ensure appropriate screening, reporting and treatment of TB. Maintain the ability to identify and provide education for a community provider willing to treat latent TB. Conduct timely contact investigation for all active pulmonary TB cases per state guidelines. Review overseas medical records and chest radiographs on all class B immigrants; if needed, perform additional evaluation to ensure active disease is ruled out. Maintain access to consultation with a public health physician with experience in diagnosis and treatment of TB as well as contact investigation with a public health physician with experience in diagnosis and treatment of TB as well as contact investigation and control (including partner services and linkage to curative treatment) for Hepatitis C, according to CDC guidelines.  562.25 FPHS Disease Investigation—Springlis, Genorrhea and HIV. according to Centers for Disease Control and Prevention (CDC) guidelines.  562.26 FPHS Disease Investigation—For Example measies, mumps, pertussis, etc.  562.27 FPHS Diseases Investigation—For Example measies, mumps, pertussis, etc.  562.28 FPHS Diseases Investigation		
diseases and other <u>notifiable conditions</u> .  562.21 PRHS Promote Immunizations – Promote immunization through evidence-based strategies and collaboration with schools, health care providers and other community partners to increase immunization rates.  562.22 Immunizations – Vaccine For Children (VFC) – Services/activities to meet federal and state requirements for the Vaccines for Children (VFC) Program and the Washington State Childrood Vaccine Program.  562.23 FPHS Disease Investigation – Tuberculosis (TIB) – Identification and appropriate treatment of individuals who have latent tuberculosis (TIB) infection and active tuberculosis, including the provision of directly-observed therapy for active TB according to CDC guidelines. Provide education to and coordinate with health care providers to ensure appropriate screening, reporting and treatment of TB. Maintain the ability to identify and provide education for a community provider willing to treat latent TB. Conduct timely contact investigation for all active pulmonary TB cases per state guidelines. Review overseas medical records and chest radiographs on all class B immigrants; if needed, perform additional evaluation to ensure active disease is ruled out. Maintain access to consultation with a public health physician with experience in diagnosis and treatment of TB as well as contact investigations.  562.24 FPHS Disease Investigation – Hepatitis C – Provide surveillance, disease investigation and control (including partner services and inkage to curative treatment) for Hepatitis C, according to Cog guidelines.  562.26 FPHS Disease Investigation – STD (other) – other than syphilis, gonorrhea and HIV.  562.27 FPHS Disease Investigation – STD (other) – other than syphilis, gonorrhea and HIV.  562.28 FPHS Disease Investigation – For example acoil, Hepatitis A, salmonella, etc.  562.29 FPHS Disease Investigation – For example acoil, Hepatitis A, salmonella, etc.  562.20 FPHS Disease Investigation – For example masks, mumps, pertussis, etc.  562.21 FPHS Disease In		
562.27 FPHS Disease Investigation – High tier teratment of the patitis C, according to CDC guidelines. 562.27 FPHS Disease Investigation – Stophilis, Gonorrhea and HIV, Provide partner for children (CDC) guidelines. 562.28 FPHS Disease Investigation – Tubrilis, Gonorrhea and HIV, Septis Disease Investigation – Tubrilis, Gonorrhea and HIV, Septis Disease Investigation – Tubrilis, Gonorrhea and HIV, FPHS Disease Investigation – Tubrilis, Gonorrhea and HIV, Septis Disease Investigation – Tubrilis, Gonorrhea and HIV, Septis Disease Investigation for Septis Disease Investigation of Septis Disease Investigation of Septis Disease Investigation of Septis Disease Investigation or High Septis Disease Investigation or High Septis Disease Investigation – Hepatitis C – Provide surveillance, disease investigation and control (including partner services and linkage to curative treatment) for Bease Investigation or Septis Disease Investigation – Sep		
schools, health care providers and other community partners to increase immunization rates.		
<ul> <li>562.23 Immunizations – Vaccine For Children (VFC) – Services/activities to meet federal and state requirements for the Vaccines for Children (VFC) Program and the Washington State Childhood Vaccine Program.</li> <li>562.23 FPHS Disease Investigation – Tuberculosis (TB) – Identification and appropriate treatment of individuals who have latent tuberculosis (TB) infection and active tuberculosis, including the provision of directly-observed therapy for active TB according to CDC guidelines. Provide education to and coordinate with health care providers to ensure appropriate screening, reporting and treatment of TB. Maintain the ability to identify and provide education for a community provider willing to treat latent TB. Conduct timely contact investigation for all active pulmonary TB cases per state guidelines. Review overseas medical records and chest radiographs on all class B immigrants; if needed, perform additional evaluation to ensure active disease is ruled out. Maintain access to consultation with a public health physician with experience in diagnosis and treatment of TB as well as contact investigations and the experience in diagnosis and treatment of TB as well as contact investigation and control (including partner services and linkage to curative treatment) for Hepatitis C, according to CDC guidelines.</li> <li>562.25 FPHS Disease Investigation – Stphilis, Gonorrhea and HIV – Frovide partner notification services for newly diagnosed cases of syphilis, gonorrhea and HIV, according to Centers for Disease Control and Prevention (CDC) guidelines.</li> <li>562.26 FPHS Disease Investigation – StD (other) – other than syphilis, gonorrhea and HIV.</li> <li>562.27 FPHS Disease Investigation – StD (other) – other than syphilis, gonorrhea and HIV.</li> <li>562.28 FPHS Disease Investigation – Territor – other than syphilis, gonorrhea and HIV.</li> <li>562.29 FPHS Disease Investigation – Sterific – for example explained and other conditions, Hepatitis A, simple explained and pr</li></ul>	562.21	FPHS Promote Immunizations – Promote immunization through evidence-based strategies and collaboration with
Vaccines for Children (VFC) Program and the Washington State Childhood Vaccine Program.  562.23 FPHS Disease Investigation – Tuberculosis (TB) - Identification and appropriate treatment of individuals who have latent tuberculosis (TB) infection and active tuberculosis, including the provision of directly-observed therapy for active TB according to CDC guidelines. Provide education to and coordinate with health care providers to ensure appropriate screening, reporting and treatment of TB. Maintain the ability to identify and provide education for a community provider willing to treat latent TB. Conduct timely contact investigation for all active pulmonary TB cases per state guidelines. Review overseas medical records and chest radiographs on all class B immigrants; in helicoher perform additional evaluation to ensure active disease is ruled out. Maintain access to consultation with a public health physician with experience in diagnosis and treatment of TB as well as contact investigations.  562.24 FPHS Disease Investigation — Populatis C – Provide surveillance, disease investigation and control (including partner services and linkage to curative treatment) for Hepatitis C, according to CDC guidelines.  562.25 FPHS Disease Investigation — STD (other) – other than syphilis, gonorrhea and HIV.  562.27 FPHS Disease Investigation — STD (other) – other than syphilis, gonorrhea and HIV.  562.28 FPHS Disease Investigation — For example measles, mumps, pertussis, etc.  FPHS Disease Investigation — Enteric – for example measles, mumps, pertussis, etc.  FPHS Disease Investigation — Enteric – for example measles, mumps, pertussis, etc.  FPHS Disease Investigation — Enteric – for example de.coll, Hepatitis A, salmonella, etc.  FPHS Disease Investigation — StD (other) — other than syphilis, gonorrhea and HIV.  562.29 FPHS Disease Investigation — Enteric – for example accoll, Hipatitis A, salmonella, etc.  FPHS Disease Investigation — StD (other) — other than syphilis, gonorrhea and HIV.  662.20 FPHS Disease Investigation — St		schools, health care providers and other community partners to increase immunization rates.
FPHS Disease Investigation – Tuberculosis (TB) – Identification and appropriate treatment of individuals who have latent tuberculosis (TB) infection and active tuberculosis, including the provision of directly-observed therapy for active TB according to CDC guidelines. Provide education to and coordinate with health care providers to ensure appropriate screening, reporting and treatment of TB. Maintain the ability to identify and provide education for a community provider willing to treat latent TB. Conduct timely contact investigation for all active pulmonary TB cases per state guidelines. Review overseas medical records and chest radiographs on all class B immigrants; if needed, perform additional evaluation to ensure active disease is ruled out. Maintain access to consultation with a public health physician with experience in diagnosis and treatment of TB as well as contact investigations.  FPHS Disease Investigation – Hepatitis C – Provide surveillance, disease investigation and control (including partner services and linkage to curative treatment) for Hepatitis C, according to CDC guidelines.  FPHS Disease Investigation – Syphilis, Gonorrhea and HIV – Provide partner notification services for newly diagnosed cases of syphilis, gonorrhea and HIV – Provide partner notification services for newly diagnosed cases of syphilis, gonorrhea and HIV. Provide partner notification services for newly diagnosed cases of syphilis, gonorrhea and HIV. Provide partner notification services for newly diagnosed cases of syphilis, gonorrhea and HIV. Provide partner notification services for newly diagnosed cases investigation – STD (other) – other than syphilis, gonorrhea and HIV. Provide partner notification services for newly diagnosed cases investigation – STD (other) – other than syphilis, gonorrhea and HIV. Provide partner new partne	562.22	Immunizations – Vaccine For Children (VFC) – Services/activities to meet federal and state requirements for the
have latent tuberculosis (TB) infection and active tuberculosis, including the provision of directly-observed therapy for active TB according to CDC guidelines. Provide education to and coordinate with health care providers to ensure appropriate screening, reporting and treatment of TB. Maintain the ability to identify and provide education for a community provider willing to treat latent TB. Conduct timely contact investigation for all active pulmonary TB cases per state guidelines. Review overseas medical records and chest radiographs on all class B immigrants; if needed, perform additional evaluation to ensure active disease is ruled out. Maintain access to consultation with a public health physician with experience in diagnosis and treatment of TB as well as contact investigations.  562.24 FPHS Disease Investigation – Hepatitis C – Provide surveillance, disease investigation and control (including partner services and linkage to curative treatment) for Hepatitis C, according to CDC guidelines.  562.25 FPHS Disease Investigation – Syphilis, Gonorrhea and HIV – Provide partner notification services for newly diagnosed cases of syphilis, gonorrhea and HIV – Provide partner notification services for newly diagnosed cases of syphilis, gonorrhea and HIV – Provide partner notification services for newly diagnosed cases investigation – STD (other) – other than syphilis, gonorrhea and HIV.  562.27 FPHS Disease Investigation – STD (other) – other than syphilis, gonorrhea and HIV.  562.28 FPHS Disease Investigation – Enteric – for example e.coli, Hepatitis A, salmonella, etc.  562.29 FPHS Disease Investigation – Enteric – for example e.coli, Hepatitis A, salmonella, etc.  562.29 FPHS Disease Investigation of Enteric – for example e.coli, Hepatitis A, salmonella, etc.  562.29 FPHS Disease Investigation and carbotic for communicable disease and notifiable conditions in accordance with local, state and federal mandates and guidelines.  Develop and implement plans to identify and respond to emerging infectious disease. Co		Vaccines for Children (VFC) Program and the Washington State Childhood Vaccine Program.
for active TB according to CDC guidelines. Provide education to and coordinate with health care providers to ensure appropriate screening, reporting and treatment of TB. Maintain the ability to identify and provide education for a community provider willing to treat latent TB. Conduct timely contact investigation for all active pulmonary TB cases per state guidelines. Review overseas medical records and chest radiographs on all class B immigrants; if needed, perform additional evaluation to ensure active diseases is ruled out Maintain access to consultain with a public health physician with experience in diagnosis and treatment of TB as well as contact investigations.  562.24 FPHS Disease Investigation – Hepatitis C – Provide surveillance, diseases investigation and control (including partner services and linkage to curative treatment) for Hepatitis C, according to CDC guidelines.  562.25 FPHS Disease Investigation – Syphilis, Gonorrhea and HIV – Provide partner notification services for newly diagnosed cases of syphilis, gonorrhea and HIV, according to Centers for Disease Control and Prevention (CDC) guidelines.  562.26 FPHS Disease Investigation – STD (other) – other than syphilis, gonorrhea and HIV.  562.27 FPHS Disease Investigation – STD (other) – other than syphilis, gonorrhea and HIV.  562.28 FPHS Disease Investigation – Enteric – for example measles, mumps, pertussis, etc.  562.29 FPHS Disease Investigation – Enteric – for example measles, mumps, pertussis, etc.  562.29 FPHS Disease Investigation – Enteric – for example e.coli, Hepatitis A, salmonella, etc.  562.29 FPHS Disease Investigation on Centeral CD – Vaccine Preventable Diseases, Enteric conditions, Hepatitis A, STDs and any other communicable disease and measure and accordinate and provides and soft and any other communicable disease and result and accordinate conditions in accordance with local, state and federal mandates and guidelines.  Develop and implement plans to identify and respond to emerging infectious disease. Coordinate communicabl	562.23	FPHS Disease Investigation – Tuberculosis (TB) – Identification and appropriate treatment of individuals who
appropriate screening, reporting and treatment of TB. Maintain the ability to identify and provide education for a community provider willing to treat latent TB. Conduct timely contact investigation for all active pulmonary TB cases per state guidelines. Review overseas medical records and chest radiographs on all class B immigrants; if needed, perform additional evaluation to ensure active disease is ruled out. Maintain access to consultation with a public health physician with experience in diagnosis and treatment of TB as well as contact investigation and control (including partner services and linkage to curative treatment) for Hepatitis C, according to CDC guidelines.  562.25 FPHS Disease Investigation – Stphilis, Gonorrhea and HIV – Provide partner notification services for newly diagnosed cases of syphilis, gonorrhea and HIV, according to Centers for Disease Control and Prevention (CDC) guidelines.  562.26 FPHS Disease Investigation – STD (other) – other than syphilis, gonorrhea and HIV.  562.27 FPHS Disease Investigation – STD (other) – other than syphilis, gonorrhea and HIV.  562.28 FPHS Disease Investigation – Enteric – for example ecoli, Hepatitis A, salmonella, etc.  FPHS Disease Investigation – Enteric – for example ecoli, Hepatitis A, salmonella, etc.  FPHS Disease Investigation – General CD – Vaccine Preventable Diseases, Enteric conditions, Hepatitis A, STDs and any other communicable disease investigations not captured in other codes such as "FPHS Syphilis, Gonorrhea and HIV," "FPHS Other EPH Outbreak Investigations" and "FPHS Zonotics" and new and emerging disease. Ensure disease surveillance, investigations and control for communicable disease and notifiable conditions in accordance with local, state and federal mandates and guidelines.  Develop and implement plans to identify and respond to emerging infectious disease. Coordinate communicable disease efforts with partners. Recognize instances of potential biological terrorism and conduct and coordinate appropriate investigations, laboratory		have latent tuberculosis (TB) infection and active tuberculosis, including the provision of directly-observed therapy
community provider willing to treat latent TB. Conduct timely contact investigation for all active pulmonary TB cases per state guidelines. Review overseas medical records and chest radiographs on all class B immigrants, if needed, perform additional evaluation to ensure active disease is ruled out. Maintain access to consultation with a public health physician with experience in diagnosis and treatment of TB as well as contact investigations.  FPHS Disease Investigation – Hepatitis C – Provide surveillance, disease investigation and control (including partner services and linkage to curative treatment) for Hepatitis C, according to CDC guidelines.  FPHS Disease Investigation – Syphilis, Gonorrhea and HIV – Provide partner notification services for newly diagnosed cases of syphilis, gonorrhea and HIV, according to Centers for Disease Control and Prevention (CDC) guidelines.  FPHS Disease Investigation – STD (other) – other than syphilis, gonorrhea and HIV.  FPHS Disease Investigation – VPD – for example measles, mumps, pertussis, etc.  FPHS Disease Investigation – General CD – Vaccine Preventable Diseases, Enteric conditions, Hepatitis A, STDs and any other communicable disease investigations and treatment of the codes such as "FPHS Syphilis, Gonorrhea and HIV." "FPHS Other EPH Outbreak Investigations" and "FPHS Zoonotics" and new and emerging disease. Ensure disease surveillance, investigations and control for communicable disease and modifiable conditions in accordance with local, state and federal mandates and guidelines.  Develop and implement plans to identify and respond to emerging infectious disease. Coordinate communicable disease efforts with partners. Recognize instances of potential biological terrorism and conduct and coordinate appropriate investigations, laboratory testing, and management of exposed persons in collaboration with first responders and law enforcement agencies. Develop and management of exposed persons in collaboration with first responders and law enforcement agencies. Develop, mai		for active TB according to CDC guidelines. Provide education to and coordinate with health care providers to ensure
per state guidelines. Review overseas medical records and chest radiographs on all class B immigrants; if needed, perform additional evaluation to ensure active disease is ruled out. Maintain access to consultation with a public health physician with experience in diagnosis and treatment of TB as well as contact investigations.  FPHS Disease Investigation – Hepatitis C – Provide surveillance, disease investigation and control (including partner services and linkage to curative treatment) for Hepatitis C, according to CDC guidelines.  FPHS Disease Investigation – Syphilis, Gonorrhea and HIV – Provide partner notification services for newly diagnosed cases of syphilis, gonorrhea and HIV. Provide partner notification services for newly diagnosed cases of syphilis, gonorrhea and HIV, according to Centers for Disease Control and Prevention (CDC) guidelines.  FPHS Disease Investigation – STD (other) – other than syphilis, gonorrhea and HIV.  FPHS Disease Investigation – Enteric – for example exoli, Hepatitis A, salmonella, etc.  FPHS Disease Investigation – General CD – Vaccine Preventable Diseases, Enteric conditions, Hepatitis A, STDs and any other communicable disease investigations not captured in other codes such as "FPHS Syphilis, Gonorrhea and HIV," "FPHS Other EPH Outbreak Investigations" and "FPHS Zoonotics" and new and emerging disease. Ensure diseases surveillance, investigation and control for communicable disease and notifiable conditions in accordance with local, state and federal mandates and guidelines.  Develop and implement plans to identify and respond to emerging infectious disease. Coordinate communicable disease efforts with partners. Recognize instances of potential biological terrorism and conduct and coordinate appropriate investigations, laboratory testing, and management of exposed persons in collaboration with first responders and law enforcement agencies. Develop and maintain plans for the ellocation of scarce resources and medical countermeasures in the event of an emergency or outbreak		appropriate screening, reporting and treatment of TB. Maintain the ability to identify and provide education for a
perform additional evaluation to ensure active disease is ruled out. Maintain access to consultation with a public health physician with experience in diagnosis and treatment of TB as well as contact investigation.  562.24 FPHS Disease Investigation – Hepatitis C – Provide surveillance, disease investigation and control (including partner services and linkage to curative treatment) for Hepatitis C, according to CDC guidelines.  FPHS Disease Investigation – Syphilis, Gonorrhea and HIV – Provide partner notification services for newly diagnosed cases of syphilis, gonorrhea and HIV, according to Centers for Disease Control and Prevention (CDC) guidelines.  FPHS Disease Investigation – STD (other) – other than syphilis, gonorrhea and HIV.  FPHS Disease Investigation – YPD – for example measles, mumps, pertussis, etc.  FPHS Disease Investigation – Ceneral CD – Vaccine Preventable Diseases, Interior conditions, Hepatitis A, STDs and any other communicable disease investigations not captured in other codes such as "FPHS Syphilis, Gonorrhea and HIV," "FPHS Other EPH Outbreak Investigations" and "FPHS Zoonotics" and new and emerging disease. Ensure disease surveillance, investigation and control for communicable disease and neutral partners. Recognize instances of potential biological terrorism and conduct and coordinate appropriate investigations, laboratory testing, and management of exposed persons in collaboration with first responders and law enforcement agencies. Develop and implement plans to identify and respond to emerging infectious disease. Coordinate communicable disease and neutral notifiable conditions emergencies. Develop, maintain and coordinate to provide surge capacity to other public health agencies during emergency events or large outbreaks. Develop and maintain plans for the allocation of scarce resources and medical countermeasures in the event of an emergency or outbreak in collaboration with regional health care system.  Needle Exchange – Services/activities related to promoting and/or providing		community provider willing to treat latent TB. Conduct timely contact investigation for all active pulmonary TB cases
inealth physician with experience in diagnosis and treatment of TB as well as contact investigations.  FPHS Disease Investigation — Hepatitis C — Provide surveillance, disease investigation and control (including partner services and linkage to curative treatment) for Hepatitis C, according to CDC guidelines.  FPHS Disease Investigation — Syphilis, Gonorrhea and HIV — Provide partner notification services for newly diagnosed cases of syphilis, gonorrhea and HIV, according to Centers for Disease Control and Prevention (CDC) guidelines.  FPHS Disease Investigation — STD (other) — other than syphilis, gonorrhea and HIV.  FPHS Disease Investigation — STD (other) — other than syphilis, gonorrhea and HIV.  FPHS Disease Investigation — PPD — for example measles, mumps, pertussis, etc.  FPHS Disease Investigation — Enteric — for example e.coli, Hepatitis A, salmonella, etc.  FPHS Disease Investigation — General CD — Vaccine Preventable Diseases, Enteric conditions, Hepatitis A, STDs and any other communicable disease investigations not captured in other codes such as "FPHS Syphilis, Gonorrhea and HIV," "FPHS Other EPH Outbreak Investigations" and "FPHS Zoonotics" and new and emerging disease. Ensure disease surveillance, investigation and control for communicable disease and notifiable conditions in accordance with local, state and federal mandates and guidelines.  Develop and implement plans to identify and respond to emerging infectious disease. Coordinate communicable disease efforts with partners. Recognize instances of potential biological terrorism and conduct and coordinate appropriate investigations, laboratory testing, and management of exposed persons in collaboration with first responders and law enforcement agencies. Develop action plans for communicable disease and other notifiable conditions emergencies. Develop, maintain and coordinate to provide surge capacity to other public health agencies during emergency events or large outbreaks. Develop and maintain plans for the allocation of scarce resources and		per state guidelines. Review overseas medical records and chest radiographs on all class B immigrants; if needed,
<ul> <li>FPHS Disease Investigation – Hepatitis C – Provide surveillance, disease investigation and control (including partner services and linkage to curative treatment) for Hepatitis C, according to CDC guidelines.</li> <li>FPHS Disease Investigation – Syphilis, Gonorrhea and HIV – Provide partner notification services for newly diagnosed cases of syphilis, gonorrhea and HIV, according to Centers for Disease Control and Prevention (CDC) guidelines.</li> <li>FPHS Disease Investigation – STD (other) – other than syphilis, gonorrhea and HIV.</li> <li>FPHS Disease Investigation – VPD – for example measles, mumps, pertussis, etc.</li> <li>FPHS Disease Investigation – Centeral CD – Vaccine Preventable Diseases, Enteric conditions, Hepatitis A, STDs and any other communicable disease investigations not captured in other codes such as "FPHS Syphilis, Gonorrhea and HIV," "FPHS Other EPH Outbreak Investigations" and "FPHS Zoonotics" and new and emerging disease. Ensure disease surveillance, investigation and control for communicable disease and notifiable conditions in accordance with local, state and federal mandates and guidelines.</li> <li>Develop and implement plans to identify and respond to emerging infectious disease. Coordinate communicable disease efforts with partners. Recognize instances of potential biological terrorism and conduct and coordinate appropriate investigations, laboratory testing, and management of exposed persons in collaboration with first responders and law enforcement agencies. Develop action plans for communicable disease and other notifiable conditions emergencies. Develop, maintain and coordinate to provide surge capacity to other public health agencies during emergency events or large outbreaks. Develop and maintain plans for the allocation of scarce resources and medical countermeasures in the event of an emergency or outbreak in collaboration with regional health care system.</li> <li>Needle Exchange – Services/activities related to promoting and/or providi</li></ul>		perform additional evaluation to ensure active disease is ruled out. Maintain access to consultation with a public
<ul> <li>FPHS Disease Investigation – Hepatitis C – Provide surveillance, disease investigation and control (including partner services and linkage to curative treatment) for Hepatitis C, according to CDC guidelines.</li> <li>FPHS Disease Investigation – Syphilis, Gonorrhea and HIV – Provide partner notification services for newly diagnosed cases of syphilis, gonorrhea and HIV, according to Centers for Disease Control and Prevention (CDC) guidelines.</li> <li>FPHS Disease Investigation – STD (other) – other than syphilis, gonorrhea and HIV.</li> <li>FPHS Disease Investigation – VPD – for example measles, mumps, pertussis, etc.</li> <li>FPHS Disease Investigation – Centeral CD – Vaccine Preventable Diseases, Enteric conditions, Hepatitis A, STDs and any other communicable disease investigations not captured in other codes such as "FPHS Syphilis, Gonorrhea and HIV," "FPHS Other EPH Outbreak Investigations" and "FPHS Zoonotics" and new and emerging disease. Ensure disease surveillance, investigation and control for communicable disease and notifiable conditions in accordance with local, state and federal mandates and guidelines.</li> <li>Develop and implement plans to identify and respond to emerging infectious disease. Coordinate communicable disease efforts with partners. Recognize instances of potential biological terrorism and conduct and coordinate appropriate investigations, laboratory testing, and management of exposed persons in collaboration with first responders and law enforcement agencies. Develop action plans for communicable disease and other notifiable conditions emergencies. Develop, maintain and coordinate to provide surge capacity to other public health agencies during emergency events or large outbreaks. Develop and maintain plans for the allocation of scarce resources and medical countermeasures in the event of an emergency or outbreak in collaboration with regional health care system.</li> <li>Needle Exchange – Services/activities related to promoting and/or providi</li></ul>		health physician with experience in diagnosis and treatment of TB as well as contact investigations.
FPHS Disease Investigation – Syphilis, Gonorrhea and HIV – Provide partner notification services for newly diagnosed cases of syphilis, gonorrhea and HIV, according to Centers for Disease Control and Prevention (CDC) guidelines.    FPHS Disease Investigation – STD (other) – other than syphilis, gonorrhea and HIV.    FPHS Disease Investigation – VPD – for example measles, mumps, pertussis, etc.   FPHS Disease Investigation – Enteric – for example e.coli, Hepatitis A, salmonella, etc.   FPHS Disease Investigation – General CD – Vaccine Preventable Diseases, Enteric conditions, Hepatitis A, STDs and any other communicable disease investigations not captured in other codes such as "FPHS Syphilis, Gonorrhea and HIV," "FPHS Other EPH Outbreak Investigations" and "FPHS Zoonotics" and new and emerging disease. Ensure disease surveillance, investigation and control for communicable disease and notifiable conditions in accordance with local, state and federal mandates and guidelines.    Develop and implement plans to identify and respond to emerging infectious disease. Coordinate communicable disease efforts with partners. Recognize instances of potential biological terrorism and conduct and coordinate appropriate investigations, laboratory testing, and management of exposed persons in collaboration with first responders and law enforcement agencies. Develop action plans for communicable disease and other notifiable conditions emergencies. Develop, maintain and coordinate to provide surge capacity to other public health agencies during emergency events or large outbreaks. Develop and maintain plans for the allocation of scarce resources and medical countermeasures in the event of an emergency or outbreak in collaboration with regional health care system.    FPHS EPH Data & Planning – Provide timely, state and locally relevant and accurate information statewide and to communities on environmental public health issues and health impacts from common environmental or toxic exposures. Identify statewide and local community	562.24	FPHS Disease Investigation – Hepatitis C – Provide surveillance, disease investigation and control (including
diagnosed cases of syphilis, gonorrhea and HIV, according to Centers for Disease Control and Prevention (CDC) guidelines.  FPHS Disease Investigation – STD (other) – other than syphilis, gonorrhea and HIV.  FPHS Disease Investigation – VPD – for example measles, mumps, pertussis, etc.  FPHS Disease Investigation – Enteric – for example e.coli, Hepatitis A, salmonella, etc.  FPHS Disease Investigation – General CD – Vaccine Preventable Diseases, Enteric conditions, Hepatitis A, STDs and any other communicable disease investigations not captured in other codes such as "FPHS Syphilis, Gonorrhea and HIV," "FPHS Other EPH Outbreak Investigations" and "FPHS Zoonotics" and new and emerging disease. Ensure disease surveillance, investigation and control for communicable disease and notifiable conditions in accordance with local, state and federal mandates and guidelines.  Develop and implement plans to identify and respond to emerging infectious disease. Coordinate communicable disease efforts with partners. Recognize instances of potential biological terrorism and conduct and coordinate appropriate investigations, laboratory testing, and management of exposed persons in collaboration with first responders and law enforcement agencies. Develop action plans for communicable disease and other notifiable conditions emergencies. Develop, maintain and coordinate to provide surge capacity to other public health agencies during emergency events or large outbreaks. Develop and maintain plans for the allocation of scarce resources and medical countermeasures in the event of an emergency or outbreak in collaboration with regional health care system.  Recolation of scarce resources and medical countermeasures in the event of an emergency or outbreak in collaboration with regional health care system.  PHS EPH Data & Planning – Provide timely, state and locally relevant and accurate information statewide and to communities on environmental public health impacts from common environmental or toxic exposures. Identify statewide and lo		partner services and linkage to curative treatment) for Hepatitis C, according to CDC guidelines.
guidelines.  FPHS Disease Investigation – STD (other) – other than syphilis, gonorrhea and HIV.  FPHS Disease Investigation – VPD – for example measles, mumps, pertussis, etc.  FPHS Disease Investigation – Enteric – for example e.coli, Hepatitis A, salmonella, etc.  FPHS Disease Investigation – General CD – Vaccine Preventable Diseases, Enteric conditions, Hepatitis A, STDs and any other communicable disease investigations not captured in other codes such as "FPHS Syphilis, Gonorrhea and HIV." "FPHS Other EPH Outbreak Investigations" and "FPHS Conontics" and new and emerging disease. Ensure disease surveillance, investigation and control for communicable disease and notifiable conditions in accordance with local, state and federal mandates and guidelines.  Develop and implement plans to identify and respond to emerging infectious disease. Coordinate communicable disease efforts with partners. Recognize instances of potential biological terrorism and conduct and coordinate appropriate investigations, laboratory testing, and management of exposed persons in collaboration with first responders and law enforcement agencies. Develop action plans for communicable disease and other notifiable conditions emergencies. Develop, maintain and coordinate to provide surge capacity to other public health agencies during emergency events or large outbreaks. Develop and maintain plans for the allocation of scarce resources and medical countermeasures in the event of an emergency or outbreak in collaboration with regional health care system.  Fenvironmental Public Health (EPH)  FPHS EPH Data & Planning – Provide timely, state and locally relevant and accurate information statewide and to communities on environmental public health issues and health impacts from common environmental or toxic exposures. Identify statewide and local community environmental public health assets and partners, and develop and implement a prioritized prevention plan to protect the public's health of proving policy initiatives.  FPHS Food – Develop, impl	562.25	FPHS Disease Investigation – Syphilis, Gonorrhea and HIV – Provide partner notification services for newly
<ul> <li>562.26 FPHS Disease Investigation – STD (other) – other than syphilis, gonorrhea and HIV.</li> <li>562.27 FPHS Disease Investigation – VPD – for example measles, mumps, pertussis, etc.</li> <li>562.28 FPHS Disease Investigation – General CD – Vaccine Preventable Diseases, Enteric conditions, Hepatitis A, STDs and any other communicable disease investigations not captured in other codes such as "FPHS Sphilis, Gonorrhea and HIV," "FPHS Other EPH Outbreak Investigations" and "FPHS Zoonotics" and new and emerging disease. Ensure disease surveillance, investigation and control for communicable disease and notifiable conditions in accordance with local, state and federal mandates and guidelines.</li> <li>Develop and implement plans to identify and respond to emerging infectious disease. Coordinate communicable disease efforts with partners. Recognize instances of potential biological terrorism and conduct and coordinate appropriate investigations, laboratory testing, and management of exposed persons in collaboration with first responders and law enforcement agencies. Develop action plans for communicable disease and other notifiable conditions emergencies. Develop, maintain and coordinate to provide surge capacity to other public health agencies during emergency events or large outbreaks. Develop and maintain plans for the allocation of scarce resources and medical countermeasures in the event of an emergency or outbreak in collaboration with regional health care system.</li> <li>562.30 Needle Exchange – Services/activities related to promoting and/or providing needle exchange.</li> <li>562.40 FPHS EPH Data &amp; Planning – Provide timely, state and locally relevant and accurate information statewide and to communities on environmental public health impacts from common environmental or toxic exposures. Identify statewide and local community environmental public health assets and partners, and develop and implement a prioritized prevention plan to protect the public's health sasets and pa</li></ul>		diagnosed cases of syphilis, gonorrhea and HIV, according to Centers for Disease Control and Prevention (CDC)
<ul> <li>FPHS Disease Investigation – VPD – for example measles, mumps, pertussis, etc.</li> <li>FPHS Disease Investigation – Enteric – for example e.coli, Hepatitis A, salmonella, etc.</li> <li>FPHS Disease Investigation – General CD – Vaccine Preventable Diseases, Enteric conditions, Hepatitis A, STDs and any other communicable disease investigations not captured in other codes such as "FPHS Syphilis, Gonorrhea and HIV," "FPHS Other EPH Outbreak Investigations" and "FPHS Zoonotics" and new and emerging disease. Ensure disease surveillance, investigation and control for communicable disease and notifiable conditions in accordance with local, state and federal mandates and guidelines.</li> <li>Develop and implement plans to identify and respond to emerging infectious disease. Coordinate communicable disease efforts with partners. Recognize instances of potential biological terrorism and conduct and coordinate appropriate investigations, laboratory testing, and management of exposed persons in collaboration with first responders and law enforcement agencies. Develop action plans for communicable disease and other notifiable conditions emergencies. Develop, maintain and coordinate to provide surge capacity to other public health agencies during emergency events or large outbreaks. Develop and maintain plans for the allocation of scarce resources and medical countermeasures in the event of an emergency or outbreak in collaboration with regional health care system.</li> <li>Reedle Exchange – Services/activities related to promoting and/or providing needle exchange.</li> <li>FPHS EPH Data &amp; Planning – Provide timely, state and locally relevant and accurate information statewide and to communities on environmental public health impacts from common environmental or toxic exposures. Identify statewide and local community environmental public health assets and partners, and develop and implement a prioritized prevention plan to protect the public's health by preventing and reducing exposures to h</li></ul>		guidelines.
<ul> <li>FPHS Disease Investigation – Enteric – for example e.coli, Hepatitis A, salmonella, etc.</li> <li>FPHS Disease Investigation – General CD – Vaccine Preventable Diseases, Enteric conditions, Hepatitis A, STDs and any other communicable disease investigations not captured in other codes such as "FPHS Syphilis, Gonorrhea and HIV," "FPHS Other EPH Outbreak Investigations" and "FPHS Zoonotics" and new and emerging disease. Ensure disease surveillance, investigation and control for communicable disease and notifiable conditions in accordance with local, state and federal mandates and guidelines.</li> <li>Develop and implement plans to identify and respond to emerging infectious disease. Coordinate communicable disease efforts with partners. Recognize instances of potential biological terrorism and conduct and coordinate appropriate investigations, laboratory testing, and management of exposed persons in collaboration with first responders and law enforcement agencies. Develop and management of exposed persons in collaboration with first responders and law enforcement agencies. Develop and maintain plans for the allocation of scarce resources and medical countermeasures in the event of an emergency or outbreak in collaboration with regional health care system.</li> <li>Needle Exchange – Services/activities related to promoting and/or providing needle exchange.</li> <li>Environmental Public Health (EPH)</li> <li>FPHS EPH Data &amp; Planning – Provide timely, state and locally relevant and accurate information statewide and to communities on environmental public health issues and health impacts from common environmental or toxic exposures. Identify statewide and local community environmental public health assets and partners, and develop and implement a prioritized prevention plan to protect the public's health by preventing and reducing exposures to health hazards in the environment, seek resources and advocate for high priority policy initiatives.</li> <li>FPHS Food – Develop, implemen</li></ul>	562.26	FPHS Disease Investigation – STD (other) – other than syphilis, gonorrhea and HIV.
FPHS Disease Investigation – General CD – Vaccine Preventable Diseases, Enteric conditions, Hepatitis A, STDs and any other communicable disease investigations not captured in other codes such as "FPHS Syphilis, Gonorrhea and HIV," "FPHS Other EPH Outbreak Investigations" and "FPHS Zonotics" and new and emerging disease. Ensure disease surveillance, investigation and control for communicable disease and notifiable conditions in accordance with local, state and federal mandates and guidelines.  Develop and implement plans to identify and respond to emerging infectious disease. Coordinate communicable disease efforts with partners. Recognize instances of potential biological terrorism and conduct and coordinate appropriate investigations, laboratory testing, and management of exposed persons in collaboration with first responders and law enforcement agencies. Develop action plans for communicable disease and other notifiable conditions emergencies. Develop, maintain and coordinate to provide surge capacity to other public health agencies during emergency events or large outbreaks. Develop and maintain plans for the allocation of scarce resources and medical countermeasures in the event of an emergency or outbreak in collaboration with regional health care system.  Securior Representative related to promoting and/or providing needle exchange.  Environmental Public Health (EPH)  FPHS EPH Data & Planning – Provide timely, state and locally relevant and accurate information statewide and to communities on environmental public health issues and health impacts from common environmental or toxic exposures. Identify statewide and local community environmental public health assets and partners, and develop and implement a prioritized prevention plan to protect the public's health by preventing and reducing exposures to health hazards in the environment, seek resources and advocate for high priority policy initiatives.  FPHS Food – Develop, implement and enforce laws, rules, policies and procedures for ensuring health and	562.27	FPHS Disease Investigation – VPD – for example measles, mumps, pertussis, etc.
and any other communīcable <u>disease investigations</u> not captured in other codes such as "FPHS Syphilis, Gonorrhea and HIV," "FPHS Other EPH Outbreak Investigations" and "FPHS Zoonotics" and new and emerging disease. Ensure disease surveillance, investigation and control for communicable disease and <u>notifiable conditions</u> in accordance with local, state and federal mandates and guidelines.  Develop and implement plans to identify and respond to emerging infectious disease. Coordinate communicable disease efforts with partners. Recognize instances of potential biological terrorism and conduct and coordinate appropriate investigations, laboratory testing, and management of exposed persons in collaboration with first responders and law enforcement agencies. Develop action plans for communicable disease and other notifiable conditions emergencies. Develop, maintain and coordinate to provide surge capacity to other public health agencies during emergency events or large outbreaks. Develop and maintain plans for the allocation of scarce resources and medical countermeasures in the event of an emergency or outbreak in collaboration with regional health care system.  Security September 19 Data & Planning – Provide timely, state and locally relevant and accurate information statewide and to communities on environmental public health (EPH)  FPHS EPH Data & Planning – Provide timely, state and locally relevant and accurate information statewide and to communities on environmental public health impacts from common environmental or toxic exposures. Identify statewide and local community environmental public health assets and partners, and develop and implement a prioritized prevention plan to protect the public's health by preventing and reducing exposures to health hazards in the environment, seek resources and advocate for high priority policy initiatives.  FPHS Food – Develop, implement and enforce laws, rules, policies and procedures for ensuring health and safety of retail food service inspection and shellfish monitori	562.28	FPHS Disease Investigation – Enteric – for example e.coli, Hepatitis A, salmonella, etc.
Gonorrhea and HIV," "FPHS Other EPH Outbreak Investigations" and "FPHS Zoonotics" and new and emerging disease. Ensure disease surveillance, investigation and control for communicable disease and notifiable conditions in accordance with local, state and federal mandates and guidelines.  Develop and implement plans to identify and respond to emerging infectious disease. Coordinate communicable disease efforts with partners. Recognize instances of potential biological terrorism and conduct and coordinate appropriate investigations, laboratory testing, and management of exposed persons in collaboration with first responders and law enforcement agencies. Develop action plans for communicable disease and other notifiable conditions emergencies. Develop, maintain and coordinate to provide surge capacity to other public health agencies during emergency events or large outbreaks. Develop and maintain plans for the allocation of scarce resources and medical countermeasures in the event of an emergency or outbreak in collaboration with regional health care system.  Needle Exchange – Services/activities related to promoting and/or providing needle exchange.  Environmental Public Health (EPH)  FPHS EPH Data & Planning – Provide timely, state and locally relevant and accurate information statewide and to communities on environmental public health impacts from common environmental or toxic exposures. Identify statewide and local community environmental public health assets and partners, and develop and implement a prioritized prevention plan to protect the public's health by preventing and reducing exposures to health hazards in the environment, seek resources and advocate for high priority policy initiatives.  FPHS Food – Develop, implement and enforce laws, rules, policies and procedures for maintaining health and safety of retail food service inspection and shellfish monitoring, that address environmental public health concerns.  FPHS Recreational Water – Develop, implement and enforce laws, rules, policies and procedures	562.29	FPHS Disease Investigation – General CD – Vaccine Preventable Diseases, Enteric conditions, Hepatitis A, STDs
disease. Ensure disease surveillance, investigation and control for communicable disease and notifiable conditions in accordance with local, state and federal mandates and guidelines.  Develop and implement plans to identify and respond to emerging infectious disease. Coordinate communicable disease efforts with partners. Recognize instances of potential biological terrorism and conduct and coordinate appropriate investigations, laboratory testing, and management of exposed persons in collaboration with first responders and law enforcement agencies. Develop action plans for communicable disease and other notifiable conditions emergencies. Develop, maintain and coordinate to provide surge capacity to other public health agencies during emergency events or large outbreaks. Develop and maintain plans for the allocation of scarce resources and medical countermeasures in the event of an emergency or outbreak in collaboration with regional health care system.  Medle Exchange – Services/activities related to promoting and/or providing needle exchange.  Environmental Public Health (EPH)  FPHS EPH Data & Planning – Provide timely, state and locally relevant and accurate information statewide and to communities on environmental public health issues and health impacts from common environmental or toxic exposures. Identify statewide and local community environmental public health assets and partners, and develop and implement a prioritized prevention plan to protect the public's health by preventing and reducing exposures to health hazards in the environment, seek resources and advocate for high priority policy initiatives.  FPHS Food – Develop, implement and enforce laws, rules, policies and procedures for miniming health and safety of retail food service inspection and shellfish monitoring, that address environmental public health concerns.  FPHS Recreational Water – Develop, implement and enforce laws, rules, policies and procedures for ensuring health and safety of recreational water facilities, including through pool		
Develop and implement plans to identify and respond to emerging infectious disease. Coordinate communicable disease efforts with partners. Recognize instances of potential biological terrorism and conduct and coordinate appropriate investigations, laboratory testing, and management of exposed persons in collaboration with first responders and law enforcement agencies. Develop action plans for communicable disease and other notifiable conditions emergencies. Develop, maintain and coordinate to provide surge capacity to other public health agencies during emergency events or large outbreaks. Develop and maintain plans for the allocation of scarce resources and medical countermeasures in the event of an emergency or outbreak in collaboration with regional health care system.  Needle Exchange – Services/activities related to promoting and/or providing needle exchange.  Environmental Public Health (EPH)  FPHS EPH Data & Planning – Provide timely, state and locally relevant and accurate information statewide and to communities on environmental public health issues and health impacts from common environmental or toxic exposures. Identify statewide and local community environmental public health by preventing and reducing exposures to health hazards in the environment, seek resources and advocate for high priority policy initiatives.  FPHS Food – Develop, implement and enforce laws, rules, policies and procedures for maintaining health and safety of retail food service inspection and shellfish monitoring, that address environmental public health concerns.  FPHS Recreational Water – Develop, implement and enforce laws, rules, policies and procedures for ensuring health and safety of recreational water facilities, including through pool and swimming beach health and safety inspection and water quality – Develop, implement and enforce laws, rules, policies and procedures for ensuring the health and safety of drinking water including through source water protections, water system design review, water system inspections, wa		Gonorrhea and HIV," "FPHS Other EPH Outbreak Investigations" and "FPHS Zoonotics" and new and emerging
Develop and implement plans to identify and respond to emerging infectious disease. Coordinate communicable disease efforts with partners. Recognize instances of potential biological terrorism and conduct and coordinate appropriate investigations, laboratory testing, and management of exposed persons in collaboration with first responders and law enforcement agencies. Develop action plans for communicable disease and other notifiable conditions emergencies. Develop, maintain and coordinate to provide surge capacity to other public health agencies during emergency events or large outbreaks. Develop and maintain plans for the allocation of scarce resources and medical countermeasures in the event of an emergency or outbreak in collaboration with regional health care system.    Section   Section		disease. Ensure disease surveillance, investigation and control for communicable disease and notifiable conditions
disease efforts with partners. Recognize instances of potential biological terrorism and conduct and coordinate appropriate investigations, laboratory testing, and management of exposed persons in collaboration with first responders and law enforcement agencies. Develop action plans for communicable disease and other notifiable conditions emergencies. Develop, maintain and coordinate to provide surge capacity to other public health agencies during emergency events or large outbreaks. Develop and maintain plans for the allocation of scarce resources and medical countermeasures in the event of an emergency or outbreak in collaboration with regional health care system.  562.30 Needle Exchange – Services/activities related to promoting and/or providing needle exchange.  Environmental Public Health (EPH)  FPHS EPH Data & Planning – Provide timely, state and locally relevant and accurate information statewide and to communities on environmental public health issues and health impacts from common environmental or toxic exposures. Identify statewide and local community environmental public health assets and partners, and develop and implement a prioritized prevention plan to protect the public's health by preventing and reducing exposures to health hazards in the environment, seek resources and advocate for high priority policy initiatives.  FPHS Food – Develop, implement and enforce laws, rules, policies and procedures for ensuring health and safety of retail food service inspection and shellfish monitoring, that address environmental public health concerns.  FPHS Recreational Water – Develop, implement and enforce laws, rules, policies and procedures for ensuring health and safety of recreational water facilities, including through pool and swimming beach health and safety inspection and water quality sampling, that address environmental public health concerns.  FPHS Drinking Water Quality – Develop, implement and enforce laws, rules, policies and procedures for ensuring the health and safety of drinking water includ		in accordance with local, state and federal mandates and guidelines.
disease efforts with partners. Recognize instances of potential biological terrorism and conduct and coordinate appropriate investigations, laboratory testing, and management of exposed persons in collaboration with first responders and law enforcement agencies. Develop action plans for communicable disease and other notifiable conditions emergencies. Develop, maintain and coordinate to provide surge capacity to other public health agencies during emergency events or large outbreaks. Develop and maintain plans for the allocation of scarce resources and medical countermeasures in the event of an emergency or outbreak in collaboration with regional health care system.  562.30 Needle Exchange – Services/activities related to promoting and/or providing needle exchange.  Environmental Public Health (EPH)  FPHS EPH Data & Planning – Provide timely, state and locally relevant and accurate information statewide and to communities on environmental public health issues and health impacts from common environmental or toxic exposures. Identify statewide and local community environmental public health assets and partners, and develop and implement a prioritized prevention plan to protect the public's health by preventing and reducing exposures to health hazards in the environment, seek resources and advocate for high priority policy initiatives.  FPHS Food – Develop, implement and enforce laws, rules, policies and procedures for ensuring health and safety of retail food service inspection and shellfish monitoring, that address environmental public health concerns.  FPHS Recreational Water – Develop, implement and enforce laws, rules, policies and procedures for ensuring health and safety of recreational water facilities, including through pool and swimming beach health and safety inspection and water quality sampling, that address environmental public health concerns.  FPHS Drinking Water Quality – Develop, implement and enforce laws, rules, policies and procedures for ensuring the health and safety of drinking water includ		
appropriate investigations, laboratory testing, and management of exposed persons in collaboration with first responders and law enforcement agencies. Develop action plans for communicable disease and other notifiable conditions emergencies. Develop, maintain and coordinate to provide surge capacity to other public health agencies during emergency events or large outbreaks. Develop and maintain plans for the allocation of scarce resources and medical countermeasures in the event of an emergency or outbreak in collaboration with regional health care system.  Needle Exchange – Services/activities related to promoting and/or providing needle exchange.  Environmental Public Health (EPH)  FPHS EPH Data & Planning – Provide timely, state and locally relevant and accurate information statewide and to communities on environmental public health impacts from common environmental or toxic exposures. Identify statewide and local community environmental public health assets and partners, and develop and implement a prioritized prevention plan to protect the public's health by preventing and reducing exposures to health hazards in the environment, seek resources and advocate for high priority policy initiatives.  FPHS Food – Develop, implement and enforce laws, rules, policies and procedures for maintaining health and safety of retail food service inspection and shellfish monitoring, that address environmental public health concerns.  FPHS Recreational Water – Develop, implement and enforce laws, rules, policies and procedures for ensuring health and safety of recreational water facilities, including through pool and swimming beach health and safety inspection and water quality sampling, that address environmental public health concerns.  FPHS Drinking Water Quality – Develop, implement and enforce laws, rules, policies and procedures for ensuring the health and safety of drinking water including through source water protections, water system design review, water system inspections, water quality setting and oversight and pl		
responders and law enforcement agencies. Develop action plans for communicable disease and other notifiable conditions emergencies. Develop, maintain and coordinate to provide surge capacity to other public health agencies during emergency events or large outbreaks. Develop and maintain plans for the allocation of scarce resources and medical countermeasures in the event of an emergency or outbreak in collaboration with regional health care system.    Needle Exchange - Services/activities related to promoting and/or providing needle exchange.    Environmental Public Health (EPH)		
conditions emergencies. Develop, maintain and coordinate to provide surge capacity to other public health agencies during emergency events or large outbreaks. Develop and maintain plans for the allocation of scarce resources and medical countermeasures in the event of an emergency or outbreak in collaboration with regional health care system.    Needle Exchange - Services/activities related to promoting and/or providing needle exchange.    Environmental Public Health (EPH)		
agencies during emergency events or large outbreaks. Develop and maintain plans for the allocation of scarce resources and medical countermeasures in the event of an emergency or outbreak in collaboration with regional health care system.  562.30 Needle Exchange – Services/activities related to promoting and/or providing needle exchange.  Environmental Public Health (EPH)  562.40 FPHS EPH Data & Planning – Provide timely, state and locally relevant and accurate information statewide and to communities on environmental public health issues and health impacts from common environmental or toxic exposures. Identify statewide and local community environmental public health assets and partners, and develop and implement a prioritized prevention plan to protect the public's health by preventing and reducing exposures to health hazards in the environment, seek resources and advocate for high priority policy initiatives.  FPHS Food – Develop, implement and enforce laws, rules, policies and procedures for maintaining health and safety of retail food service inspection and shellfish monitoring, that address environmental public health concerns.  FPHS Recreational Water – Develop, implement and enforce laws, rules, policies and procedures for ensuring health and safety of recreational water facilities, including through pool and swimming beach health and safety inspection and water quality sampling, that address environmental public health concerns.  FPHS Drinking Water Quality – Develop, implement and enforce laws, rules, policies and procedures for ensuring the health and safety of drinking water including through source water protections, water system design review, water system inspections, water quality testing and oversight and plan review to ensure water adequacy, that		
resources and medical countermeasures in the event of an emergency or outbreak in collaboration with regional health care system.  562.30 Needle Exchange – Services/activities related to promoting and/or providing needle exchange.  Environmental Public Health (EPH)  562.40 FPHS EPH Data & Planning – Provide timely, state and locally relevant and accurate information statewide and to communities on environmental public health issues and health impacts from common environmental or toxic exposures. Identify statewide and local community environmental public health assets and partners, and develop and implement a prioritized prevention plan to protect the public's health by preventing and reducing exposures to health hazards in the environment, seek resources and advocate for high priority policy initiatives.  FPHS Food – Develop, implement and enforce laws, rules, policies and procedures for maintaining health and safety of retail food service inspection and shellfish monitoring, that address environmental public health concerns.  FPHS Recreational Water – Develop, implement and enforce laws, rules, policies and procedures for ensuring health and safety of recreational water facilities, including through pool and swimming beach health and safety inspection and water quality sampling, that address environmental public health concerns.  FPHS Drinking Water Quality – Develop, implement and enforce laws, rules, policies and procedures for ensuring the health and safety of drinking water including through source water protections, water system design review, water system inspections, water quality testing and oversight and plan review to ensure water adequacy, that		
health care system.    Sec.30   Needle Exchange – Services/activities related to promoting and/or providing needle exchange.   Environmental Public Health (EPH)		
Sec. 30 Needle Exchange – Services/activities related to promoting and/or providing needle exchange.  Environmental Public Health (EPH)  562.40 FPHS EPH Data & Planning – Provide timely, state and locally relevant and accurate information statewide and to communities on environmental public health issues and health impacts from common environmental or toxic exposures. Identify statewide and local community environmental public health assets and partners, and develop and implement a prioritized prevention plan to protect the public's health by preventing and reducing exposures to health hazards in the environment, seek resources and advocate for high priority policy initiatives.  FPHS Food – Develop, implement and enforce laws, rules, policies and procedures for maintaining health and safety of retail food service inspection and shellfish monitoring, that address environmental public health concerns.  FPHS Recreational Water – Develop, implement and enforce laws, rules, policies and procedures for ensuring health and safety of recreational water facilities, including through pool and swimming beach health and safety inspection and water quality sampling, that address environmental public health concerns.  FPHS Drinking Water Quality – Develop, implement and enforce laws, rules, policies and procedures for ensuring the health and safety of drinking water including through source water protections, water system design review, water system inspections, water quality testing and oversight and plan review to ensure water adequacy, that		
FPHS EPH Data & Planning – Provide timely, state and locally relevant and accurate information statewide and to communities on environmental public health issues and health impacts from common environmental or toxic exposures. Identify statewide and local community environmental public health assets and partners, and develop and implement a prioritized prevention plan to protect the public's health by preventing and reducing exposures to health hazards in the environment, seek resources and advocate for high priority policy initiatives.  FPHS Food – Develop, implement and enforce laws, rules, policies and procedures for maintaining health and safety of retail food service inspection and shellfish monitoring, that address environmental public health concerns.  FPHS Recreational Water – Develop, implement and enforce laws, rules, policies and procedures for ensuring health and safety of recreational water facilities, including through pool and swimming beach health and safety inspection and water quality sampling, that address environmental public health concerns.  FPHS Drinking Water Quality – Develop, implement and enforce laws, rules, policies and procedures for ensuring the health and safety of drinking water including through source water protections, water system design review, water system inspections, water quality testing and oversight and plan review to ensure water adequacy, that		
FPHS EPH Data & Planning – Provide timely, state and locally relevant and accurate information statewide and to communities on environmental public health issues and health impacts from common environmental or toxic exposures. Identify statewide and local community environmental public health assets and partners, and develop and implement a prioritized prevention plan to protect the public's health by preventing and reducing exposures to health hazards in the environment, seek resources and advocate for high priority policy initiatives.  FPHS Food – Develop, implement and enforce laws, rules, policies and procedures for maintaining health and safety of retail food service inspection and shellfish monitoring, that address environmental public health concerns.  FPHS Recreational Water – Develop, implement and enforce laws, rules, policies and procedures for ensuring health and safety of recreational water facilities, including through pool and swimming beach health and safety inspection and water quality sampling, that address environmental public health concerns.  FPHS Drinking Water Quality – Develop, implement and enforce laws, rules, policies and procedures for ensuring the health and safety of drinking water including through source water protections, water system design review, water system inspections, water quality testing and oversight and plan review to ensure water adequacy, that	562.30	
communities on environmental public health issues and health impacts from common environmental or toxic exposures. Identify statewide and local community environmental public health assets and partners, and develop and implement a prioritized prevention plan to protect the public's health by preventing and reducing exposures to health hazards in the environment, seek resources and advocate for high priority policy initiatives.  562.41  FPHS Food – Develop, implement and enforce laws, rules, policies and procedures for maintaining health and safety of retail food service inspection and shellfish monitoring, that address environmental public health concerns.  FPHS Recreational Water – Develop, implement and enforce laws, rules, policies and procedures for ensuring health and safety of recreational water facilities, including through pool and swimming beach health and safety inspection and water quality sampling, that address environmental public health concerns.  FPHS Drinking Water Quality – Develop, implement and enforce laws, rules, policies and procedures for ensuring the health and safety of drinking water including through source water protections, water system design review, water system inspections, water quality testing and oversight and plan review to ensure water adequacy, that	500.40	
exposures. Identify statewide and local community environmental public health assets and partners, and develop and implement a prioritized prevention plan to protect the public's health by preventing and reducing exposures to health hazards in the environment, seek resources and advocate for high priority policy initiatives.  562.41 FPHS Food – Develop, implement and enforce laws, rules, policies and procedures for maintaining health and safety of retail food service inspection and shellfish monitoring, that address environmental public health concerns.  FPHS Recreational Water – Develop, implement and enforce laws, rules, policies and procedures for ensuring health and safety of recreational water facilities, including through pool and swimming beach health and safety inspection and water quality sampling, that address environmental public health concerns.  FPHS Drinking Water Quality – Develop, implement and enforce laws, rules, policies and procedures for ensuring the health and safety of drinking water including through source water protections, water system design review, water system inspections, water quality testing and oversight and plan review to ensure water adequacy, that	562.40	
and implement a prioritized prevention plan to protect the public's health by preventing and reducing exposures to health hazards in the environment, seek resources and advocate for high priority policy initiatives.  562.41 FPHS Food – Develop, implement and enforce laws, rules, policies and procedures for maintaining health and safety of retail food service inspection and shellfish monitoring, that address environmental public health concerns.  562.42 FPHS Recreational Water – Develop, implement and enforce laws, rules, policies and procedures for ensuring health and safety of recreational water facilities, including through pool and swimming beach health and safety inspection and water quality sampling, that address environmental public health concerns.  562.43 FPHS Drinking Water Quality – Develop, implement and enforce laws, rules, policies and procedures for ensuring the health and safety of drinking water including through source water protections, water system design review, water system inspections, water quality testing and oversight and plan review to ensure water adequacy, that		
health hazards in the environment, seek resources and advocate for high priority policy initiatives.  FPHS Food – Develop, implement and enforce laws, rules, policies and procedures for maintaining health and safety of retail food service inspection and shellfish monitoring, that address environmental public health concerns.  FPHS Recreational Water – Develop, implement and enforce laws, rules, policies and procedures for ensuring health and safety of recreational water facilities, including through pool and swimming beach health and safety inspection and water quality sampling, that address environmental public health concerns.  FPHS Drinking Water Quality – Develop, implement and enforce laws, rules, policies and procedures for ensuring the health and safety of drinking water including through source water protections, water system design review, water system inspections, water quality testing and oversight and plan review to ensure water adequacy, that		
<ul> <li>FPHS Food – Develop, implement and enforce laws, rules, policies and procedures for maintaining health and safety of retail food service inspection and shellfish monitoring, that address environmental public health concerns.</li> <li>FPHS Recreational Water – Develop, implement and enforce laws, rules, policies and procedures for ensuring health and safety of recreational water facilities, including through pool and swimming beach health and safety inspection and water quality sampling, that address environmental public health concerns.</li> <li>FPHS Drinking Water Quality – Develop, implement and enforce laws, rules, policies and procedures for ensuring the health and safety of drinking water including through source water protections, water system design review, water system inspections, water quality testing and oversight and plan review to ensure water adequacy, that</li> </ul>		
safety of retail food service inspection and shellfish monitoring, that address environmental public health concerns.  FPHS Recreational Water – Develop, implement and enforce laws, rules, policies and procedures for ensuring health and safety of recreational water facilities, including through pool and swimming beach health and safety inspection and water quality sampling, that address environmental public health concerns.  FPHS Drinking Water Quality – Develop, implement and enforce laws, rules, policies and procedures for ensuring the health and safety of drinking water including through source water protections, water system design review, water system inspections, water quality testing and oversight and plan review to ensure water adequacy, that	500.44	
<ul> <li>FPHS Recreational Water – Develop, implement and enforce laws, rules, policies and procedures for ensuring health and safety of recreational water facilities, including through pool and swimming beach health and safety inspection and water quality sampling, that address environmental public health concerns.</li> <li>FPHS Drinking Water Quality – Develop, implement and enforce laws, rules, policies and procedures for ensuring the health and safety of drinking water including through source water protections, water system design review, water system inspections, water quality testing and oversight and plan review to ensure water adequacy, that</li> </ul>	562.41	
health and safety of recreational water facilities, including through pool and swimming beach health and safety inspection and water quality sampling, that address environmental public health concerns.  562.43 FPHS Drinking Water Quality – Develop, implement and enforce laws, rules, policies and procedures for ensuring the health and safety of drinking water including through source water protections, water system design review, water system inspections, water quality testing and oversight and plan review to ensure water adequacy, that	500.40	
inspection and water quality sampling, that address environmental public health concerns.  FPHS Drinking Water Quality – Develop, implement and enforce laws, rules, policies and procedures for ensuring the health and safety of drinking water including through source water protections, water system design review, water system inspections, water quality testing and oversight and plan review to ensure water adequacy, that	562.42	
562.43 <b>FPHS Drinking Water Quality</b> – Develop, implement and enforce laws, rules, policies and procedures for ensuring the health and safety of drinking water including through source water protections, water system design review, water system inspections, water quality testing and oversight and plan review to ensure water adequacy, that		
the health and safety of drinking water including through source water protections, water system design review, water system inspections, water quality testing and oversight and plan review to ensure water adequacy, that	-00 :-	
water system inspections, water quality testing and oversight and plan review to ensure water adequacy, that	562.43	
address environmental public health concerns.		
		address environmental public health concerns.

562.44	FPHS On-site Wastewater – Develop, implement and enforce laws, rules, policies and procedures for ensuring the
	health and safety of wastewater and facilities, including onsite septic design and inspections, wastewater treatment
	and reclaimed water, that address environmental public health concerns.
562.45	a. FPHS Solid and Hazardous Waste – Develop, implement and enforce laws, rules, policies and procedures
	for ensuring the health and safety of solid waste and facilities, including hazardous waste streams (e.g. animal
	waste, solid waste permitting and solid waste inspections), that address environmental public health concerns.
562.46	FPHS Schools – Develop, implement and enforce laws, rules, policies and procedures for ensuring the health and
002	safety of schools, including through education and plan review that address environmental public health concerns.
562.47	FPHS Temporary Worker Housing – Develop, implement and enforce laws, rules, policies and procedures for
302.41	ensuring the health and safety of temporary worker housing, that address environmental public health concerns.
562.48	b. <b>FPHS Transient Accommodations</b> – Develop, implement and enforce laws, rules, policies and procedures
302.40	
	for ensuring the health and safety of transient accommodations, including through camp inspections that
FCO 40	address environmental public health concerns.
562.49	c. <b>FPHS Smoking in Public Places</b> – Develop, implement and enforce laws, rules, policies and procedures for
	ensuring compliance with smoking in public places laws, that address environmental public health concerns.
	d. Leave in but no fee
562.50	e. FPHS Other EPH Outbreak Investigations not captured in other codes (e.g. legionella) – Conduct or
	assist with "other" (not otherwise categorized, i.e. legionella) outbreak investigations that have an
	environmental public health component.
562.51	FPHS Zoonotics (includes vectors) – Develop and implement environmental public health regulations, including
	licensing, investigation, inspections, containment/mitigation, correction and enforcement, per local, state, and
	federal mandates. Develop and implement plans to identify and respond to emerging zoonotic disease (e.g. Zika),
	exposures related to pesticides and other emerging environmental public health issues. Coordinate containment or
	mitigation of environmental public health hazards (e.g. air quality and exposure to toxic substances) with other
	government departments and stakeholders. Conduct outreach and provide guidance on the occurrence, prevention
	and control of zoonotic disease. Maintain expertise and provide consultation. Coordinate and provide surge
	capacity staffing for cross-jurisdictional environmental public health emergency response. Coordinate with
	Communicable Disease staff when investigating and responding to zoonotic illnesses as appropriate.
562.52	f. <b>FPHS Radiation</b> – Conduct timely investigation of complaints related to radioactive sources. Maintain a
	trained and equipped radiation emergency response team(s) for radiological emergencies. Ensure external
	first responders and local health responders have received sufficient training. Educate, train, exercise, and
	evaluate staff at the WA DOH. Coordinate and integrate with local public health. Monitor and study radiation
	levels in the environment air, water, soils, foods and vegetation for possible health effects. Radon monitoring,
	awareness, outreach and education.
562.53	FPHS Land Use Planning – Participate in broad land use planning and sustainable development to encourage
	decisions that promote positive public health outcomes.
562.54	Indoor Air (including asthma prevention) – Planning, implementing and evaluating interventions to improve the
	health of a community by addressing issues related to indoor air quality and health effects from indoor pollutants.
562.55	Outdoor Air – Planning, implementing and evaluating interventions to improve the health of a community by
	addressing issues related to outdoor air quality and health effects from pollutants.
562.56	Hazardous Chemicals and Other Substances and Sites (includes site clean-up e.g. meth lab, encampments,
002.00	etc.) – Services related to chemically contaminated (or potentially contaminated) sites and chemical spills.
	Services/activities related to evaluation of human exposure to hazardous substances and advising communities and
	other agencies about minimizing possible adverse health effects from exposure to those substances. Includes
	testing farm run-off for pesticide levels.
562.57	<b>Lead</b> – Services/activities related to the prevention of lead poisoning through lead abatement licensing, childhood
JUZ.31	lead testing, and planning, implementing and evaluating interventions to improve the health of a community
562.58	Environmental Health Other – Services/activities for promotion or protection of environmental health not otherwise
302.30	categorized.
562.60	MCH (also see Access/Linkages)  FPHS MCH Data & Planning – Provide timely, statewide and locally relevant and accurate information statewide
302.00	
	and to communities on emerging and ongoing maternal, child and family health trends, taking into account the
	importance of childhood adversity and health inequities. Identify local maternal, child and family health community
	assets, develop a prioritized prevention plan using life course <u>expertise</u> and an understanding of health inequities, seek resources and advocate for high priority policy initiatives.
	CODE TOCOLITODE SOU SUVOCATO TOL DIAD DITOLITY DOLLON INITIATIVAS

562.61	Population-based maternal, child, adolescent and family health – Non-clinical, prevention oriented, individual
	and community level services and policy, system, or environmental activities related to the health of pregnant women, infants, children, and adolescents.
562.62	Women, Infant & Children (WIC) – Services/activities for pregnant and breastfeeding women, infants, and children under age five who are at nutrition risk.
562.63	<b>MCH Home Visiting -</b> Non-clinical, prevention oriented, services in the home or office to promote the health of pregnant women, infants, children, and adolescents. (e.g., MSS, NFP)
	Chronic & Injury / Violence Prevention (also see Access/Linkages)
562.70	FPHS Chronic Disease, Injury & Violence Prevention Data & Planning— Provide timely, state and locally relevant and accurate information statewide and to communities on chronic disease (including behavioral health), injury and violence prevention. Identify state and local chronic disease (including behavioral health), injury and violence prevention community assets; develop and implement a prioritized prevention plan and seek resources and advocate for high priority policy initiatives to reduce statewide and community rates of chronic disease, injury and violence.
562.71	Chronic Disease Prevention – Services/activities related to promoting healthy communities, healthy eating and active living; through policy, systems and environmental changes and education, prevention and outreach; to reduce and prevent risk factor for obesity, other nutritional illnesses, heart disease, diabetes, stroke and cancer.
562.72	<b>Tobacco and Vapor Prevention and Education –</b> Services/activities to decrease access and use of tobacco and vapor products.
562.73	Marijuana Prevention – Services/activities to educate youth and adults on potential harm from marijuana use.
562.74	<b>Violence &amp; Injury Prevention</b> – Services/activities to promote personal safety and decrease intentional and unintentional violence.
562.75	<b>Suicide Prevention and Outreach -</b> Services/activities related to suicide prevention such as promoting family and community connectedness, increasing awareness of and facilitating access to mental health services in schools and communities, screening for and limiting access to lethal means, providing postvention support programs after a loss).
562.76	Substance Use Disorder Prevention and Outreach – Services/activities related to the prevention of opioid and other substance use disorders and overdoses. (includes expenditures for Naloxone purchase, dissemination and education)
	Access/Linkage to Care
562.80	FPHS Access/Linkage with Medical, Oral and Behavioral Health Care Services Data & Planning – Provide accurate timely, statewide and locally relevant information statewide and to communities on the medical, oral and behavioral health care system. Participate actively in local, regional and state level collaborative efforts regarding medical, oral and behavioral systems planning to improve health care quality and effectiveness, reduce health care costs and improve population health.
562.81	Children with Special Health Care Needs (CSHCN) – Developing community systems of care for children who have or are at increased risk for a chronic physical, developmental, behavioral, or emotional condition and who also require health and related services of a type or amount beyond that required by children generally. Linking families to community services including family support, care coordination and health information.
562.82	Oral Health – Services/activities relating to oral health/dental care activity for individuals or the community.
562.83	Clinical Services - Immunizations – Administering vaccine for vaccine preventable diseases for individuals of all ages.
562.84	Clinical Services – Communicable Disease – Diagnosis and treatment of persons with communicable diseases not specified and included in other BARS codes.
562.85	Clinical Services – Chronic Disease – Screening, early intervention, and treatment of chronic disease and conditions. (e.g., breast & cervical cancer screening, colorectal cancer screening, tobacco cessation, alcohol, and substance use screening, diabetes and hypertension screening, etc.)
562.86	<b>Clinical Services – Family Planning – Non-Title X</b> – Family planning and reproductive health services. Does not include Title X funding.
562.87	<b>Clinical Services – Family Planning – Title X</b> – Services/activities relating to Title X-funded family planning and reproductive health services. (Includes Title X and 10 percent local funds for match.)
562.88	01: 1-10-: 1
002.00	Clinical Services – Other
002.00	Miscellaneous & Other

562.91	FPHS Laboratory – Centralized – Governmental public health laboratory services for disease investigations and
	response, and reference and confirmatory testing related to communicable diseases and notifiable conditions.
	(Centralized activity – currently provided primarily by DOH with support from Public Health – Seattle-King County)
562.92	FPHS Laboratory – Utilize scientific methods and best practices, when indicated, to collect environmental samples
	and human specimens for laboratory analysis to confirm or rule out disease presence. This includes packaging in
	conformance with DOT and USPS requirements and shipping to a certified laboratories for analysis.
562.93	Lab – Other / Non-FPHS – Cost of maintaining a lab and running tests that are not considered FPHS.
562.94	Pharmacy (for expenditures not already captured in a program code e.g. TB, Opioid Use Disorder, etc.) –
	Services/activities related to the acquisition and dissemination of prescription medication and general
	pharmaceutical items.

Below are links to the current BARS Manuals on the State Auditor Office website.

CASH: <a href="https://www.sao.wa.gov/bars-annual-filing/bars-cash-manual/">https://www.sao.wa.gov/bars-annual-filing/bars-cash-manual/</a>

GAAP: <a href="https://www.sao.wa.gov/bars-annual-filing/bars-gaap-manual/">https://www.sao.wa.gov/bars-annual-filing/bars-gaap-manual/</a>

### CHRONOLOGICAL LIST OF REPORT CHANGES

#### 2020

• Updated Public Health BARS Expenditure Codes and Definitions.

#### 2018

• Replaced table and pie chart on page seven with new table and pie chart listing public health expenditures only, in 10 defined groupings.

#### 2017

- Added column for Foundational Public Health Services (FPHS) funding (336.04.25).
- Added rows for five new FPHS expenditure codes.
  - o 562.11 FPHS Communication
  - o 562.12 FPHS Policy Development and Support
  - o 562.13 FPHS Community Partnership Development
  - o 562.14 FPHS Business Competencies
  - o 562.15 FPHS Technology

#### 2016

• Changed the order of the columns to Local, State, Federal and Other.

#### 2015

- Changed the data reported to *Expenditures* (by expenditure codes and revenue sources) from *Funding*.
- Changed report title and associated references to **Expenditures** from **Funding**.
- Separated "Misc/Fund Balance/Other" totals from Local totals.

#### 2014

- Deleted the "MVET Replacement Funds" funding column.
- Deleted the "5930 County Public Health Assistance" funding column.
- Deleted the "Local Capacity Development Fund" funding column.

#### 2013

- Added the "County Public Health Assistance funding column (336.04.24).
- Deleted "Medicaid Title XIX & Other Federal Fee-for-Service" funding column.
- Moved the non-public health expenditure code rows to the end of the table.
- Added a "Public Health Sub-Total" row to the tables.
- Added the "Other Classified Expenditures" row (Exp. Code 500) row to the tables.
- Added a "Basis of Accounting" column to the "Local Health Jurisdictions and Revenue Sources" table on page 3.

#### 2012

• Added a "Matrix of BARS Revenue Code Placement" appendix to the back of the report.