

# Annual Metrics Snapshot

January 1, 2024, to December 31, 2024

### **Yearly Totals**

**122** Prevention Based Assessments

**145** Response Based Assessments

**228** Onsite Assessments

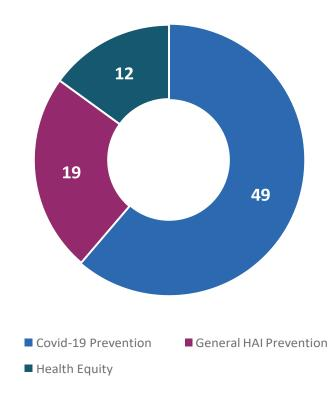
**39** Remote Assessments

**267** Total ICAR Assessments\*

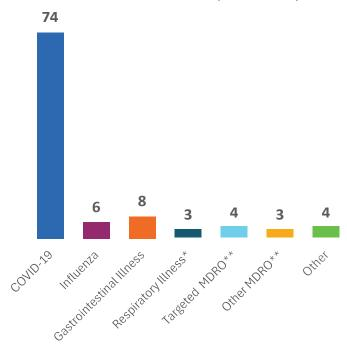
**87** Infection Control Prevention Support Services (IPC) Events

\*ICAR Totals include both Department of Health (DOH) and Local Health Jurisdiction contributions

## **Prevention-Based Assessments (ICARs)**

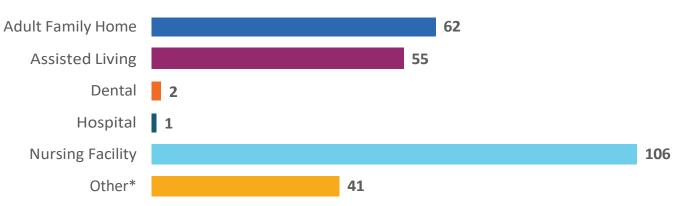


## Response-Based Assessments (ICARs)



- \* Respiratory illness category does not include Covid-19 or influenza
- \*\* MDRO is short for multi-drug resistant organism

#### Assessments by Facility Type (N=267)



<sup>\*</sup>Facilities included in the "other" category are ambulatory clinics, behavioral health facilities, ambulatory surgical centers, residential care settings, etc.

