Alcohol Abuse and Dependence

Summary

Negative health effects of alcohol—such as liver disease, some cancers, and traumaare associated with greater quantities and longer duration of use.² However, even infrequent blood-alcohol levels of .08 or greater increase risk for alcohol-related motor vehicle crash death and other types of injury. In Washington State in 2010, 16% (±1%) of adults reported binge drinking (five or more [for men] or four or more [for women] drinks on at least one occasion in the past month). Based on estimates using the U.S. Centers for Disease Control and **Prevention's Alcohol-Related Disease Impact** (ARDI) system,³ 2,457 alcohol-related deaths occurred in Washington in 2010. In addition. an estimated 560 deaths were avoided by light or moderate drinking.

School-based interventions to develop psychological and social skills have shown long-term effects in reducing alcohol use in adolescents.⁴ Brief interventions, such as advice from a health care provider to reduce or stop drinking, help reduce heavy drinking among adults.^{5,6} Some psychosocial approaches, such as cognitive behavior therapy, and medications, such as naltrexone, are effective in treating alcohol dependence, but they might need to be used in combination with long-term or intermittent care.⁷ Public policies that limit the availability of alcohol (such as increasing the tax rate) and policies aimed at reducing alcohol-impaired driving (such as .08 blood alcohol concentration laws) reduce alcoholrelated traffic fatalities. Recent evidence suggests that privatizing alcohol sales increases alcohol consumption.⁶

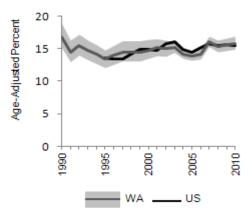
Definition: Alcohol abuse and dependence are patterns of drinking leading to clinically significant impairment or distress. Symptoms of alcohol abuse include failure to fulfill major obligations at work, school or home and recurrent legal problems. Symptoms of dependence include tolerance, withdrawal, drinking more than intended, giving up social, occupational or recreational activities because of drinking, and continued drinking despite knowledge of having a persistent or recurrent problem.¹ Rates of alcohol abuse and dependence in Washington are not available. This report uses the U.S. Centers for Disease Control and Prevention Behavioral Risk Factor Surveillance System definition for binge drinking: five or more drinks for men and four or more for women on one occasion during the past month. (See Technical Notes.)

Heavy drinking during pregnancy can adversely affect the mother and fetus. A safe level of alcohol during pregnancy has not been determined.

Time Trends

Nationally, in 2010, 7% ($\pm < 1\%$) of adults met the criteria for alcohol abuse or dependence.⁹ State trend data are not available for alcohol abuse or dependence but are available for binge drinking. The Washington <u>Behavioral Risk Factor Surveillance</u> <u>System</u> (BRFSS) collected data on the percentage of Washington adults who reported binge drinking— defined as consuming five or more drinks on one occasion in the past month in 1995, 1997, 1999 and 2001–2005 and as five or more drinks on one occasion in the past month for men and four or more for women in 2006–2010. The 2006–2010 measure approximates a .08 blood alcohol level.

Binge Drinking Washington State and US BRFSS, 1990-2010



Binge drinking in Washington did not change significantly between 1990 and 2010 and is similar to the rate in the United States as a whole. In 2010, 16% (±1%) of Washington adults reported binge drinking. The percentage is the same with or without adjustment for age.

2010 and 2020 Goals

National goals in Healthy People 2010 included:

- Decreasing alcohol-related traffic fatalities to 4.8 per 100,000 people (not age-adjusted). The Washington Traffic Safety Commission reported that Washington's rate of alcohol-related traffic fatalities in 2010 was 2.2 deaths per 100,000 people (see <u>Technical</u> <u>Notes</u>) and so Washington has met this goal.
- Decreasing cirrhosis deaths to 3.2 per 100,000 people (age-adjusted). In Washington, cirrhosis deaths have remained stable at about 9–10 per 100,000 since 1995 and so Washington did not meet this goal.
- Reducing the percentage of high school seniors who report drinking five or more drinks in a row in the past two weeks to 11%. In Washington, this measure has remained stable at about 25% (±2%) since 1990, and so Washington did not meet this goal.

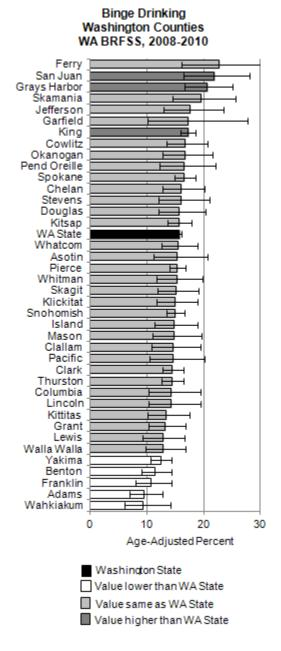
All three of these goals changed in *Healthy People 2020*. National goals in *Healthy People 2020* include:

- Decreasing alcohol-related traffic fatalities to 0.38 deaths per 100 million vehicle miles traveled. The Washington Traffic Safety Commission reported that Washington's rate in 2010 was 0.25 deaths per 100 million vehicle miles traveled (see <u>Technical Notes</u>) and so Washington has met this goal.
- Decreasing cirrhosis deaths to 8.2 per 100,000 people (age-adjusted). However, with relatively stable cirrhosis deaths rates (9–10 per 100,000 since 1995) meeting this goal remains unlikely.
- Reducing the percentage of high school seniors who report drinking five or more drinks in a row in the past two weeks to 22.7%. However, with a relatively stable rate (about 25% ±2% since 1990),

Washington does not appear likely to meet this goal.

Geographic Variation

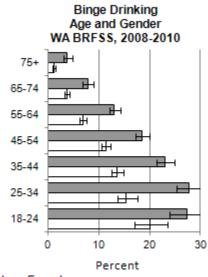
Based on BRFSS data from the 2008–2010 surveys combined, reported binge drinking ranged from 21% (\pm 6%) in Ferry County to 8% (\pm 3%) in Wahkiakum County. Most counties had rates similar to the state rate but San Juan, Grays Harbor and King counties had higher rates; rates for Yakima, Benton, Franklin, Adams and Wahkiakum counties were lower.



Age and Gender

In the 2008–2010 BRFSS, men and younger age groups reported binge drinking more often than women and those in older age groups. These patterns are consistent with national patterns.

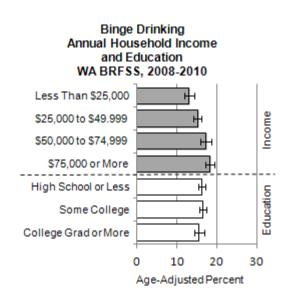
Nationally, men are at higher risk for alcohol abuse than are women, and this is consistent across age, racial and ethnic groups.¹⁰ But women experience health effects at lower levels of consumption than men.



■Male □Female

Economic Factors and Education

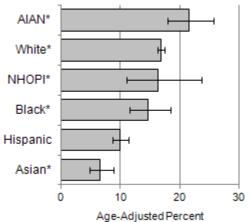
In the 2008–2010 BRFSS, rates of binge drinking were similar for people with different educational backgrounds. The percentage reporting binge drinking increased with income, even after accounting for age, gender, education, race and ethnicity. This is similar to other states and may reflect greater disposable income to spend on alcohol.¹¹ In contrast to binge drinking, national data show rates of alcohol abuse or dependence as highest in people with family incomes less than \$20,000.¹²



Race and Hispanic Origin

In the 2008–2010 BRFSS, Asians were the least likely to report binge drinking, followed by Hispanics. American Indians and Alaska Natives were the most likely to report binge drinking. These patterns persisted after accounting for age, gender, income and education. Nationally, Asians have the lowest prevalence of alcohol use disorders, and American Indians and Alaska Natives have the highest prevalence.¹³

Binge Drinking Race and Hispanic Origin WA BRFSS, 2008-2010



* Non-Hispanic AIAN: American Indian/Alaska Native NHOPI: Native Hawaiian/Other Pacific Islander

Other Measures of Impact and Burden

Alcohol-related deaths. Excessive use of alcohol is the third leading cause of preventable death in the United States. Based on estimates using the U.S. Centers for Disease Control and Prevention's Alcohol-Related Disease Impact (ARDI) software,³ 2,457 alcohol-related deaths occurred in Washington in 2010. An estimated 560 deaths were avoided by light or moderate drinking, mainly by reducing ischemic heart disease.

Beverage sales. Data from beverage sales suggest that alcohol consumption by Washington residents decreased during 1990–1997 and then increased during 1997–2009 so it is near 1990 levels.¹⁴ Consumption rates here are similar to those in the United States as a whole.¹⁴

Youth alcohol use. On the 2010 <u>Healthy Youth</u> <u>Survey</u>, 28% (\pm 2%) of Washington students in grade 10 reported drinking alcohol in the previous month. This is lower than the 32% (\pm 2%) reporting drinking alcohol on the 2008 survey. Nationally, the 2009 Youth Risk Behavior Survey showed 41% (\pm 3%) of 10th graders drinking alcohol in the previous month.¹⁵ The 2009 national survey is in the same academic year as the 2008 Washington survey.

Alcohol use in pregnancy. A safe level of alcohol use during pregnancy has not been determined. According to the 2006-2008 Pregnancy Risk Monitoring System (PRAMS) survey, 55% (±2%) of new mothers in Washington reported drinking alcohol and 19% $(\pm 2\%)$ reported binge drinking, defined as five or more drinks in one sitting, during the three months prior to pregnancy. PRAMS measures drinking prior to pregnancy as many women do not realize they are pregnant for several weeks. The early pregnancy period is a critical time in fetal development. Ten percent (±1%) reported any drinking during the last three months of pregnancy. The finding that most women stopped drinking during pregnancy is consistent with national data.¹⁶ Any alcohol use by pregnant women in Washington before or during pregnancy did not change from 2000 to 2008; however, binge drinking before pregnancy increased over this period.

National data on alcohol use are not available, but data are available for other states participating in PRAMS (including 24 states in 2006 with at least a 70% response rate, 31 states in 2007 with at least a 65% response rate and 29 states in 2008 with at least a 65% response rate). These states represent about half of US births during this time period. From 2006 to 2008, 51% $(\pm <1\%)$ of these PRAMS respondents reported drinking alcohol and 19% $(\pm <1\%)$ reported binge drinking in the three months before pregnancy; 7% $(\pm <1\%)$ reported any drinking during the last three months of pregnancy. Thus, Washington mothers were more likely to drink alcohol before and during pregnancy than mothers in these other states.

Health Effects

Most negative effects of alcohol on health are due to long-term excessive drinking. However, even infrequent blood-alcohol levels of .08 or greater increase risk for alcohol-related motor vehicle crash death and other types of injury. Based on the 2008– 2010 Washington BRFSS, 75% (\pm 2%) of heavy drinkers (defined on BRFSS as drinking an average of two or more drinks a day for men and one or more for women) also reported binge drinking. About onequarter (27% \pm 2%) of binge drinkers also reported heavy drinking. Light to moderate alcohol consumption has some positive effects on cardiovascular health. This section describes effects of alcohol on chronic disease, trauma, communicable disease and fetal development.

Chronic disease. High levels of alcohol consumption increase the risk of liver disease including fatty liver, alcoholic hepatitis and cirrhosis;¹⁷ several types of cancer including cancers of the mouth, upper airways, larynx, breast, digestive tract and liver;² heart disease; and alcoholic pancreatitis. There is more limited evidence for increasing risk of osteoporosis¹⁸ and epilepsy.¹⁹

While heavy drinking increases risk for heart disease and stroke, moderate drinking increases levels of high-density lipoprotein (HDL, or "good") cholesterol and reduces factors associated with blood clotting, thus reducing risk. Moderate drinkers have the lowest risk of cardiovascular disease, followed by abstainers, then heavy drinkers.²⁰ The protective effect of moderate drinking on death from coronary heart disease or stroke appears to be similar by gender and age. However, this protective effect (based on the current definition of moderate drinking of two or fewer drinks per day for men and one or less for women) may not be true for African-Americans due to differences in alcohol absorption.²¹ **Trauma.** Alcohol use has been linked with motor vehicle crashes, falls, drowning, fires and burns, and violence.²² In Washington in 2005–2010, 60% of fatalities in alcohol-related motor vehicle deaths were the drinking drivers themselves, 5% were their passengers, and 23% were drivers or passengers in other vehicles. Eight percent of deaths were pedestrians who had been drinking and were struck by drivers who had not. People who report drinking five or more drinks per occasion are at significantly greater risk of injury than other individuals.²³ Reasons may include personality factors such as risk-taking and impairment of cognition and coordination.

Studies using police reports, court documents and surveys of convicted offenders have found alcohol to be involved in 30% or more of violent crime.²⁴ Factors such as history of abuse and antisocial personality disorder are linked with both drinking and criminal acts. Heavy drinking by the husband prior to and during marriage increases the likelihood of domestic violence.²⁵ People who are dependent on alcohol are also more likely to commit suicide.²⁶ Alcohol is also associated with being a victim of violence. About half of homicide victims test positive for alcohol, and drinking by both perpetrators and victims increases the likelihood of rape.²⁷

Communicable disease. Chronic alcohol abuse suppresses the immune system's ability to combat infectious disease and increases risk for pneumonia, tuberculosis, septicemia (an infection of the circulating blood) and other infections.^{28,29}

People who abuse alcohol are also less likely to protect themselves against sexually transmitted diseases such as human immunodeficiency virus (HIV).³⁰

Effects on fetal development. Alcohol exposure to a fetus during pregnancy can cause facial malformations, decreased growth and damage to the brain, resulting in permanent and lifelong disabilities. Fetal alcohol syndrome (FAS) is the most serious outcome within the spectrum of effects resulting from alcohol exposure during pregnancy. Statewide prevalence data are not available. The prevalence of FAS in the United States is estimated at 0.2–2.0 per 1,000 live births. The prevalence of FAS in combination with other conditions resulting from alcohol exposure during pregnancy is estimated at 9–10 cases per 1,000 live births.

Barriers and Motivations for Change

Alcohol is integrated into many aspects of American life and is used in Washington by most of the adult population: on the 2010 BRFSS, $60\% (\pm 1\%)$ of adults reported drinking alcohol in the past month. Social drinking can be motivated by a desire to comply with social norms or by other reasons such as desire to improve mood or to relieve anxiety or depression.

Mental health. Children and adolescents who later develop problems with alcohol score higher than other youth on measures related to inadequate control over aggression and antisocial behavior, and to a lesser extent, on measures of anxiety and depression.³² In adulthood, about a quarter of individuals with current alcohol abuse or dependence have a personality disorder such as antisocial personality.³³ Alcohol abuse and dependence are also associated with adult depression and anxiety disorders.³⁴

Family factors. Family antisocial behavior, childhood neglect and poor parenting, and early exposure to alcohol and other drug use by parents and peers have been related to the development of alcohol abuse.^{35,36,37,38} Alcohol disorders also have a familial link, and this may involve genetic factors, learning, and other environmental factors such as stress.³⁹

Intervention Strategies

Interventions have focused both on reducing heavy or problem drinking and on its prevention among light or moderate drinkers. Although moderate drinkers are at less risk individually, they are such a large part of the population that they are the majority of individuals who have experienced some alcoholrelated problem.

Public policy. Public policies that limit availability of alcohol (such as increasing the tax rate) have been associated with reductions in alcohol consumption and alcohol-related traffic fatalities.⁴⁰ A recent review suggests that privatizing alcohol sales results in increased consumption.⁸ A variety of public policies attempt to reduce alcohol-impaired driving by increasing perceived risk of detection and punishment, reducing alcohol consumption in highrisk settings or among high-risk groups, or fostering a social norm that reduces the acceptable amount of alcohol before driving.⁴¹ There is strong evidence for the effectiveness of .08 blood alcohol concentration laws, minimum legal drinking age laws and sobriety checkpoints. Age-21 drinking laws and mandating lower blood alcohol concentration limits for young

and inexperienced drivers also appear to be effective in reducing alcohol-related motor vehicle crashes.⁴¹

School-based programs. Some school-based programs have shown long-term effects on reducing alcohol use among young people, although the size of the effects has been modest.^{4, 42} Programs using similar approaches vary in effectiveness and need to be evaluated on a case-by-case basis.⁴² Approaches include resisting social influences, life skills training (building self-esteem, managing anxiety and communicating effectively) and strengthening families.⁴ School-based instructional programs appear to be effective at reducing passenger riding with drinking drivers, but there is insufficient evidence to determine whether they are effective for reducing drinking and driving.⁴²

Brief intervention and motivational

enhancement. Typical brief interventions involve advice from a health care provider to reduce or stop drinking and can involve additional monitoring, a self-help manual or other simple interventions. Brief intervention in primary care and hospitals is effective in reducing drinking for patients who are heavy drinkers but have not been diagnosed with alcohol disorders.^{5,6} Brief interventions with women of childbearing age who are not dependent on alcohol also appear to reduce risk of a fetus being exposed to alcohol by improving use of contraception, reducing drinking or both.^{31,43} A meta-analysis of 10 randomized trials with trauma patients found that brief interventions reduced the likelihood of an alcohol-related injury in the next 6-12 months by almost half.44

Motivational interviewing, which helps clients want to change, can be part of brief intervention and is also used with alcohol abusers. Motivational interviewing for alcohol abuse and brief intervention for college students were identified as cost-effective evidence-based practices in a recent Washington State economic analysis.⁴⁵

Alcohol abuse and dependence treatment. A broad range of psychosocial, medical and self-help approaches are used in treating abuse and dependence. Evidence-based treatment can achieve a 15% reduction in incidence or severity of alcohol and drug disorders.⁴⁶ Both inpatient and outpatient programs are used, and these include individual and group therapies, medication, physiological monitoring, education

and 12-step (i.e., Alcoholics Anonymous) groups. Particular psychosocial treatments, such as cognitive behavior therapy, and some medications, such as naltrexone, show considerable effectiveness for treating alcohol dependence.^{7,47} Relapse rates in the months following treatment are high, however, and a number of alcohol-dependent individuals require either prolonged or intermittent care.⁷

Alcohol use in pregnancy. Research on treatment of alcohol-abusing women in pregnancy is limited. A review of six studies of home visits for pregnant and parenting women with drug or alcohol problems did not find that the visits reduced alcohol or drug use or improved child health.⁴⁸ However, a Washington State study (of which early results were included in the review) found that new mothers who reported binge drinking (defined as five or more drinks per occasion at least once a month) during pregnancy were more likely to report either abstaining from alcohol and drugs or using contraception after participating in a home-visiting program.⁴⁹ As noted earlier, brief interventions appear to be effective in reducing or stopping drinking during pregnancy for many women but this approach is not recommended for women who are dependent on alcohol.³¹

See Related Chapters: Drug Abuse and Overdose, Sexual Health, Mental Health and sections on Maternal and Child Health, Injury and Violence, Chronic Disease and Infectious Disease.

Data Sources (For additional detail, see Appendix B)

Washington State Behavioral Risk Factor Surveillance System (BRFSS) data: 1990–1993,1995, 1997, 1999, 2001–2010. Olympia, Washington: Washington State Department of Health, under federal cooperative agreement numbers: U58/CCU002118 (1990–2003), U58/CCU022819 (2004–2008), and U58/DP001996 (2009–2010).

United States Behavioral Risk Factor Surveillance System: Centers for Disease Control and Prevention (CDC). Behavioral Risk Factor Surveillance System Survey Data. Atlanta, Georgia: U.S. Department of Health and Human Services, Centers for Disease Control and Prevention, 1995, 1997, 1999, 2001–2010.

Healthy Youth Survey: Washington State Department of Health, Office of Superintendent of Public Instruction, Department of Social and Health Services, Department of Commerce, and Liquor Control Board (2002, 2004, 2006, 2008, 2010); Washington State Survey of Adolescent Health Behaviors: Washington State Department of Health, Office of Superintendent of Public Instruction, Department of Social and Health Services, Department of Community Trade and Economic Development (1990, 1992, 1995, 1998, 2000); Washington Youth Risk Behavior Survey: Washington State Department of Health, 1999.

For More Information

National Institute on Alcohol Abuse and Alcoholism at www.niaaa.nih.gov (accessed August 16, 2011); U.S. Centers for Disease Control and Prevention at www.cdc.gov/alcohol/ (accessed August 16, 2011); Substance Abuse and Mental Health Services Administration at www.samhsa.gov (accessed August 16, 2011).

Technical Notes

Cirrhosis deaths include deaths coded as 571 in the ICD-9 and K70, K73–74 in the ICD-10.

Beginning in 2006, the BRFSS measure for binge drinking identifies binge drinking as five or more drinks on one occasion for men and four or more for women because of gender differences in the effects of varying dosages. Also, beginning in 2003 the BRFSS includes a Spanish language version. Neither of these changes was accompanied by a significant change in the rates of binge drinking.

Washington State traffic fatality data were provided by Dick Doane, Research Investigator, Washington Traffic Safety Commission (written communication, August 2010) based on Fatality Analysis Reporting System (FARS) data from the National Highway Traffic Safety Administration. 2010 data are preliminary and are subject to revisions.

Acknowledgments

Unless otherwise noted, authors and reviewers are with the Washington State Department of Health

Author: Lillian Bensley, PhD

Reviewers: Juliet VanEenwyk, PhD

Dennis M. Donovan, PhD University of Washington

Alice Huber, PhD Washington State Department of Social and Health Services

Endnotes

¹ *Diagnostic and Statistical Manual.* 4th ed. Washington, DC: American Psychiatric Association; 1994.

² Corrao G, Bagnardi V, Zambon A, La Vecchia C. A metaanalysis of alcohol consumption and the risk of 15 diseases. *Prev Med.* 2004;38:613-619.

³ Centers for Disease Control and Prevention. Alcohol Related Disease Impact (ARDI) application, 2008.

http://apps.nccd.cdc.gov/DACH_ARDI/Default.aspx. Run date October 6, 2011.

⁴ Foxcroft DR, Tsertsvadze A. Universal school-based prevention programs for alcohol misuse in young people. *Cochrane Database Syst Rev.* 2011(5):CD009113.

⁵ Kaner EFS, Dickinson HO, Beyer F, et al. Effectiveness of brief alcohol interventions in primary care populations. *Cochrane Database Syst Rev.* 2007, Issue 2.

⁶ McQueen J, Howe TE, Allan L, Mains D, Hardy V. Brief interventions for heavy alcohol users admitted to general hospital wards. *Cochrane Database Syst Rev* 2011, Issue 8.

⁷ Anton RF, O'Malley SS, Ciraulo DA, et al. Combined pharmacotherapies and behavioral interventions for alcohol dependence; the COMBINE study: a randomized controlled trial. *JAMA*. 2003;295:2003-2017.

⁸ Guide to Community Preventive Services. *Preventing excessive alcohol consumption: privatization of retail alcohol sales* (abbreviated). http://www.thecommunityguide.org/alcohol/privatization.html. Accessed September 22, 2011.

⁹ Substance Abuse and Mental Health Services Administration. *Results from the 2010 National Survey on Drug Use and Health: Summary of National Findings.* NSDUH Series H-41, HHS Publication No. (SMA) 11-4658. Rockville, MD: Substance Abuse and Mental Health Services Administration, 2011.

¹⁰ Grant BF, Dawson DA, Stinson FS, Chou SP, Dufour MC, Pickering RP. The 12-month prevalence and trends in DSM-IV alcohol abuse and dependence: United States, 1991-1992 and 2001-2002. *Alcohol Res Health.* 2006;29(2):79-91.

¹¹ Kanny D, Liu Y, Brewer RD. Binge drinking – United States, 2009. *MMWR Morb Mortal Wkly Rep.* 2011:60(1)101-104.

¹² The NSDUH Report: Gender Differences in Alcohol Use and Alcohol Dependence or Abuse: 2004 and 2005. Rockville, MD: Substance Abuse and Mental Health Services Administration, Office of Applied Studies; 2006.

¹³ Substance Abuse and Mental Health Services Administration. 2009 National Survey on Drug Use and Health: Detailed tables on dependence, abuse and treatment.

http://oas.samhsa.gov/NSDUH/2k9NSDUH/tabs/Sect5peTabs1to56.ht m#Tab5.8B. Accessed September 27, 2011.

¹⁴ LaVallee RA, Yi H-y. Apparent Per Capita Alcohol Consumption: National, State, and Regional Trends, 1977–2009.

http://pubs.niaaa.nih.gov/publications/Surveillance92/CONS09.htm. Accessed September 22, 2011.

¹⁵ Eaton DK, Kann L, Kinchen S, et al. Youth Risk Behavior Surveillance – United States, 2009. *MMWR Morb Mortal Wkly Rep.* 2010;59(SS-5).

¹⁶ Muhari PK, Gfroerer JC. Substance use among women: Associations with pregnancy, parenting, and race/ethnicity. *Matern Child Health J.* 2009;13:376-385.

¹⁷ Mann RE, Smart RG, Govoni R. The epidemiology of alcoholic liver disease. *Alcohol Res Health.* 2003;27:209-219.

¹⁸ Berg KM, Kunins HV, Jackson JL, et al. Association between alcohol consumption and both osteoporotic fracture and bone density. *Am J Med.* 2008;121(5)406-418.

¹⁹ Samokhvalov AV, Irving H, Mohapatra S, Rehm J. Alcohol consumption, unprovoked seizures, and epilepsy: a systematic review and meta-analysis. *Epilepsia*. 2010;51(7):1177-1184.

²⁰ Goldberg IJ, Mosca L, Piano MR, Fisher EA. AHA Science Advisory: Wine and your heart: a science advisory for healthcare professionals from the Nutrition Committee, Council on Epidemiology and Prevention, and Council on Cardiovascular Nursing of the American Heart Association. *Circulation*. 2001;103:472-475.

²¹ Mukamal KJ, Chen CM, Rao SR, Breslow RA. Alcohol consumption and cardiovascular mortality among US adults, 1987 to 2002. *J Am Coll Cardiol*. 2010;55(13):1328-1335.

²² Dinh-Zarr T, Goss C, Heitman E, Roberts I, DiGuiseppi C. Interventions for preventing injuries in problem drinkers. *Cochrane Database Syst Rev.* 2004;(3):CD001857.

²³ Cherpitel CJ, Bond J, Ye Y. Alcohol and injury: a risk function analysis from the Emergency Room Collaborative Alcohol Analysis Project (ERCAAP). *Eur Addict Res.* 2006;12:42-52.

²⁴ Gmel G, Rehm J. Harmful alcohol use. *Alcohol Res Health.* 2003;27:52-62.

²⁵ Quigley BM, Leonard KE. Alcohol use and violence among young adults. *Alcohol Res Health.* 2004/2005;28:191-194.

²⁶ Sher L. Alcoholism and suicidal behavior: a clinical overview. *Acta Psychiatr Scand.* 2006;113:13-22.

²⁷ Markos AR. Alcohol and sexual behavior. Int J STD AIDS. 2005;16:123-127.

²⁸ Friedman H, Pross S, Klein TW. Addictive drugs and their relationship with infectious diseases. *FEMS Immunol Med Microbiol.* 2006;47:330-342.

²⁹ Happel KI, Nelson S. Alcohol, immunosuppression, and the lung. *Proc Am Thorac Soc.* 2005;2:428-432.

³⁰ Cook RL, Clark DB. Is there an association between alcohol consumption and sexually transmitted diseases? A systematic review. *Sex Transm Dis.* 2005;32:156-164.

³¹ Barry KL, Caetano R, Chang G, et al. *Reducing alcoholexposed pregnancies: A report of the National Task Force on Fetal Alcohol Syndrome and Fetal Alcohol Effect.* Atlanta, GA: Centers for Disease Control and Prevention; 2009.

³² Psychosocial processes and mechanisms of risk and protection. *Alcohol Res Health*. 2004/2005;28:143-154.

³³ Grant BF, Stinson FS, Dawson DA, Chou SP, Ruan WJ, Pickering RP. Co-occurrence of 12-month alcohol and drug use disorders and personality disorders in the United States: results from the National Epidemiologic Survey on Alcohol and Related Conditions. *Arch Gen Psychiatry*. 2004;61:361-368.

³⁴ Grant BF, Stinson FS, Dawson DA, et al. Prevalence and cooccurrence of substance use disorders and independent mood and anxiety disorders: results from the Epidemiologic Survey on Alcohol and Related Conditions. *Arch Gen Psychiatry*. 2004;61: 807-816.

³⁵ Widom CS, Hiller-Sturmhofel S. Alcohol abuse as a risk factor for and consequence of child abuse. *Alcohol Health Res World*. 2001;25:53-57.

³⁶ Dube SR, Anda RF, Felitti VJ, Edwards VJ, Croft JB. Adverse childhood experiences and personal alcohol abuse as an adult. *Addict Behav.* 2002;27:713-725.

³⁷ Dube SR, Miller JW, Brown DW, et al. Adverse childhood experiences and the association with ever using alcohol and initiating alcohol use during adolescence. *J Adolesc Health.* 2006;38:444e1-444.e10.

³⁸ Bensley LS, Van Eenwyk J, Simmons KW. Self-reported childhood sexual and physical abuse and adult HIV-risk behaviors and heavy drinking. *Am J Prev Med.* 2000;18:151-158.

³⁹ Zucker RA, Donovan JE, Masten AS, Mattson ME, Moss HB. Early developmental processes and the continuity of risk for underage drinking and problem drinking. *Pediatrics*. 2008;121:S252-S272.

⁴⁰ Chaloupka FJ, Grossman M, Saffer H. The effects of price on alcohol consumption and alcohol-related problems. *Alcohol Res Health.* 2002;26:22-34.

⁴¹ Shults RA, Elder RW, Sleet DA, et al. Reviews of evidence regarding interventions to reduce alcohol-impaired driving. *Am J Prev Med.* 2001; 21:66-88.

⁴² Foxcroft DR, Ireland D, Lister-Sharp DJ, Lowe G, Breen R. Primary prevention for alcohol misuse in young people. *Cochrane Database Syst Rev.* 2002; Issue 3.

⁴³ Floyd RL, Sobell M, Velasquez MM et al. Preventing alcoholexposed pregnancies: A randomized controlled trial. *Am J Prev Med.* 2007;32:1-10.

⁴⁴ Havard A, Shakeshaft A, Sanson-Fisher R. Systematic review and meta-analysis of strategies targeting alcohol problems in emergency departments: interventions reduce alcohol-related injuries. *Addiction*. 2008;193:368-376.

⁴⁵ Aos S, Lee S, Drake E, et al. *Return on investment: Evidence-based options to improve state outcomes.* Olympia, WA: Washington State Institute for Public Policy; 2011.

⁴⁶ Aos S, Mayfield J, Miller M, Yen W. *Evidence-based treatment of alcohol, drug and mental health disorders: Potential benefits, costs, and fiscal impacts for Washington State.* Olympia, WA: Washington State Institute for Public Policy; 2006.

⁴⁷ Srisurapanont M, Jarusuraisin N. Opioid antagonists for alcohol dependence. *Cochrane Database Syst Rev.* 2005, Issue 1.

⁴⁸ Doggett C, Burrett SL, Osborn DA. Home visits during pregnancy and after birth for women with an alcohol or drug problem (Review). Hoboken, NJ: Wiley & Sons; 2009.

⁴⁹ Grant TM, Ernst CC, Streissguth A, Stark K. Preventing alcohol and drug exposed births in Washington State: Intervention findings from three Parent-Child Assistance Program sites. *Am J Drug Alcohol Abuse*. 2005;31:471-490.