

SUICIDE IN WA



Xinyao deGrauw MD, PhD, MPH

Epidemiologist Injury & Violence Prevention Surveillance & Evaluation April 2021



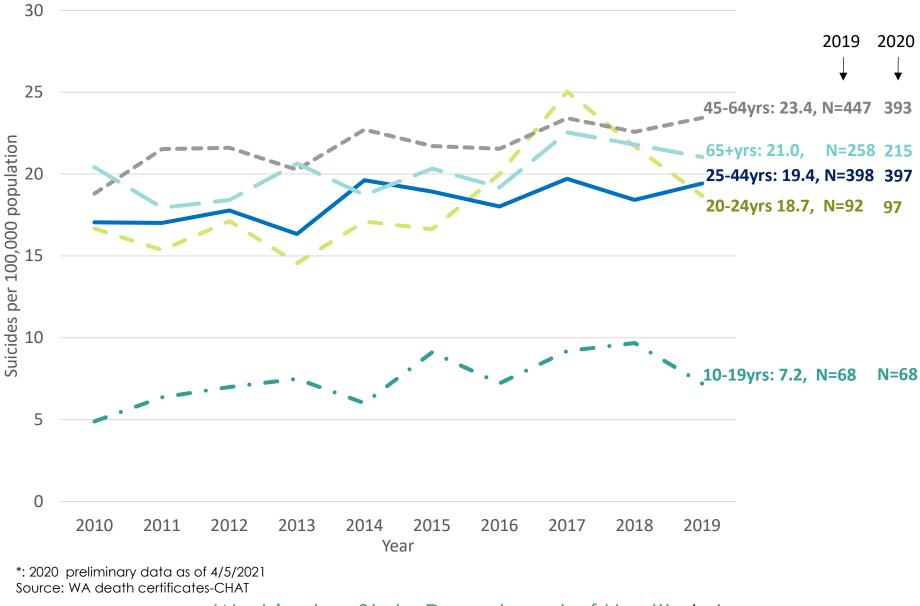
Suicide rate (count) in WA and US, 2010-2019



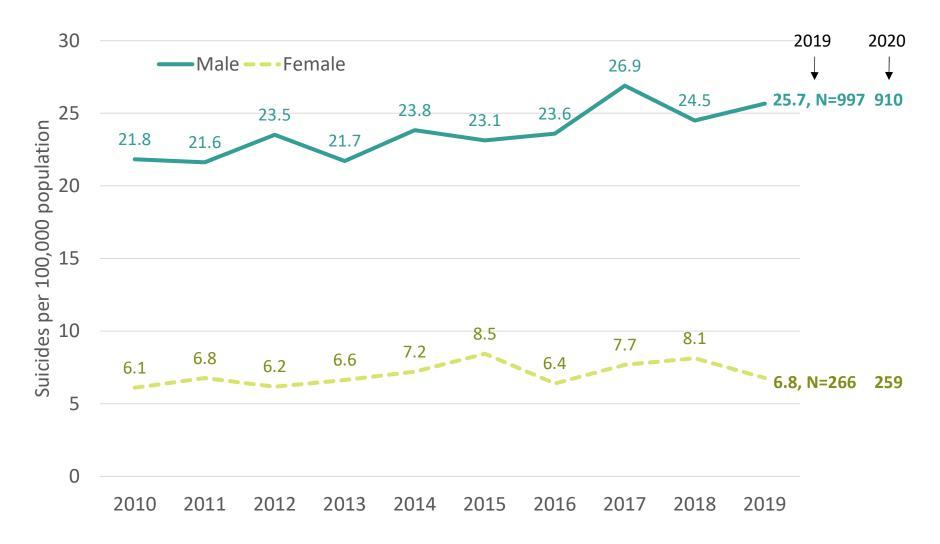


Suicide rate (count) in WA by race/ethnicity, 2010-2019

Suicide rate (count) in WA by age group, 2010-2019

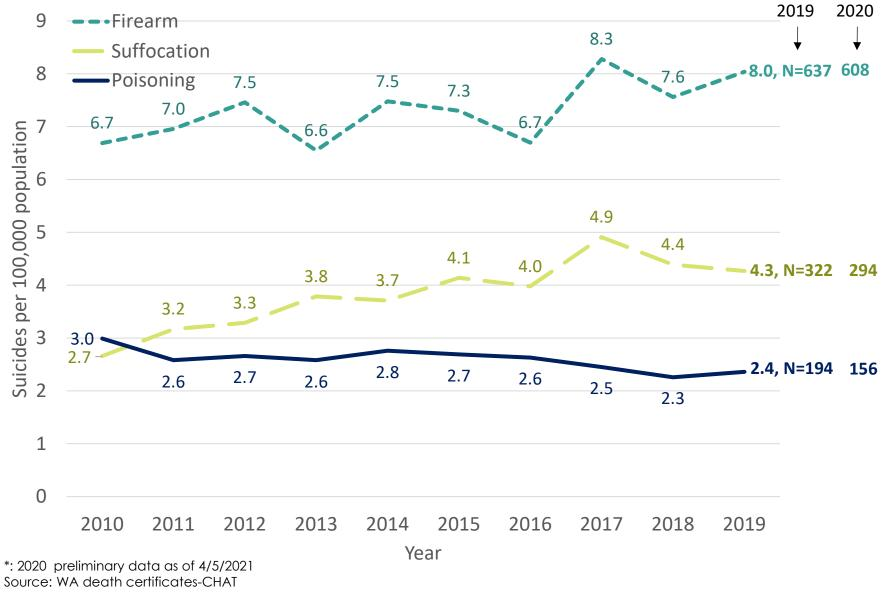


Suicide rate (count) in WA by sex, 2010-2019

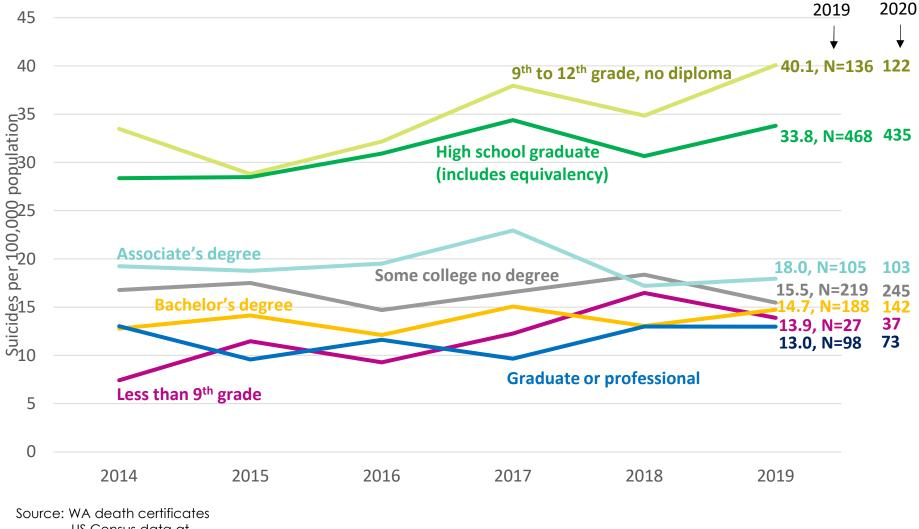


*: 2020 preliminary data as of 4/5/2021 Source: WA death certificates-CHAT

Suicide rate (count) in WA by means, 2010-2019



Suicide rate (count) by education among people 18 years and older in WA, 2014-2019



US Census data at

https://data.census.gov/cedsci/table?q=United%20States&t=Education%3AEducational%20Attainment&g=0400000US53&y=2018&d=A CS%201-Year%20Estimates%20Detailed%20Tables&tid=ACSDT1Y2018.B15001&hidePreview=false

Suicide rate by education by age group among people 18 years and older in WA, 2017-2019 8th grade or less No diploma 9th - 12th grade High school graduate or GED completed Some college credit but no degree Associate degree Bachelors degree 40 Graduate or professional degree 36.9 36.5 36.4 35.4 34.8 33.7 35 32.0 31.3 30.5 Suicides per 100,000 population 30 27.0 25 22.3 21.5 19.1 18.6 18.0 19.5 17.1 18.2 20 18.7 17.916.1 14.9 15.3 15 12.6 11.3 11.4 10 7.5 7.4 7.2 4.9 5 N< N< N< N< 17 17 17 17

N<17: the rate is suppressed when the count is less than 17.

25-34

Source: WA death certificates

0

US Census data at

18-24

https://data.census.gov/cedsci/table?q=United%20States&t=Education%3AEducational%20Attainment&g=0400000US53&y=2018&d=A CS%201-Year%20Estimates%20Detailed%20Tables&tid=ACSDT1Y2018.B15001&hidePreview=false Washington State Department of Health | 8

35-44

45-64

65+

Take home messages-suicide

- 2010-2019
 - WA suicide rate has been <u>higher</u> than the national rate for more than 10 years.
- 2014-2019
 - **Education:** Among people 18 years and older, the suicide rate was highest in those with <u>9th to 12th grade (no diploma) and high school graduates (including equivalency).</u>
- **2020*** compared to 2019
 - **Overall:** There was no increase in suicides.
 - **Race/ethnicity:** There was an increase among Hispanics.
 - Age group: The largest <u>decrease was in people 65 years and older and 45-64 years of age.</u>
 - **Sex:** There was no increase.
 - Most common means: There was a decrease in all three of the common means.
 - Education: There was an increase among people with some college no degree and people with less then 9th grade.

*2020 death data are preliminary, as of 4/5/2021. 2020 suicide numbers are expected to change before the data are finalized.

Factsheets

2015-2018 fact sheets available for:

- All Suicide
- Adult Male Suicide
- Older Adult Suicide
- Young Adult Suicide
- Youth Suicide
- Veteran Suicide

Download at:

https://www.doh.wa.gov/YouandYour Family/InjuryandViolencePrevention/ SuicidePrevention





Washington State Department of Health is committed to providing customers with forms and publications in appropriate alternate formats. Requests can be made by calling 800-525-0127 or by email at civil.rights@doh.wa.gov. TTY users dial 711.