

# Acceptable Versions of the Certificate of Immunization Status

A Quick Reference Guide for Staff Reviewing Records

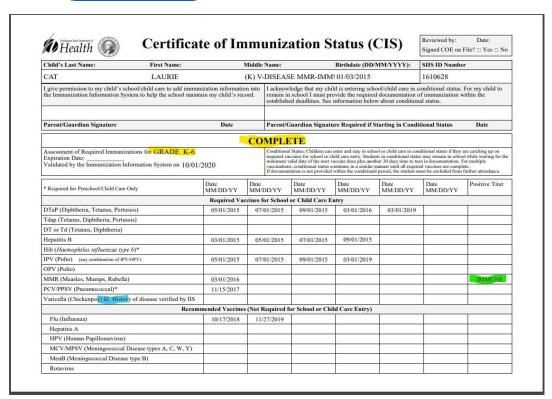
## Acceptable Versions of a Medically Verified Certificate of Immunization Status (CIS)

## A CIS printed from the WA Immunization Information System (IIS)

The IIS only accepts medically verified vaccination dates into the system. Therefore, any CIS printed directly from the IIS is medically verified. No additional parent or health care provider signature is needed to verify the accuracy of the information.

There are two versions of a CIS that prints from the IIS. Both are acceptable and neither require a parent or health care provider signature verifying the information is accurate.

### Validated CIS (Printing Instructions)



The validated CIS only prints valid vaccination dates from the IIS. It does not print invalid doses because they are not used to determine series completion. Doses may be invalid if given outside of the national recommended schedule, were expired or weren't stored correctly.

The validated CIS lists the child's immunization status as Complete, Not Complete or Conditional. A school age (preschool-12<sup>th</sup> grade) child's immunization status is assessed by their grade level. Children in child care have their immunization status assessed by their age. For example, the certificate shown above is validated for Grades K-6, as highlighted in vellow. For an explanation about the terms, see the Frequently Asked Questions about the Certificate of Immunization Status.

The validated CIS can show laboratory evidence of immunity entered into the IIS by a health care provider, as highlighted in green. If a positive titer date prints on the CIS, no other provider verification is needed. For example, the certificate above says COMPLETE even though there is only one dose of MMR vaccine.

The validated CIS can show history of chickenpox disease from the IIS, as highlighted in blue. If disease history shows on the CIS, no other provider verification is needed. For example, the certificate above says COMPLETE even though there are no doses of varicella vaccine.

For more information about the validated CIS and the second page Action Report, see: <u>Validated</u> <u>CIS Quick Reference Guide (PDF)</u>

### A CIS printed from MyIR

MyIR allows a parent to access their family's immunization records securely online for vaccinations recorded in the IIS. Parents can register to use MyIR to view their own or their children's immunization records and print a CIS. Like the validated CIS, the MyIR CIS prints the immunization dates from the IIS. There are two versions: the Validated CIS from MyIRMobile.com and the older version that was in MyIR.net.

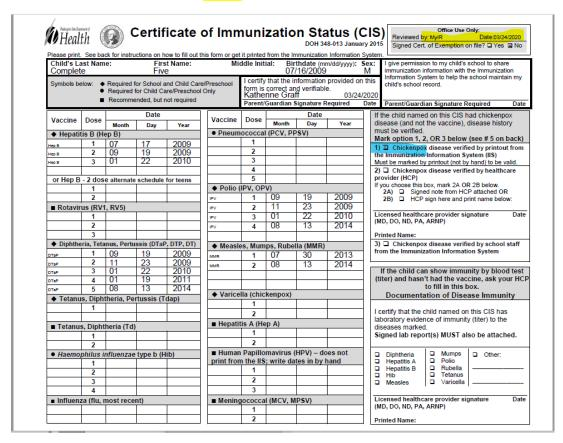
#### MyIRMobile.com

The MyIR Mobile CIS is very similar to the validated CIS from the WAIIS. It also lists the child's immunization status as Complete, Conditional or Not Complete, based on the grade of a child in school or their age in child care, as highlighted in yellow. Unlike the validated CIS from the IIS it does not include immunity by antibody titer. Depending on how it was entered in the WAIIS it may not reflect history of chickenpox disease, as highlighted in blue.

<b>W</b> Health <b>(3</b> )	Certificat	te of In	ımuniz	ation S	tatus (C	CIS)	Reviewed by: Signed COE on	Date: File? □ Yes □ N	
Child's Last Name: First Name:		Middle Name:		Birthdate (MM/D)		/DD/YYYY):	SIIS ID Number		
GRAFF	A CIRCE	CAT	Kath	erine	02/01/2010		N/A printed from MyIR		
I give permission to my child's sel Immunization Information System			in school	I must provide the		tation of immunia	ditional status. For zation within the es		
Parent/Guardian Signature		Date	Parent/0	Guardian Signat	ure Required if S	tarting in Cond	itional Status	Date	
		С	OMPLET	E	-				
Assessment of Required Immuni Expiration Date: Validated by MyIR from the Imn	nunization Information System		required v. minimum vaccinatio If docume	accines for school or c valid date of the next v ns, conditional status on tation is not provided	hild care entry. Studen vaccine dose plus anot continues in a similar n within the conditional	ts in conditional statt her 30 days time to to nanner until all requi- period, the student r	nditional status if they as may remain in school irn in documentation. Fred vaccines are completed to the complete the co	ol while waiting for the for multiple etc. further attendance.	
Required for Preschool/Child Care	Only	MM/DD/YY	MM/DD/YY	MM/DD/YY	MM/DD/YY	MM/DD/YY	MM/DD/YY	MM/DD/YY	
DTaP (Diphtheria, Tetanus, Perti	and a	04/01/10	06/01/10	or Child Care E 08/01/10	08/01/11	02/01/14	1	_	
Idap (Diphtheria, Tetanus, Pertu Idap (Tetanus, Diphtheria, Pertu		02/01/21	06/01/10	06/01/10	06/01/11	02/01/14		+	
DT or Td (Tetanus, Diphtheria)	SSIS)	02/01/21	-				_	+	
Hepatitis B		02/01/10	04/01/10	08/01/10					
Hib (Haemophilus influenzae tvp	ne b)*	02,01710	04/01/10	00/01/10					
IPV (Polio)		04/01/10	06/01/10	08/01/10	02/01/14			+	
OPV (Polio)		0.1101110	00.01710	00.01.10	02.011.11			+	
MMR (Measles, Mumps, Rubell	a)	02/01/19	02/01/23						
PCV/PPSV (Pneumococcal)*									
Varicella (Chickenpox)   History	ory of disease verified by IIS	02/01/11	02/01/14						
	Recomi	mended Vaccine	s (Not Required	for School or Ch	ild Care Entry)		'		
COVID-19		11/30/21	12/21/21	06/22/22	09/18/22				
Flu (Influenza)		10/01/22							
Hepatitis A	·	02/01/16							
HPV (Human Papillomavirus)									
A CONTRACTOR OF CO.	Disease types A, C, W, Y)	1			1		1		
MCV/MPSV (Meningococcal	** * * * * *								

### A CIS printed from MyIR.net

This is the older version of the MyIR.net CIS. Copies of this CIS turned in before 2024 are still acceptable and considered medically verified because the vaccination dates came from the IIS. A CIS from MyIR will print 'reviewed by MyIR' and the date the CIS was generated in the Office Use Only box, as seen highlighted in yellow.

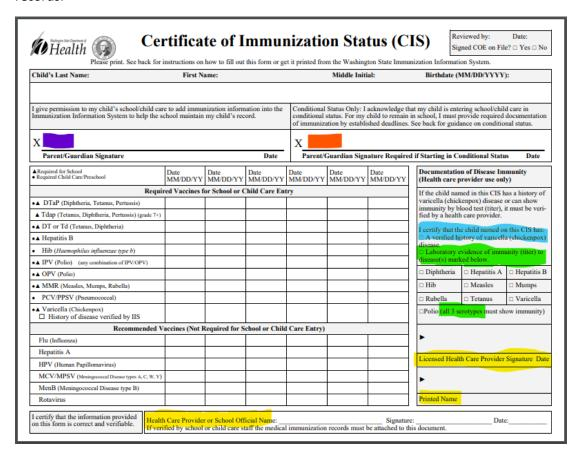


The MyIR CIS prints all vaccination dates from the IIS, including valid and invalid dates. The dates on the MyIR CIS should be reviewed to make sure they meet the minimum ages and intervals for the vaccine series as described in the <a href="Immunization Requirements">Immunization Requirements</a> section of the School and Child Care Immunization page <a href="www.doh.wa.gov/SCCI">www.doh.wa.gov/SCCI</a>.

The MyIR CIS checks box 1 if a history of chickenpox disease was entered into the IIS, as highlighted in blue. If chickenpox disease history prints on the CIS, then no other health care provider verification is needed. The MyIR CIS has a section where a health care provider can document a child's history of chicken pox disease or evidence of immunity by hand.

## Hardcopy Certificate of Immunization Status (CIS) completed by hand

Parents may fill out a hardcopy CIS with their child's vaccination dates. Children coming from out of state are most likely to have this version, since the IIS may not have any or all of their records.



Because this hardcopy CIS does not use records from the IIS, it must be medically validated. This is done by a signature certifying that the information is accurate at the bottom of the page highlighted in <a href="yellow">yellow</a>. The signature can be from:

A health care provider who is a person licensed, certified or registered in a profession listed in RCW 18.130.040(2), if administering vaccinations is within the profession's scope of practice. If the form is signed by a health care provider, no medical immunization records need to be attached to the CIS.

#### OR

A school nurse, administrator, child care health consultant or their designee. Before
signing, they must determine the information on the CIS is accurate after comparing it
with the attached medical vaccination records. Please note that CIS forms not signed by
a health care provider must have medical vaccination records attached before they can
be turned in to the school or child care facility.

The hardcopy CIS also has a section where a health care provider can document history of chickenpox disease, highlighted in blue, and evidence of immunity, highlighted in green. This

section must be signed by a health care provider to be considered as verification of the disease or of immunity. This signature is highlighted in yellow.

## **Parent Signatures on the CIS**

CIS forms do not require a parent signature to verify the form's accuracy. Instead, this is done by a health care provider, school staff, or child care staff.

There are two places where a parent or guardian can sign the CIS.

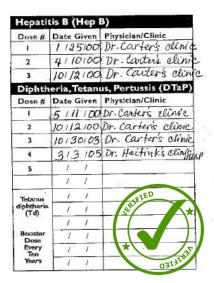
A parent or guardian signature is required if a child is starting school or child care in conditional immunization status, highlighted in orange. The parent or guardian must acknowledge the conditional status rules with their signature if their child will be attending school or child care in conditional status. More information about conditional status can be found on the back of the hardcopy CIS and in the <a href="Conditional Status Attendance">Conditional Status Attendance</a> section of the of the School and Child Care Immunization page <a href="www.doh.wa.gov/SCCI">www.doh.wa.gov/SCCI</a>.

The other signature, highlighted in purple, allows school or child care staff to add missing immunization information into the Immunization Information System (IIS) <u>School Module</u>. To do so, staff must have access to the school module. Adding this information into the IIS makes it easier to track immunizations for the school or child care and provides the child with a complete immunization record they can access for their lifetime. This signature block is also on the validated CIS and MyIR CIS. A parent is not required to sign this section.

#### Medical Vaccination Records for verifying a Hardcopy CIS

This section provides examples of some medical immunization records which may be attached to a hardcopy CIS for medical verification. To be acceptable, the record must come from a medical source or include the signature of a health care provider.

Parents or guardians may provide an official lifetime immunization record with a unique healthcare provider stamp. This may also include another form of written healthcare provider documentation, such as a provider signature or initials.




Dose #		Date Given		Physician/Clinic			
- 1		5/11	100	Dr.Co	arterie cli	mic	
2		10/12	1/00	Dr. C	arter's cu	MC	
3 40/30 4 /		0103	Dr. Carters climic				
		1 1					
Polio				.50	785		
Dose#	(P)	OPV			Physician/C		
1	1		411	0100	Dr. carte	ide Col	
2	V		1011	2100	Dr. Carter	S Cl	
3	1	-	10/3	0103	Dr. Carter's c	SC	
4	~	A Sellin	313	105	Dr. Heitini	45€	
	-		1	1		,,	
	-		1	- 1	100	-	
Pnet		ococ.	al Co	niuga	te (PCV)		
				Physician/Clinic			
1 8.6		8.62	101	Dr. C	arter's cli	nic	
2 /		1		838			
3		-1	1		15122		
4		1	1.	36			

1			Physician/Clin		
	8/2	101	Dr. Carter's c		
2	3/3	105	MARK A-Hodin		
- 17	1	1			
-0.18798	1	1			
	1	1	2000.12		
	1	1			
a (Vai	r)				
Date (	Given	Physi	clan/Clinic		
812101 Dr. Carter's Clini					
1	1				
tis A	Hep.	A)			
Dose # Date		Physi	cian/Clinic		
1	1				
1	1-	V.	1000		
	a (Var Date ( 8 L 2 /	a (Var) Date Given  St. 2.101  its A (Hep	a (Var) Date Given Physics A (Hep A) Date Given Physics A (Hep A)		

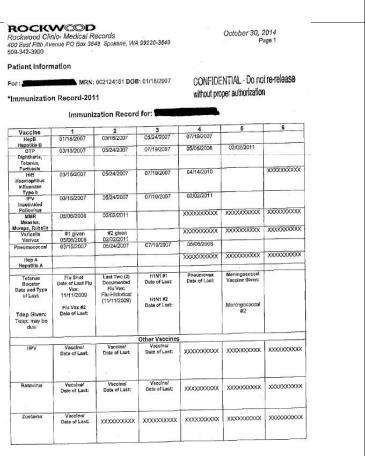


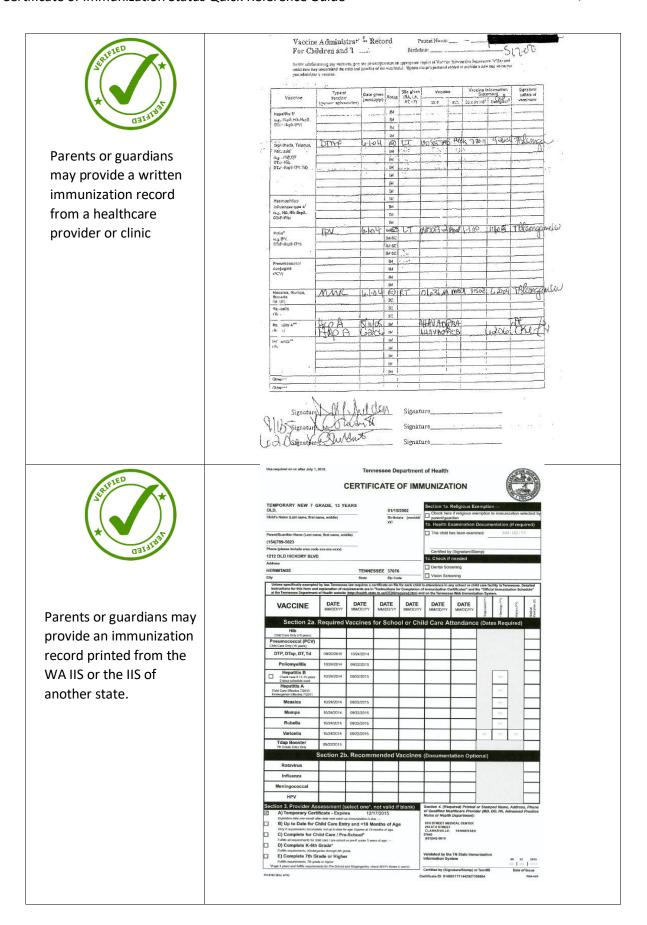
Parents or guardians may provide an official lifetime immunization record from another country with a unique healthcare provider stamp or provider signature. Official immigration immunization records are also acceptable.





Parents or guardians may provide an immunization record printed from a healthcare provider, clinic or hospital's Electronic Health Record.



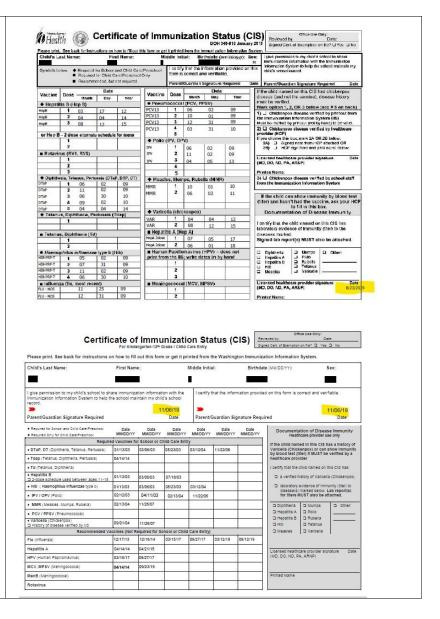




Parents or guardians may provide an immunization record printed from a clinic that is formatted to look like a CIS.

This document cannot replace the CIS but it is a medical immunization record that can be attached to a hardcopy CIS.

If you receive one of these documents please let us know at the email oischools@doh.wa.gov so we can communicate with the provider.



For more information including a brief video about the CIS and FAQs can be found in the <u>Certificate of Immunization Status (CIS)</u> section of the School and Child Care Immunization page <u>www.doh.wa.gov/SCCI</u>.

Questions about the CIS can be sent to <a href="OICPSchools@doh.wa.gov">OICPSchools@doh.wa.gov</a>.